

### **TABLE OF CONTENTS**

		<u>Page</u>
1.	ANNUAL BUDGET PROCESS	
	KEY BUDGET DATES	_
	TOWN CHARTER, CHAPTER VIII	6-8
2.	FIRST SELECTMAN'S BUDGET OVERVIEW	
	FIRST SELECTMAN'S BUDGET DISCUSSION	10-12
	ORGANIZATION CHART	13
	GRAND LIST AND MILL RATE DATA FOR THE LAST 10 YEARS	14
	FINANCIAL PLAN FOR 2025-2026 (PAGE 1 OF 2)	15
	FINANCIAL PLAN FOR 2025-2026 (PAGE 2 OF 2)	16
	MILL RATE CALCULATION FOR FISCAL YEAR 2025-2026 (PAGE 1 OF 2)	17
3.	REVENUE BUDGET	
	REVENUE BUDGET SUMMARY	19
	REVENUE BUDGET DETAIL (PAGE 1 OF 2)	20
	REVENUE BUDGET DETAIL (PAGE 2 OF 2)	21
4.	EXPENDITURE BUDGET BY DEPARTMENT	
	EXPENDITURE BUDGET SUMMARY	23
	FIRST SELECTMAN, TOWN ATTORNEY, TOWN COUNCIL, BOARD OF FINANCE	24
	REGISTRARS OF VOTERS, TOWN CLERK, TAX COLLECTOR	25
	TREASURER, BOARDS & COMMISSIONS, SENIOR CENTER, ECONOMIC DEVELOPMENT	26
	HUMAN RESOURCES, FINANCE, TECHNOLOGY, ASSESSOR	27
	BUILDING, PLANNING & ZONING, FACILITY MAINTENANCE, COMMUNITY CENTER SITE	28
	SPECIAL PROGRAMS, REGIONAL PROGRAMS	29
	POLICE - ADMINISTRATION, PERSONNEL, OPERATIONS	30
	ANIMAL CONTROL, MONROE, STEVENSON & STEPNEY VOLUNTEER FIRE DEPTS	31
	WATER DISTRIBUTION SYSTEM, FIRE MARSHAL, EMERGENCY MANGEMENT, EMERGENCY MEDICAL SERVICES (EMS)	32
	PUBLIC WORKS - ADMINISTRATION, HIGHWAY/MAINTENANCE, SNOW REMOVAL, ROAD & BUILDING	33
	SOLID WASTE, RECYCLING	34
	HEALTH, SOCIAL SERVICES	35
	LIBRARY, PARKS & RECREATION	36
	BOARD OF EDUCATION	37
	DEBT SERVICE, OTHER APPROPRIATIONS	38

GENERAL GOVERNMENT:	<u>Page</u>
OFFICE OF THE FIRST SELECTMAN	
TOWN ATTORNEY	
TOWN COUNCIL	
BOARD OF FINANCE	
REGISTRARS OF VOTERS	
OFFICE OF THE TOWN CLERK	51-54
OFFICE OF THE TAX COLLECTOR	55-57
TOWN TREASURER	58
BOARDS & COMMISSIONS	59
COMMUNITY & SOCIAL SERVICES - SENIOR CENTER	60-65
ECONOMIC DEVELOPMENT DEPARTMENT	66-69
DEPARTMENT OF HUMAN RESOURCES	
FINANCE DEPARTMENT	
TECHNOLOGY DEPARTMENT	
OFFICE OF THE ASSESSOR	
BUILDING DEPARTMENT	87-90
PLANNING AND ZONING DEPARTMENT	
FACILITY MAINTENANCE	
COMMUNITY CENTER SITE FACILITY MAINTENANCE	
SPECIAL & REGIONAL PROGRAMS	102
PUBLIC SAFETY:	
POLICE DEPARTMENT	103-115
VOLUNTEER FIRE SERVICES	116-130
WATER DISTRIBUTION SYSTEM - FIRE HYDRANTS	
FIRE MARSHAL	132-135
EMERGENCY MANAGEMENT	136-138
EMERGENCY MEDICAL SERVICES (EMS)	139-143
PUBLIC WORKS & SANITATION:	
DEPARTMENT OF PUBLIC WORKS	144-156
HEALTH & WELFARE:	
HEALTH DEPARTMENT	157-160
DEPARTMENT OF SOCIAL SERVICES	
CULTURE AND RECREATION:	
EDITH WHEELER MEMORIAL LIBRARY	166-171
PARKS AND RECREATION	
CAPITAL	1/2 1/0
PROPOSED CAPITAL BUDGET	180-181
5-YEAR CAPITAL IMPROVEMENT PLAN	



# **ANNUAL BUDGET PROCESS**

### **KEY BUDGET DATES**

July 1, 2025

The budget as proposed by the First Selectman is delivered to the Town Council.

March 15, 2025

The budget as proposed by the Town Council is delivered to the Board of Finance.

April 20, 2025

The budget as proposed by the Board of Finance is delivered back to the First Selectman.

May 6, 2025

The Annual Town Budget is submitted to the Annual Budget Referendum.

The new fiscal year begins.

#### TOWN CHARTER, CHAPTER VIII

#### §1 Fiscal year.

The fiscal year of the Town shall start on July 1 and terminate on June 30 of the succeeding year.

#### §2 Preliminary budget estimates.

All departments, offices, agencies, boards, commissions, committees and authorities shall submit to the Director of Finance and the First Selectman, at such time and in such manner as the First Selectman prescribes, but no later than January 2 of each year, an estimate of proposed revenue and expenditures relating to their respective departments, offices and public bodies for the fiscal year to commence the following July 1. The Board of Education shall submit to the First Selectman and Director of Finance its proposed budget no later than January 23 of each year.

#### §3 Preparation of First Selectman's budget.

The budget as proposed by the First Selectman shall consist of:

- 1. An expense budget for all Town expenditures, including expenditures of the Board of Education.
- 2. A capital expense budget.
- 3. A financial plan for the fiscal year.
- 4. An explanation by the First Selectman of the proposed budget and the fiscal policy proposed by the First Selectman.
- 5. Recommendations of the First Selectman concerning all proposed Town expenditures and capital projects.

  The budget as proposed by the First Selectman shall be delivered to the Town Council not later than February 8<sup>th</sup> of each year.

### §4 Duties of the Town Council on the budget.

The Town Council, except as otherwise provided by this Charter, has such powers and duties relating to the Town budget and the Board of Education budget as are set forth in the Connecticut General Statutes. The Council shall review the Town budget and shall make such revisions as it deems desirable consistent with the welfare and the resources of the Town. During its review of the budget, the Council shall hold one public hearing, at which time any elector or taxpayer may have an opportunity to be heard regarding the Town budget as proposed by the First Selectman. Not later than March 15 of each year, the Council shall forward the budget as proposed by the Town Council to the Board of Finance.

#### §5 Duties of the Board of Finance on the budget.

The Board of Finance, except as otherwise provided by this Charter, has such powers and duties relating to the Town budget and the Board of Education budget as set forth in the Connecticut General Statutes for boards of finance. Upon receipt of the budget as proposed by the Town Council, the Board of Finance shall review the same and shall make such revisions as it deems desirable consistent with the welfare and resources of the Town. During its review process of the budget, the Board of Finance shall hold one public hearing, at which such time the electors and taxpayers of the Town shall have an opportunity to be heard regarding the budget as proposed by the Town Council. After such meetings and hearings, the Board shall prepare its final proposed annual budget and shall deliver the same to the First Selectman not later than April 20 of each year.

#### §6 Publication and referendum.

The First Selectman shall, upon receipt of the budget as proposed by the Board of Finance, prepare the final proposed annual Town budget to be submitted to the annual budget referendum. The First Selectman shall cause to be published in a newspaper having a general circulation in the Town of Monroe a summary of the final proposed annual budget at least five days prior to the date of the annual budget referendum.

The Town Clerk shall place notice of the annual budget referendum in a newspaper having a substantial circulation in the Town of Monroe at least five days before the date of the referendum. The ballots shall be prepared by the Town Clerk, and the question shall be worded in accordance with the requirement of § 9-369, Connecticut General Statutes.

In addition to the vote on the proposed budget, the budget referendum may also contain nonbinding advisory questions as to whether or not the proposed budget is too high or too low, in accordance with Connecticut General Statutes.

The annual budget referendum shall be held on the first Tuesday in May of each year. Copies of the final proposed annual budget shall be made available to the public at the Town Library and the Town Clerk's office at least five days prior to the date of the annual budget referendum. The annual Town budget shall be deemed approved and shall become effective when approved by a majority of those voting at the annual budget referendum. Not later than seven days after approval by the annual budget referendum, the Board of Finance shall file a copy of the approved annual Town budget in the office of the Town Clerk. Within 10 days after such budget approval, the Board of Finance shall determine and fix the tax rate in mills for the ensuing fiscal year in accordance with the budget approved in the referendum.

#### §6 Publication and referendum (continued).

In the event that the proposed annual Town budget is rejected at the annual budget referendum, the proposed budget shall be reviewed by the First Selectman, who shall meet with and receive input from all elected officials of the Board of Finance, the Town Council and the Board of Education. All revisions shall be decided by the First Selectman. The First Selectman shall thereupon call for a second annual budget referendum to be held two weeks from the date of the first annual budget referendum. Notice of each succeeding annual budget referendum shall be published in a newspaper having a general circulation in the Town not less than five days prior to the date of each referendum. Copies of the revised annual budget as proposed by the First Selectman shall be made available to the public at the Town Library and the Town Clerk's office at least five days prior to the date of such referendum.

In the event that the second annual budget referendum rejects the proposed budget, third and succeeding budget referenda shall be held two weeks following the date of the previous referendum, and shall be held in accordance with the procedures outlined for the second annual budget referendum as aforesaid, until such time as an annual budget of the Town is approved by budget referendum. If the budget remains unaccepted at the start of the fiscal year, the previous mill rate will continue to prevail until such time as the budget is accepted. The Board of Finance may direct the Tax Collector to mail out tax bills reflecting the old mill rate until the budget has been approved. Once the budget is approved, a supplemental tax bill may be mailed to reflect the new mill rate, if necessary. The Council may prescribe the hours of voting in a budget referendum.

The entire Town Charter is available at www.monroect.gov



# FIRST SELECTMAN'S BUDGET OVERVIEW



# OFFICE OF THE FIRST SELECTMAN

# BUDGET DISCUSSION March 12, 2025

Pursuant to Chapter VIII, Section 3 of the Monroe Town Charter my budget for fiscal year 2025/26 was timely submitted to the Town Council by February 8, 2025. As a result of the 2024 Revaluation, Monroe's overall residential property assessment total increased by 50%, while the commercial and industrial assessment total increased by only 16%, shifting a greater share of the tax liability to our homeowners. The combined growth of our residential and commercial real estate has resulted in a net grand list increase of \$877,640,833 for the fiscal year 2025/26. While this office cannot control the outcome the state mandated revaluation, we can certainly mitigate the impact it will have on our taxpayers. Communities all across Connecticut are sharing the impact caused by the dramatic increases in housing prices on property assessments. A comprehensive analysis by the First Selectman, Finance Department, and Assessor's Office has resulted in a proposed mill rate reduction from the current rate of 38.27 to a mill rate of 28.61 for fiscal year 2025/26. My budget proposes an overall increase in expenditures of 2.84%, which is .06% lower than the national inflation rate of 2.90%. This budget is the best-case scenario to satisfy the lowest level of taxpayer impact while considering the increase in housing values and emphasizing community needs. Motor vehicle taxes are expected to decrease as a result of this proposed mill rate and will offset a portion of the residential tax impact. The Town of Monroe had a surplus in fiscal year 2023/24, therefore I am requesting that \$4,000,000 be returned to the taxpayers by assigning fund balance in this budget, which will offset the impact of the revaluation. Using fund balance is not optimal, however, after returning this surplus to the taxpayers of Monroe, our projected unassigned fund balance will remain above the high end of our established range and should help maintain Monroe's AAAA bond rating.

The Board of Education has requested an increase of \$4,303,370 from which I am requesting a reduction of \$1,850,000, lowering the increase to \$2,453,370 or 3.43%. As I understand the challenges education is currently facing, the trajectory of these increases is not sustainable. In recognizing the rising costs of education, my administration has modified the grant writer position in this budget to assist the Board of Education. This initiative promotes working together to lower the impact of education costs in Monroe.

When preparing this budget proposal, it was paramount to control the tax impact on our residents while allocating appropriate funding for goods and services to maintain operations and address community concerns. It is imperative to recognize that this budget was influenced through input from the community, trending costs, the property revaluation, and the overall performance of town services. This budget is an ecosystem where all town citizens have a vested benefit and our

employees are given the tools to perform at the level expected by our residents. The aforementioned concerns were identified by the population of Monroe through public meetings, open door discussions in my office, and feedback from various sources relevant to addressing the needs of our taxpayers.

This budget includes the following initiatives of mine, along with budgeted allocations and contingencies, needed to address citizen concerns and town operations:

- Proposed tax benefits for seniors by increasing the income ceiling to \$75,000 and broadening credit brackets for the local homeowner program
- Grant writer/Special Projects Coordinator under the First Selectman's Office which will be utilized on both the municipal side and Board of Education side to ensure Monroe is doing its absolute best to find grant opportunities town wide.
- Online services (OpenGov) with both mobile and PC user interface for permitting in the Land Use Departments.
- Homeowner tax credit for 100% service-connected permanent and totally disabled veterans
- Funding allocations for two new police officer positions to enhance overall neighborhood and traffic safety
- Negotiated collective bargaining agreements for the Highway and Clerical Unions
- Added two Cyber security positions, shared with the Board of Education, to mitigate daily technology concerns
- Added two maintainer positions in Department of Public Works to help with overall maintenance and back fill people who will be operating our recently purchased roller and paver (grant funded no budget increase)

In closing, the message to Monroe taxpayers is that the main focus of this budget is to deliver the lowest tax impact possible as the state mandated revaluation created serious concerns for our residents and taxpayers. My administration believes this budget provides the best path forward, while keeping efficient town services and education well-funded. Please reference my Budget Summary by Department report on the next page (pg.12) which will give you a general overview of the expenditure budget.

I would like to thank everyone who contributed to the presentation of the Fiscal Year 2025/26 budget specifically the Director of Finance, Ron Bunovsky, Assistant Director, Heidi Meade, Tax Assessor Justin Feldman, and First Selectman Office Administrator, Kerry McAndrew. Special appreciation is in order for the Municipal Department Heads and their staff for being considerate and understanding during this challenging budget.

### **Update for the Budget as Proposed by Town Council:**

On March 10, 2025, Town Council unanimously voted to approve the Municipal Expenditure Budget as Proposed by the First Selectman.

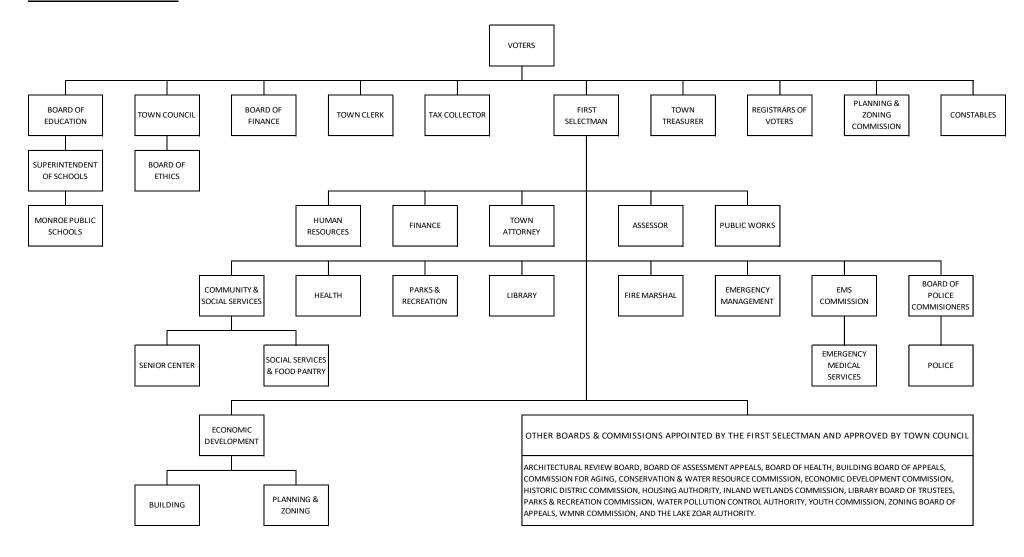
Thank you everyone for your attention,

Terrence P. Rooney
First Selectman

Tunne P. Rooney

		FY2023	FY2024	FY2025	FY2026		
				APPROVED	PROPOSED		
DEPT#	DEPT NAME	ACTUALS	ACTUALS	BUDGET	BUDGET	\$INC/(DEC)	% INC/(DEC)
	FIRST SELECTMAN	\$181,739	\$215,775	\$228,227	\$272,914	\$44,687	19.58%
	TOWN ATTORNEY	\$179,585	\$233,776	\$280,500	\$280,500	\$0	0.00%
10	TOWN COUNCIL	\$1,988	\$4,525	\$4,700	\$4,700	\$0	0.00%
20	BOARD OF FINANCE	\$51,176	\$60,000	\$327,525	\$301,384	(\$26,141)	-7.98%
30	REGISTAR OF VOTERS	\$114,387	\$112,096	\$175,440	\$156,400	(\$19,040)	-10.85%
40	TOWN CLERK	\$182,210	\$185,698	\$202,428	\$199,725	(\$2,703)	-1.34%
	TAX COLLECTOR	\$194,767	\$203,149	\$218,623	\$225,079	\$6,456	2.95%
	TREASURER	\$12,345	\$12,365	\$13,515	\$13,515	\$0	0.00%
	BOARDS & COMMISSIONS	\$3,555	\$2,898	\$13,070	\$12,600	(\$470)	-3.60%
	SENIOR CENTER	\$279,021	\$288,010	\$319,661	\$317,482	(\$2,179)	-0.68%
90	ECONOMIC DEVELOPMENT	\$102,192	\$122,791	\$150,000	\$124,950	(\$25.050)	-16.70%
110	HUMAN RESOURCES	\$4,941,238	\$4,827,889	\$5,609,883	\$6,248,243	\$638,360	11.38%
	FINANCE	\$333,255	\$344,891	\$375,283	\$376,931	\$1,648	0.44%
125		\$708,962	\$720,590	\$759,561	\$959,231	\$199,670	26.29%
130	ASSESSOR	\$247,599	\$256,369	\$289,461	\$289,981	\$520	0.18%
150	BUILDING	\$159,182	\$193,827	\$223,327	\$226,241	\$2,914	1.30%
	PLANNING & ZONING	\$294,883	\$286,703	\$374,994	\$385,604	\$10,610	2.83%
160	FACILITY MAINTENANCE	\$560,178	\$547,566	\$581,595	\$494,163	(\$87,432)	-15.03%
161	COMMUNITY CENTER SITE	\$-	\$-	\$125,000	\$128,848	\$3,848	3.08%
200	SPECIAL PROGRAMS	\$131,473	\$144,045	\$166,536	\$167,600	\$1,064	0.64%
250	REGIONAL PROGRAMS	\$56,421	\$57,713	\$58,052	\$59,237	\$1,185	2.04%
300	POLICE-ADMINISTRATION	\$444,312	\$447,739	\$487,466	\$488,789	\$1,322	0.27%
305	POLICE-PERSONNEL	\$5,086,050	\$5,474,582	\$6,127,647	\$6,284,729	\$157,082	2.56%
310	POLICE-OPERATING	\$452,970	\$482,238	\$508,261	\$414,545	(\$93,716)	-18.44%
315	ANIMAL CONTROL	\$97,084	\$95,935	\$136,823	\$141,910	\$5,087	3.72%
400	MONROE FIRE DEPARTMENT	\$285,209	\$299,475	\$305,279	\$314,174	\$8,895	2.91%
410	STEVENSON FIRE DEPARTMENT	\$214,389	\$224,275	\$227,643	\$233,903	\$6,260	2.75%
420	STEPNEY FIRE DEPARTMENT	\$288,361	\$300,012	\$304,693	\$314,474	\$9,781	3.21%
430	FIRE HYDRANT SERVICE	\$631,316	\$627,907	\$676,586	\$676,586	\$0	0.00%
440	FIRE MARSHAL	\$106,119	\$107,450	\$121,572	\$123,883	\$2,311	1.90%
450	EMERGENCY MANAGEMENT	\$27,905	\$23,365	\$26,475	\$27,350	\$875	3.31%
460	EMERGENCY MEDICAL SERVICE	\$944,261	\$1,049,297	\$1,095,035	\$1,107,523	\$12,488	1.14%
500	PUBLIC WORKS-ADMINISTRATION	\$397,790	\$466,044	\$486,579	\$497,821	\$11,242	2.31%
510	PW-HIGHWAY GENERAL MAINT	\$1,247,674	\$1,621,056	\$1,690,438	\$1,707,352	\$16,914	1.00%
520	PW-HIGHWAY SNOW REMOVAL	\$241,497	\$235,322	\$477,720	\$478,520	\$800	0.17%
530	PW-ROAD AND BUILDING	\$1,172,911	\$1,298,338	\$1,671,130	\$1,349,192	(\$321,938)	-19.26%
600	PW-SOLID WASTE	\$12,695	\$10,306	\$41,746	\$43,379	\$1,633	3.91%
610	PW-RECYCLING	\$428,281	\$441,386	\$522,155	\$507,035	(\$15,120)	-2.90%
700	MONROE HEALTH DEPT	\$234,883	\$268,414	\$350,000	\$335,814	(\$14,186)	-4.05%
710	SOCIAL SERVICES	\$82,119	\$89,220	\$115,587	\$115,090	(\$497)	-0.43%
800	LIBRARY	\$862,974	\$897,121	\$964,597	\$987,248	\$22,651	2.35%
810	PARK & RECREATION	\$974,127	\$569,485	\$621,047	\$660,389	\$39,342	6.33%
	BOARD OF EDUCATION	\$63,991,960	\$66,568,513	\$71,464,259	\$73,917,629	\$2,453,370	3.43%
950	DEBT SERVICE	\$5,643,808	\$5,802,296	\$4,692,989	\$4,629,877	(\$63,112)	-1.34%
	OTHER APPROPRIATIONS/TRANSFERS	\$1,619,254	\$5,001,868	\$496,586	\$466,593	(\$29,993)	-6.04%
-	TOTAL	\$94,224,104	\$101,222,321	\$104,109,694	\$107,069,131	\$2,959,437	2.84%

#### **ORGANIZATION CHART**



### GRAND LIST AND MILL RATE DATA FOR THE LAST 10 YEARS

TOWN OF MONROE, CT

Assessed and Estimated Actual Value of Taxable Property Last Ten Fiscal Years

			Real Estate					Total Assessed	
			Commercial/					Value of	
	Grand List		Industrial/		Motor	Personal		Taxable Property	Mill
Fiscal Year	r Dated	Residential	Public Utility	Land	Vehicles	Property	Exemptions	(Net Grand List)	Rate
2026	(1) 10/1/2024	\$ 2,559,214,264	\$ 313,045,721	\$ 25,167,720	\$ 207,368,520	\$ 205,084,817	\$ 40,477,116	\$3,269,403,926	28.61
2025	10/1/2023	\$1,710,044,910	\$ 269,834,959	\$ 21,450,320	\$ 241,024,714	\$ 177,215,421	\$ 27,807,231	\$2,391,763,093 (2)	38.27
2024	10/1/2022	\$ 1,699,284,610	\$ 264,241,819	\$ 22,534,420	\$ 244,856,243	\$ 147,851,223	\$ 25,615,224	\$ 2,353,153,091 (2)	37.55
2023	10/1/2021	\$1,692,923,905	\$256,548,439	\$ 23,636,565	\$ 229,128,541	\$ 137,032,617	\$ 27,279,545	\$2,311,990,522 (2)	36.86
2022	10/1/2020	\$ 1,684,569,440	\$ 255,859,400	\$ 24,891,220	\$ 181,094,807	\$ 120,836,911	\$ 26,467,189	\$ 2,240,784,589	36.36
2021	(1) 10/1/2019	\$1,679,758,120	\$ 255,208,620	\$ 25,196,320	\$ 172,192,676	\$ 114,111,001	\$ 23,361,940	\$ 2,223,104,797	35.48
2020	10/1/2018	\$ 1,653,973,621	\$ 253,040,465	\$ 25,903,340	\$ 168,786,240	\$ 110,567,293	\$ 26,156,285	\$ 2,186,114,674	35.58
2019	10/1/2017	\$ 1,646,277,486	\$ 251,811,130	\$ 27,414,240	\$ 168,675,972	\$ 102,767,145	\$ 25,323,099	\$ 2,171,622,874	35.24
2018	10/1/2016	\$ 1,640,527,840	\$ 246,377,500	\$ 30,745,803	\$ 167,903,024	\$ 95,313,866	\$ 22,090,976	\$ 2,158,777,057	35.76
2017	10/1/2015	\$ 1,637,841,440	\$ 242,904,936	\$ 32,162,073	\$ 167,301,230	\$ 90,398,935	\$ 17,297,222	\$ 2,153,311,392	35.00
2016	(1) 10/1/2014	\$1,636,392,900	\$ 243,819,216	\$ 32,825,420	\$ 163,276,216	\$ 86,481,284	\$ 16,683,328	\$2,146,111,708	34.35

<sup>(1)</sup> Revaluation Year

<sup>(2)</sup> Mill Rate for Real Estate & Personal Property. Pursuant to House Bill 5506, which was signed into law on May 7, 2022, the maximum mill rate for motor vehicles is 32.46.

# FINANCIAL PLAN FOR 2025-2026 (PAGE 1 OF 2)

TC	W	N OF MON	IRO	E		
FINANCIA	L PL	AN FOR THE	FIS	CAL YEAR		
Revenue & Other Financing Sources	1	pproved Annual Town Budget		lget As Proposed the Town Council		
Non-Tax Revenue		2024-2025		2025-2026	\$ Change	%
General Government	\$	4,733,915	\$	4,518,780	\$ (215,135)	-4.54%
Intergovernmental	\$	7,173,538	\$	5,493,032	\$ (1,680,506)	-23.43%
Total Non-Tax Revenue	\$	11,907,453	\$	10,011,812	\$ (1,895,641)	-15.92%
Tax Revenue						
Current Year Taxes	\$	88,034,741	\$	91,364,819	\$ 3,330,078	3.78%
Supplemental Taxes	\$	850,000	\$	850,000	\$ -	0.00%
Prior Taxes, Suspense, Liens & Interest	\$	817,500	\$	842,500	\$ 25,000	3.06%
Total Tax Revenue	\$	89,702,241	\$	93,057,319	\$ 3,355,078	3.74%
Total Revenue	\$	101,609,694	\$	103,069,131	\$ 1,459,437	1.44%
Other Financing Sources						
Appropriations from Fund Balance	\$	2,500,000	\$	4,000,000	\$ 1,500,000	60.00%
Total Other Financing Sources	\$	2,500,000	\$	4,000,000	\$ 1,500,000	60.00%
Total Revenue & Other Financing Sources	\$	104,109,694	\$	107,069,131	\$ 2,959,437	2.84%

# FINANCIAL PLAN FOR 2025-2026 (PAGE 2 OF 2)

FINANCIA	L PL	AN FOR THE	FISC	CAL YEAR		
<u>Expenditures</u>		pproved Annual Town Budget		lget As Proposed the Town Council		
Municipal		2024-2025		2025-2026	\$ Change	%
Operating Expenditures (excluding Contingency)	\$	27,180,860	\$	27,807,158	\$ 626,298	2.30%
Debt Service	\$	4,692,989	\$	4,629,877	\$ (63,112)	-1.34%
Total Municipal Operating Expenditures	\$	31,873,849	\$	32,437,035	\$ 563,186	1.77%
Board of Education						
Operating Expenditures (excluding Contingency)	\$	71,464,259	\$	73,917,629	\$ 2,453,370	3.43%
Total Education Operating Expenditures	\$	71,464,259	\$	73,917,629	\$ 2,453,370	3.43%
Total Operating Expenditures	\$	103,338,108	\$	106,354,664	\$ 3,016,556	2.92%
Fund Appropriations & Contingency						
EMS Vehicle Reserve	\$	80,000	\$	80,000	\$ -	0.00%
Revaluation Reserve	\$	70,000	\$	70,000	\$ -	0.00%
Capital Reserve	\$	273,586	\$	243,593	\$ (29,993)	-10.96%
Municipal IT Plan Reserve	\$	35,500	\$	35,500	\$ -	0.00%
Plan of Conservation & Development Reserve	\$	7,500	\$	7,500	\$ -	0.00%
Heart & Hypertension - Internal Service Fund	\$	20,000	\$	20,000	\$ -	0.00%
Legal Reserve	\$	10,000	\$	10,000	\$ -	0.00%
Board of Finance - Contingency	\$	275,000	\$	247,874	\$ (27,126)	-9.86%
Total Fund Appropriations & Contingency	\$	771,586	\$	714,467	\$ (57,119)	-7.40%
Total Expenditures	\$	104,109,694	\$	107,069,131	\$ 2,959,437	2.84%
Mill Rate - Real Estate & Personal Property		38.27		28.61	(9.66)	-25.25%

## MILL RATE CALCULATION FOR FISCAL YEAR 2025-2026

MILL RATE CALCULATION ON THE 2023 GRAND LIST FOR FISCAL	YEAR 2025-2026	
2024 GRAND LIST:		
REAL ESTATE (RE)	\$ 3,051,948,055	
MOTOR VEHICLES	\$ 207,368,520	
PERSONAL PROPERTY (PP)	\$ 205,084,817	
GROSS GRAND LIST		\$ 3,464,401,392
PROPERTY EXEMPTIONS:		
REAL ESTATE	\$ (162,634,958)	
MOTOR VEHICLES	\$ (231,660)	
PERSONAL PROPERTY	\$ (32,130,848)	
TOTAL EXEMPTIONS		\$ (194,997,466)
NET TAXABLE GRAND LIST BEFORE ADJUSTMENTS		\$ 3,269,403,926
NET PROJECTED GRAND LIST ADJUSTMENTS/CONTINGENCY		\$ (25,000,000)
EFFECTIVE ASSESSMENT ON COMBINED STATE & TOWN TAX BENEFITS		\$ (15,000,000)
NET TAXABLE GRAND LIST AFTER ADJUSTMENTS (A)		\$ 3,229,403,926
TAX COLLECTIONS ON THE CURRENT LEVY REQUIRED TO BALANCE THE BUDGET		\$ 91,364,819
PROJECTED COLLECTION RATE - REAL ESTATE & PERSONAL PROPERTY		98.90%
TOTAL TAX LEVY REQUIRED AT THE PROJECTED COLLECTION RATE (B)		\$ 92,381,010
FY2026 MILL RATE [(B)/(A) X 1000]		28.61
PERCENTAGE INCREASE OVER THE FY2025 MILL RATE OF 38.27		-25.25%



**REVENUE BUDGET** 

## **REVENUE BUDGET SUMMARY**

ACCOUNT DESCRIPTION	FISCAL YEAR	FISCAL YEAR	FISCAL YEAR		FIS	CAL YEAR 2025-	2026		BUE	OGET
REVENUE BUDGET SUMMARY	2023-2024	2024-2025	2024-2025			ADJUSTMENTS		BUDGET AS	CHANG	E FROM
		12/31/24	REVISED	SUBMITTED	FIRST	TOWN	TOTAL	PROPOSED BY THE	2024-25 T	O 2025-26
	ACTUAL	YTD ACTUAL	BUDGET	BY DEPTS	SELECTMAN	COUNCIL	ADJUSTMENTS	TOWN COUNCIL	\$ CHG	% CHG
ALL PROPERTY TAXES (CURRENT, PRIOR YR, AND	\$ 87,676,460	\$ 51,718,936	\$ 89,702,241	\$ 100,174,117	\$ (7,116,798)	\$ -	\$ (7,116,798)	\$ 93,057,319	\$ 3,355,078	3.74%
SUPPLEMENTAL)										
LICENSES AND PERMITS	\$ 1,018,278	\$ 534,224	\$ 1,200,915	\$ 1,135,280	\$ -	\$ -	\$ -	\$ 1,135,280	\$ (65,635)	-5.47%
INTERGOVERNMENTAL TOWN	\$ 2,146,719	\$ 1,873,855	\$ 1,900,603	\$ 520,265	\$ -	\$ -	\$ -	\$ 520,265	\$ (1,380,338)	-72.63%
CHARGES FOR SERVICES TOWN	\$ 1,076,046	\$ 534,349	\$ 929,000	\$ 1,020,500	\$ 59,000	\$ -	\$ 59,000	\$ 1,079,500	\$ 150,500	16.20%
INTEREST AND DIVIDENDS	\$ 4,093,411	\$ 1,595,854	\$ 2,500,000	\$ 2,200,000	\$ -	\$ -	\$ -	\$ 2,200,000	\$ (300,000)	-12.00%
OTHER REVENUES	\$ 56,941	\$ 33,187	\$ 95,000	\$ 95,000	\$ -	\$ -	\$ -	\$ 95,000	\$ -	0.00%
TOTAL TOWN	\$ 8,391,394	\$ 4,571,469	\$ 6,625,518	\$ 4,971,045	\$ 59,000	\$ -	\$ 59,000	\$ 5,030,045	\$ (1,595,473)	-24.08%
	4	4	4 5070.005	4 4070 767					4 (222.452)	- co
INTERGOVERNMENTAL EDUCATION	\$ 5,281,648	·			·	\$ -	\$ -	\$ 4,972,767		
CHARGES FOR SERVICES EDUCATION	\$ 27,000	<u> </u>		\$ 9,000		\$ -	\$ -	\$ 9,000		0.009
TOTAL BOE	\$ 5,308,648	\$ 1,325,434	\$ 5,281,935	\$ 4,981,767	Ş -	\$ -	\$ -	\$ 4,981,767	\$ (300,168)	-5.68%
SUBTOTAL	\$ 13,700,042	\$ 5,896,903	\$ 11,907,453	\$ 9,952,812	\$ 59,000	\$ -	\$ 59,000	\$ 10,011,812	\$ (1,895,641)	-15.92%
TOTAL REVENUE:	\$ 101,376,502	\$ 57,615,839	\$ 101,609,694	\$ 110,126,929	\$ (7,057,798)	\$ -	\$ (7,057,798)	\$ 103,069,131	\$ 1,459,436	1.44%
OTHER FINANCING SOURCES:										
APPROPRIATION - UNASSIGNED FUND BALANCE	\$ -	\$ -	\$ 2,500,000	\$ -	\$ 4,000,000	\$ -	\$ 4,000,000	\$ 4,000,000	\$ 1,500,000	60.00%
TOTAL OTHER FINANCING SOURCES	\$ -	\$ -	\$ 2,500,000	\$ -	\$ 4,000,000	\$ -	\$ 4,000,000	\$ 4,000,000	\$ 1,500,000	60.00%
TOTAL REVENUE & OTHER FINANCING SOURCES	\$ 101,376,502	\$ 57,615,839	\$ 104,109,694	\$ 110,126,929	\$ (3,057,798)	\$ -	\$ (3,057,798)	\$ 107,069,131	\$ 2,959,437	2.84%

## REVENUE BUDGET DETAIL (PAGE 1 OF 2)

ACCOUNT DESCRIPTION		FISCAL YEAR	F	ISCAL YEAR		FISCAL YEAR				FISC	CAL	YEAR 2025-20	026					BUD	GET
		2023-2024		2024-2025		2024-2025					AD.	JUSTMENTS				BUDGET AS		CHANG	E FROM
				12/31/24		REVISED		SUBMITTED		FIRST		TOWN		TOTAL	PR	OPOSED BY THE		2024-25 T	0 2025-26
		ACTUAL	Υ	TD ACTUAL		BUDGET		BY DEPTS		SELECTMAN		COUNCIL	AD	JUSTMENTS	Т	OWN COUNCIL		\$ CHG	% CHG
TAX LEVY -CURRENT YEAR	\$	85,606,755	\$	50,098,663	\$	88,034,741	\$	98,481,617	\$	(7,116,798)	\$	-	\$	(7,116,798)	\$	91,364,819	\$	3,330,078	3.789
TAX LEVY - SUPPLEMENTAL	\$	988,783	\$	1,003,242	\$	850,000	\$	850,000	\$	-	\$	-	\$	-	\$	850,000	\$	-	0.009
TAX LEVY - PRIOR YEAR	\$	628,868	\$	413,165	\$	500,000	\$	500,000	\$	-	\$	-	\$	-	\$	500,000	\$	-	0.009
TAX SUSPENSE REVENUE	\$	61,373	\$	25,950	\$	40,000	\$	40,000			\$	-	\$	-	\$	40,000	\$	-	0.009
TAX LIEN REVENUE	\$	2,658	\$	1,272	\$	2,500	\$	2,500	\$	-	\$	-	\$	-	\$	2,500	\$	-	0.009
TAX INTEREST REVENUE	\$	388,023	\$	176,645	\$	275,000	\$	300,000	\$	-	\$	-	\$	-	\$	300,000	\$	25,000	9.09%
TAX FEE REVENUE	\$	-	\$	-	\$	-	\$	-	\$	-	\$	-	\$	-	\$	-	\$	-	0.009
TOTAL PROPERTY TAXES	\$	87,676,460	\$	51,718,936	\$	89,702,241	\$	100,174,117	\$	(7,116,798)	\$	-	\$	(7,116,798)	\$	93,057,319	\$	3,355,078	3.74%
CANINE LICENSES REVENUE	ċ	1,070	\$	695	\$	500	Ś	500	Ś	_	Ś	_	Ś		Ś	500	Ś		0.009
POLICE PERMITS REVENUE	ċ	17,874	\$	7,655	\$	17,000	\$	17,000	\$		\$		Ś	<u> </u>	ė	17,000	ċ	-	0.007
BUILDING PERMITS REVENUE	ċ	374,847	\$	209,769	۶ \$	500,000	\$	445,000	\$		\$	-	Ş S		è	445,000	ç	(55,000)	-11.009
FIRE MARSHAL PERMITS REVENUE	ċ	6,278	\$	2,405	\$	6,000	\$	5,000	\$		\$	-	Ś		ė	5,000	ċ	(1,000)	-16.679
PLANNING & ZONING PERMITS REVENUE	ر خ	33,811	\$	13,540	خ	38,500	خ	30,300	Ś		Ś		Ś		خ	30,300	خ	(8,200)	-21.309
LIBRARY REVENUE	ċ	4,627	\$	2,958	ċ	3,000	ċ	3,000	Ś		\$		Ś		ė	3,000	ċ	(8,200)	0.009
REFUSE PERMITS REVENUE	ç	1,396	\$	2,336	¢	2,000	ç	2,000	Ś		\$		Ś		ċ	2,000	ċ		0.007
TOWN CLERK'S FEES REVENUE	خ	496,919	\$	267,296	ċ	550,500	\$	550,000	Ś		\$		\$		Ġ	550,000	ر د	(500)	-0.099
HEALTH DEPT FEE REVENUE	¢	81,455	\$	29,907	\$	83,415	\$	82,480	Ś		Ś	-	\$		Ġ	82.480	ç	(935)	-1.129
TOTAL LICENSES AND PERMITS	Ś	1,018,278	\$	534,224	Ś	1,200,915	Ś	1,135,280	Ś		Ś		Ś		Ś	1,135,280	Ś	(65,635)	-5.47%
TOTAL EIGENSES AND LEMMINS		1,010,270	Ţ	334,224	7	1,200,515	7	1,133,200	Ť		<del>,</del>		7		7	1,133,200	۲	(03,033)	-3.417
ACCOUNT DESCRIPTION		FISCAL YEAR	F	ISCAL YEAR		FISCAL YEAR				FISC	CAL	YEAR 2025-20	026					BUD	GET
		2023-2024		2024-2025		2024-2025					AD.	JUSTMENTS				BUDGET AS		CHANG	E FROM
				12/31/24		REVISED		SUBMITTED		FIRST		TOWN		TOTAL	PR	OPOSED BY THE		2024-25 T	0 2025-26
		ACTUAL	Υ	TD ACTUAL		BUDGET		BY DEPTS		SELECTMAN		COUNCIL	ΑD	JUSTMENTS	Т	OWN COUNCIL		\$ CHG	% CHG
MISCELLANEOUS GRANTS REVENUE	\$	9,565	\$	9,818	\$	9,800	\$	9,800	\$	-	\$	-	\$	-	\$	9,800	\$	-	0.009
COVID SLFRF-REVENUE REPLACEMENT	\$	-	\$	-	\$	-	\$	-	\$	-	\$	-	\$	-	\$	-	\$	-	0.009
MOTOR VEHICLE PROPERTY TAX GRANT	\$	1,143,398	\$	1,400,338	\$	1,400,338	\$	-	\$	-	\$	-	\$	-	\$	-	\$	(1,400,338)	-100.009
DISABLED PERSONS TAX GRANT REVENUE	\$	2,235	\$	2,270	\$	2,000	\$	2,000	\$	-	\$	-	\$	-	\$	2,000	\$	-	0.009
PILOT-STATE PROPERTY REVENUE	\$	14,635	\$	11,442	\$	11,442	\$	11,442	\$	-	\$	-	\$	-	\$	11,442	\$	-	0.009
VETERAN EXEMPTION REVENUE	\$	6,196	\$	6,265	\$	8,300	\$	8,300	\$	-	\$	-	\$	-	\$	8,300	\$	-	0.009
STATE REVENUE SHARING REVENUE	\$	475,896	\$	443,723	\$	443,723	\$	443,723	\$	-	\$	-	\$	-	\$	443,723	\$	-	0.009
MUNICIPAL STABILIZATION REVENUE	\$	443,723	\$	-	\$	-	\$	-	\$	-	\$	-	\$	-	\$	-	\$	-	100.009
TELEPHONE ACCESS REVENUE	\$	51,070	\$	-	\$	25,000	\$	45,000	\$		\$	-	\$	-	\$	45,000	\$	20,000	80.009
HEALTH GRANTS	\$	-	\$	-	\$	-	\$	-	\$		\$	-	\$	-	\$	-	\$	-	0.009
BOE EDUCATION COST SHARING (ECS)	\$	5,281,648	\$	1,318,234	\$	5,272,935	\$	4,972,767	\$	; -	\$	-	\$	-	\$	4,972,767	\$	(300,168)	-5.699
TOTAL INTERGOVERNMENTAL	\$	7,428,367	\$	3,192,089	\$	7,173,538	\$	5,493,032	\$	-	\$	-	\$	-	\$	5,493,032	\$	(1,680,506)	-23.439

## **REVENUE BUDGET DETAIL (PAGE 2 OF 2)**

ACCOUNT	ACCOUNT DESCRIPTION	F	ISCAL YEAR	FIS	SCAL YEAR	FISCAL YEAR			FIS	SCA	L YEAR 2025-2	2026	i				BUD	GET
			2023-2024	2	024-2025	2024-2025	Г			Αſ	DJUSTMENTS				BUDGET AS		CHANG	£ FROM
				1	12/31/24	REVISED	7	SUBMITTED	FIRST		TOWN		TOTAL	PR	OPOSED BY THE		2024-25 T	J 2025-26
CHARGES FOR SERVICES:			ACTUAL	YT	TD ACTUAL	BUDGET		BY DEPTS	SELECTMAN		COUNCIL	AI	DJUSTMENTS	T	OWN COUNCIL		\$ CHG	% CHG
TOWN:																		
1001-10-14007-140705	RECREATION DEPARTMENT FEES REVENUE	\$	219,204	\$	75,161	\$ 190,50	0 \$	\$ 180,000	\$ 40,000	\$	-	\$	40,000	\$	220,000	\$	29,500	15.49%
1001-10-14007-140715	COMMUNICATION TOWER REVENUE	\$	86,176	\$	41,404	\$ 64,00	0 \$	\$ 64,000	\$ 19,000	\$	-	\$	19,000	\$	83,000	\$	19,000	29.69%
1001-10-14007-140720	NUTRITION REVENUE	\$	2,000	\$	1,071	\$ 2,00	0 \$	\$ 2,000	\$ -	\$	-	\$	-	\$	2,000	\$	-	0.00%
1001-10-14007-140725	SENIOR CITIZENS TRANSPORTATION	\$	-	\$	-	\$ -	,	\$ -	\$ -	\$	-	\$	-	\$	-	\$	-	0.00%
1001-10-14007-140735	POLICE SPECIAL DUTY REVENUE	\$	-	\$	-	\$ -	,	\$ -	\$ -	\$	-	\$	-	\$	-	\$	-	0.00%
1001-10-14007-140737	EMS REVENUE	\$	761,722	\$	414,005	\$ 666,00	0 \$	\$ 766,000	\$ -	\$	-	\$	-	\$	766,000	\$	100,000	15.02%
1001-10-14007-140740	INLAND WETLAND COMMISSION REVENUE	\$	6,943	\$	2,708	\$ 6,50	0 \$	\$ 8,500	\$ -	\$	-	\$	-	\$	8,500	\$	2,000	30.77%
BOE:		\$	-	\$	-	\$ -	,	\$ -	\$ -	\$	-	\$	-	\$	-	\$	-	0.00%
1001-10-14007-140795	BOE TUITION REVENUE	\$	27,000	\$	7,200	\$ 9,00	0 \$	\$ 9,000	\$ -	\$	-	\$	-	\$	9,000	\$	-	0.00%
	TOTAL CHARGES FOR SERVICES	\$	1,103,046	\$	541,549	\$ 938,00	0 \$	\$ 1,029,500	\$ 59,000	\$	-	\$	59,000	\$	1,088,500	\$	150,500	16.04%
INTEREST AND DIVIDENDS:										+		+				_		
1001-10-14009-140800	INVESTMENT INTEREST REVENUE	Ś	2,990,980	\$	1,595,854	\$ 2,500,00	0	\$ 2,200,000	\$ -	Ś		Ś	_	Ś	2,200,000	Ś	(300,000)	-12.00%
1001-10-14009-140822	GAIN ON DISPOSAL OF ASSET REVENUE	Ś	992,825		-	\$ -	3	\$ -	\$ -	Ś	· -	\$	-	Ś	-,,	Ś	-	0.00%
1001-10-14009-140825	UNREALIZED GAIN/LOSS - GAAP ONLY	Ś	109,606		_	\$ -		\$ -	Ś -	Ś	-	Ś	_	Ś	_	Ś	_	0.00%
	TOTAL INTEREST AND DIVIDENDS	\$	4,093,411	\$	1,595,854	\$ 2,500,00	0 \$	\$ 2,200,000	\$ -	\$	-	\$	-	\$	2,200,000	\$	(300,000)	-12.00%
							4											
ACCOUNT	ACCOUNT DESCRIPTION		ISCAL YEAR		SCAL YEAR	FISCAL YEAR			FIS		L YEAR 2025-2	2026	j	_			BUD	
			2023-2024		2024-2025	2024-2025	_			ΑI	DJUSTMENTS	_		_	BUDGET AS		CHANG	
					12/31/24	REVISED		SUBMITTED	FIRST		TOWN		TOTAL	_	OPOSED BY THE			O 2025-26
OTHER REVENUES:			ACTUAL	YT	D ACTUAL	BUDGET	_	BY DEPTS	SELECTMAN	_	COUNCIL	_	DJUSTMENTS	T	OWN COUNCIL	_	\$ CHG	% CHG
1001-10-14011-140900	MISCELLANEOUS INCOME	\$	56,941	\$	33,187		_	\$ 95,000	т.	\$		\$	-	\$	95,000	_	-	0.00%
	TOTAL OTHER REVENUE	\$	56,941	\$	33,187	\$ 95,00	0 5	\$ 95,000	\$ -	\$	<u>-</u>	\$	-	Ş	95,000	Ş	-	0.00%
TOTAL REVENUE:		\$	101,376,502	\$	57,615,839	\$ 101,609,69	4 5	\$ 110,126,929	\$ (7,057,798)	) \$	-	\$	(7,057,798	\$) \$	103,069,131	\$	1,459,437	1.44%
OTUED FINANCING COURSES										-		-						
OTHER FINANCING SOURCES:	LINIACCICNED FUND DAI ANICE	_		_		ć 2.500.00	, ,		¢ 4,000,000			4	4 000 000		4 000 000	_	1 500 000	CO 000
1001-10-14013-141002	UNASSIGNED FUND BALANCE	\$	-	\$	-	\$ 2,500,00	_		\$ 4,000,000	_		\$	4,000,000	-	4,000,000	\$	1,500,000	60.009
	TOTAL OTHER FINANCING SOURCES	\$	-	>	-	\$ 2,500,00	υş	ş -	\$ 4,000,000	\ <del>\</del>	-	\$	4,000,000	Ş	4,000,000	۶	1,500,000	60.009
TOTAL REVENUE & OTHER FINA	NCING SOURCES	\$	101,376,502	\$	57,615,839	104,109,694.0	0	110,126,929	\$ (3,057,798)	) \$		\$	(3,057,798	\$	107,069,131	\$	2,959,437	2.849



# EXPENDITURE BUDGET BY DEPARTMENT

### **EXPENDITURE BUDGET SUMMARY**

	FI	ISCAL YEAR	FI	SCAL YEAR	FISCAL YEAR		FIS	CAL	YEAR 2025-20	026				BUD	GET
		2023-2024	2	2024-2025	2024-2025			AD.	JUSTMENTS				BUDGET AS	CHANGE	FROM
EXPENDITURE BUDGET SUMMARY			:	12/31/24	REVISED	SUBMITTED	FIRST		TOWN		TOTAL	PRC	OPOSED BY THE	2024-25 TO	2025-26
MUNICIPAL		ACTUAL	ΥT	TD ACTUAL	BUDGET	BY DEPTS	SELECTMAN		COUNCIL	ΑD	JUSTMENTS	TC	OWN COUNCIL	\$ CHG	% CHG
GENERAL GOVERNMENT (EXCLUDING CONTINGENCY)	\$	8,820,676	\$	5,325,520	\$ 10,220,354	\$ 11,084,028	\$ (86,575)	\$	-	\$	(86,575)	\$	10,997,453	\$ 777,099	7.60%
PUBLIC SAFETY	\$	9,132,276	\$	4,494,711	\$ 10,019,508	\$ 10,477,155	\$ (349,290)	\$	-	\$	(349,290)	\$	10,127,865	\$ 108,357	1.08%
PUBLIC WORKS	\$	3,620,760	\$	1,626,444	\$ 4,325,867	\$ 4,773,885	\$ (741,000)	\$	-	\$	(741,000)	\$	4,032,885	\$ (292,982)	-6.77%
SANITATION	\$	451,692	\$	216,499	\$ 563,901	\$ 550,414	\$ -	\$	-	\$	-	\$	550,414	\$ (13,487)	-2.39%
HEALTH & WELFARE	\$	357,634	\$	217,104	\$ 465,587	\$ 450,904	\$ -	\$	-	\$	-	\$	450,904	\$ (14,683)	-3.15%
CULTURE & RECREATION	\$	1,466,606	\$	790,365	\$ 1,585,643	\$ 1,678,571	\$ (30,933)	\$	-	\$	(30,933)	\$	1,647,638	\$ 61,995	3.91%
DEBT SERVICE	\$	5,802,296	\$	2,131,742	\$ 4,692,989	\$ 4,629,877	\$ -	\$	-	\$	-	\$	4,629,877	\$ (63,112)	-1.34%
EQUIPMENT REPLACEMENT	\$	-	\$	-	\$ -	\$ -	\$ -	\$	-	\$	-	\$	-	\$ -	0.00%
SPECIAL PROJECTS	\$	-	\$	-	\$ -	\$ -	\$ -	\$	-	\$	-	\$	-	\$ -	0.00%
TOTAL TOWN	\$	29,651,940	\$	14,802,386	\$ 31,873,849	\$ 33,644,833	\$ (1,207,798)	\$	-	\$	(1,207,798)	\$	32,437,035	\$ 563,186	1.77%
TOTAL EDUCATION OPERATING EXPENDITURE	\$	66,568,513	\$	31,532,302	\$ 71,464,259	\$ 75,767,629	\$ (1,850,000)	\$	-	\$	(1,850,000)	\$	73,917,629	\$ 2,453,370	3.43%
TOTAL OPERATING EXPENDITURES	\$	96,220,453	\$	46,334,688	\$ 103,338,108	\$ 109,412,462	\$ (3,057,798)	\$	-	\$	(3,057,798)	\$	106,354,664	\$ 3,016,556	2.92%
BOARD OF FINANCE - CONTINGENCY	\$	-	\$	-	\$ 275,000	\$ 247,874	\$ -	\$	-	\$	-	\$	247,874	\$ (27,126)	-9.86%
OTHER APPROPRIATIONS	\$	5,001,868	\$	496,586	\$ 496,586	\$ 466,593	\$ -	\$	-	\$	-	\$	466,593	\$ (29,993)	-6.04%
TOTAL	\$	5,001,868	\$	496,586	\$ 771,586	\$ 714,467	\$ -	\$	-	\$	-	\$	714,467	\$ (57,119)	-7.40%
TOTAL EXPENDITURES	\$	101,222,321	\$	46,831,274	\$ 104,109,694.00	\$ 110,126,929	\$ (3,057,798)	\$	-	\$	(3,057,798)	\$	107,069,131	\$ 2,959,437	2.84%

### FIRST SELECTMAN, TOWN ATTORNEY, TOWN COUNCIL, BOARD OF FINANCE

ACCOUNT	ACCOUNT DESCRIPTION	FIS	SCAL YEAR	FIS	SCAL YEAR	FISCAL YEAR		FISC	CAL	YEAR 2025-2	026				BUDO	GET
		2	2023-2024	2	024-2025	2024-2025			ADJI	USTMENTS				BUDGET AS	CHANGE	FROM
GENERAL GOVERNMENT	DEPTS 005 - 0250			1	12/31/24	REVISED	SUBMITTED	FIRST		TOWN		TOTAL	PF	ROPOSED BY THE	2024-25 TC	2025-26
FIRST SELECTMAN:	Dept 0005		ACTUAL	ΥT	TD ACTUAL	BUDGET	BY DEPTS	SELECTMAN		COUNCIL	AD.	IUSTMENTS	1	TOWN COUNCIL	\$ CHG	% CHG
1001-10-15101-0005-150001	FIRST SELECTMAN SALARY ADMIN	\$	103,895	\$	51,947	\$ 103,895	\$ 103,895	\$ -	\$	-	\$	-	\$	103,895	\$ -	0.00%
1001-10-15101-0005-150003	FIRST SELECTMAN SALARY OTHER	\$	107,227	\$	58,471	\$ 119,000	\$ 119,000	\$ -	\$	-	\$	-	\$	119,000	\$ 0	0.00%
1001-10-15101-0005-150005	FIRST SELECTMAN SALARY PT	\$	-	\$	-	\$ -	\$ 42,900	\$ -	\$	-	\$	-	\$	42,900	\$ 42,900	0.00%
1001-10-15101-0005-153385	FIRST SELECTMAN OFFICE EXP	\$	2,467	\$	770	\$ 4,200	\$ 4,200	\$ -	\$	-	\$	-	\$	4,200	\$ -	0.00%
1001-10-15101-0005-153579	FIRST SELECTMAN VEHICLE FUEL	\$	1,917	\$	1,144	\$ 882	\$ 2,669	\$ -	\$	-	\$	-	\$	2,669	\$ 1,787	202.61%
1001-10-15101-0005-153580	FIRST SELECTMAN VEHICLE EXP	\$	269	\$	-	\$ 250	\$ 250	\$ -	\$	-	\$	-	\$	250	\$ -	0.00%
	TOTAL FIRST SELECTMAN	\$	215,775	\$	112,333	\$ 228,227	\$ 272,914	\$ -	\$	-	\$		\$	272,914	\$ 44,687	19.58%
TOWN ATTORNEY	Dept 0007															
1001-10-15101-0007-150100	GENERAL & SPECIAL COUNSEL, INCLUDING LITIGATION	\$	233,776	\$	126,299	\$ 280,000	\$ 280,000	\$ -	\$	-	\$	-	\$	280,000	\$ -	0.00%
1001-10-15101-0007-153385	TOWN ATTORNEY OFFICE EXPENSE	\$	-	\$	-	\$ 500	\$ 500	\$ -	\$	-	\$	-	\$	500	\$ -	0.00%
	TOTAL TOWN ATTORNEY	\$	233,776	\$	126,299	\$ 280,500	\$ 280,500	\$ -	\$	-	\$	-	\$	280,500	\$ -	0.00%
TOWN COUNCIL:	Dept 0010															
1001-10-15101-0010-150021	TOWN COUNCIL CLERK	\$	3,900	\$	-	\$ 3,900	\$ 3,900	\$ -	\$	-	\$	-	\$	3,900	\$ -	0.00%
1001-10-15101-0010-153385	TOWN COUNCIL OFFICE EXPENSE	\$	625	\$	-	\$ 800	\$ 800	\$ -	\$	-	\$	-	\$	800	\$ -	0.00%
	TOTAL TOWN COUNCIL	\$	4,525	\$	-	\$ 4,700	\$ 4,700	\$ -	\$	-	\$		\$	4,700	\$ -	0.00%
BOARD OF FINANCE:	Dept 0020															
1001-10-15101-0020-150021	BOARD OF FINANCE CLERK	\$	-	\$	-	\$ 1,190	\$ 1,190	\$ -	\$	-	\$	-	\$	1,190	\$ -	0.00%
1001-10-15101-0020-150200	BOARD OF FINANCE AUDIT EXPENSE	\$	60,000	\$	51,035	\$ 51,035	\$ 86,700	\$ (34,680)	\$	-	\$	(34,680)	\$	52,020	\$ 985	1.93%
1001-10-15101-0020-150205	BOARD OF FINANCE CONTINGENCY	\$	-	\$	-	\$ 275,000	\$ 247,874	\$ -	\$	-	\$	-	\$	247,874	\$ (27,126)	-9.86%
1001-10-15101-0020-153385	BOARD OF FINANCE OFFICE EXP	\$	-	\$	-	\$ 300	\$ 300	\$ -	\$	-	\$	-	\$	300	\$ -	0.00%
	TOTAL BOARD OF FINANCE	\$	60,000	\$	51,035	\$ 327,525	\$ 336,064	\$ (34,680)	\$	-	\$	(34,680)	\$	301,384	\$ (26,141)	-7.98%

### REGISTRARS, TOWN CLERK, TAX COLLECTOR

ACCOUNT	ACCOUNT DESCRIPTION	FIS	SCAL YEAR	FISCAL YEAR		FISCAL YEAR			FIS	CA	L YEAR 2025-2	026				BUD	GET
		2	023-2024	2024-2025		2024-2025				ΑD	DJUSTMENTS				BUDGET AS	CHANG	E FROM
				12/31/24		REVISED		SUBMITTED	FIRST		TOWN		TOTAL	PR	ROPOSED BY THE	2024-25 T	0 2025-26
REGISTRARS OF VOTERS:	Dept 0030		ACTUAL	YTD ACTUAL		BUDGET		BY DEPTS	SELECTMAN		COUNCIL	AD	JUSTMENTS	Т	OWN COUNCIL	\$ CHG	% CHG
1001-10-15101-0030-150001	ROV SALARY ADMIN	\$	47,000	\$ 28,200	\$	56,400	\$	56,400	\$ -	\$	-	\$	-	\$	56,400	\$ -	0.00%
1001-10-15101-0030-150003	ROV SALARY OTHER	\$	27,191	\$ 13,695	\$	27,390	\$	28,000	\$ -	\$	-	\$	-	\$	28,000	\$ 610	2.23%
1001-10-15101-0030-150005	ROV SALARIES PT	\$	-	\$ -	\$	-	\$	6,000	\$ -	\$	-	\$	-	\$	6,000	\$ 6,000	0.00%
1001-10-15101-0030-150021	ROV CLERK	\$	19,690	\$ 32,704	\$	55,750	\$	35,000	\$ -	\$	-	\$	-	\$	35,000	\$ (20,750)	-37.22%
1001-10-15101-0030-153145	ROV EQUIPMENT	\$	-	\$ -	\$	500	\$	1,500	\$ -	\$	-	\$	-	\$	1,500	\$ 1,000	200.00%
1001-10-15101-0030-153385	ROV OFFICE EXPENSE	\$	3,722	\$ 2,491	\$	5,800	\$	6,400	\$ -	\$	-	\$	-	\$	6,400	\$ 600	10.34%
1001-10-15101-0030-153485	ROV R & M EQUIPMENT	\$	3,210	\$ 1,500	\$	3,000	\$	5,100	\$ -	\$	-	\$	-	\$	5,100	\$ 2,100	70.00%
1001-10-15101-0030-153595	ROV VOTING EXPENSE	\$	11,283	\$ 15,256	\$	26,600	\$	18,000	\$ -	\$	-	\$	-	\$	18,000	\$ (8,600)	-32.33%
	TOTAL REGISTRAR OF VOTERS	\$	112,096	\$ 93,845	\$	175,440	\$	156,400	\$ -	\$	-	\$	-	\$	156,400	\$ (19,040)	-10.85%
TOWN CLERK:	Dept 0040																
1001-10-15101-0040-150001	TOWN CLERK SALARY ADMIN	\$	74,005	\$ 37,003	\$	74,005	\$	74,005	\$ -	\$	-	\$	-	\$	74,005	\$ -	0.00%
1001-10-15101-0040-150003	TOWN CLERK SALARY OTHER	\$	86,857	\$ 34,240	\$	91,908	\$	91,452	\$ -	\$	-	\$	-	\$	91,452	\$ (456)	-0.50%
1001-10-15101-0040-150005	TOWN CLERK SALARIES PT	\$	315	\$ 1,149	\$	4,335	\$	4,517	\$ -	\$	-	\$	-	\$	4,517	\$ 182	4.21%
1001-10-15101-0040-150300	TOWN CLERK LAND RECORDS	\$	14,626	\$ 8,768	\$	22,780	\$	22,780	\$ (3,430)	\$	-	\$	(3,430)	) \$	19,350	\$ (3,430)	-15.06%
1001-10-15101-0040-150305	TOWN CLERK VITAL STATISTICS	\$	460	\$ 578	\$	500	\$	500	\$ -	\$	-	\$	-	\$	500	\$ -	0.00%
1001-10-15101-0040-153385	TOWN CLERK OFFICE EXPENSE	\$	4,911	\$ 2,881	\$	3,900	\$	4,400	\$ -	\$	-	\$	-	\$	4,400	\$ 500	12.82%
1001-10-15101-0040-153440	TOWN CLERK PRINTING	\$	1,997	\$ -	\$	2,000	\$	2,000	\$ -	\$	-	\$	-	\$	2,000	\$ -	0.00%
1001-10-15101-0040-153595	TOWN CLERK VOTING EXPENSE	\$	2,527	\$ 1,998	\$	3,000	\$	3,500	\$ -	\$	-	\$	-	\$	3,500	\$ 500	16.67%
	TOTAL TOWN CLERK	\$	185,698	\$ 86,617	\$	202,428	\$	203,155	\$ (3,430)	\$	-	\$	(3,430)	) \$	199,725	\$ (2,703)	-1.34%
TAX COLLECTOR:	Dept 0050																
1001-10-15101-0050-150001	TAX COLL SALARY ADMIN	\$	72,897		· ·	72,897	_	72,897		\$	-	\$	-	\$	72,897	 -	0.00%
1001-10-15101-0050-150003	TAX COLL SALARY OTHER	\$	65,653	\$ 34,007	_	67,643	-	69,659	•	\$	-	\$	-	\$	69,659	2,016	2.98%
1001-10-15101-0050-150005	TAX COLL SALARIES PT	\$	19,994	\$ 9,982		26,933	_	27,779	•	\$	-	\$	-	\$	27,779	\$ 846	3.14%
1001-10-15101-0050-153385	TAX COLL OFFICE EXPENSE	\$	44,606	\$ 12,128	_	51,150	_	55,344		_	-	\$	(600)	_	54,744	\$ 3,594	7.03%
	TOTAL TAX COLLECTOR	\$	203,149	\$ 93,065	\$	218,623	\$	225,679	\$ (600)	\$	-	\$	(600)	) \$	225,079	\$ 6,456	2.95%

### TREASURER, BOARDS & COMMISSIONS, SENIOR CENTER, ECONOMIC DEVELOPMENT

ACCOUNT	ACCOUNT DESCRIPTION	FIS	CAL YEAR	FISCAL YEAR		FISCAL YEAR			F	ISCA	L YEAR 2025-	2026				BUD	SET
		20	023-2024	2024-2025		2024-2025				Αſ	JUSTMENTS				BUDGET AS	CHANGE	FROM
				12/31/24		REVISED		SUBMITTED	FIRST		TOWN		TOTAL	PRO	OPOSED BY THE	2024-25 TC	2025-26
TREASURER:	Dept 0060		ACTUAL	YTD ACTUAL		BUDGET		BY DEPTS	SELECTMAN		COUNCIL	AD	JUSTMENTS	TC	OWN COUNCIL	\$ CHG	% CHG
1001-10-15101-0060-150001	TREASURY SALARY ADMIN	\$	12,365	\$ 6,183	\$	12,365	\$	12,365	\$ -	\$	-	\$	-	\$	12,365	\$ -	0.00%
1001-10-15101-0060-153385	TREASURY OFFICE EXPENSE	\$	-	\$ -	\$	1,150	\$	1,150	\$ -	\$	-	\$	-	\$	1,150	\$ -	0.00%
	TOTAL TREASURER	\$	12,365	\$ 6,183	\$	13,515	\$	13,515	\$ -	\$	-	\$	-	\$	13,515	\$ -	0.00%
BOARDS & COMMISSIONS:	Dept 0070																
1001-10-15101-0070-150405	B&C BOARD OF ASSESS APPEALS	\$	783	\$ 133	\$	5,000	\$	5,000	\$ -	\$	-	\$	-	\$	5,000	\$ -	0.00%
1001-10-15101-0070-150410	B&C CONSERVATION COMMISSION	\$	222	\$ -	\$	520	\$	600	\$ -	\$	-	\$	-	\$	600	\$ 80	15.38%
1001-10-15101-0070-150411	B&C EDC	\$	-	\$ -	\$	150	\$	-	\$ -	\$	-	\$	-	\$	-	\$ (150)	-100.00%
1001-10-15101-0070-150420	B&C FARMER'S MARKET	\$	400	\$ -	\$	3,000	\$	3,000	\$ -	\$	-	\$	-	\$	3,000	\$ -	0.00%
1001-10-15101-0070-150425	B&C HISTORIC DISTRICT	\$	65	\$ -	\$	400	\$	500	\$ -	\$	-	\$	-	\$	500	\$ 100	25.00%
1001-10-15101-0070-150430	B&C INLAND/WETLAND COMM	\$	437	\$ 7,140	\$	1,000	\$	1,000	\$ -	\$	-	\$	-	\$	1,000	\$ -	0.00%
1001-10-15101-0070-150434	B&C PENSION COMMITTEE	\$	-	\$ -	\$	-	\$	-	\$ -	\$	-	\$	-	\$	-	\$ -	0.00%
1001-10-15101-0070-150435	B&C PLANNING &ZONING	\$	901	\$ -	\$	1,250	\$	1,250	\$ -	\$	-	\$	-	\$	1,250	\$ -	0.00%
1001-10-15101-0070-150440	B&C ZONING BOARD OF APPEALS	\$	90	\$ -	\$	250	\$	250	\$ -	\$	-	\$	-	\$	250	\$ -	0.00%
1001-10-15101-0070-150442	B&C YOUTH COMMISSION	\$	-	\$ -	\$	1,500	\$	500	\$ -	\$	-	\$	-	\$	500	\$ (1,000)	-66.67%
	TOTAL BOARDS AND COMMISSIONS	\$	2,898	\$ 7,273	\$	13,070	\$	12,600	\$ -	\$	-	\$	-	\$	12,600	\$ (470)	-3.60%
SENIOR CENTER:	Dept 0080																
1001-10-15101-0080-150001	SR CTR SALARY ADMIN	\$	73,505	\$ 40,332	\$	75,749	\$	78,121	\$ -	\$	-	\$	-	\$	78,121	\$ 2,372	3.13%
1001-10-15101-0080-150003	SR CTR SALARY OTHER	\$	87,199	\$ 39,784	\$	90,785	\$	87,608	\$ -	\$	-	\$	-	\$	87,608	\$ (3,177)	-3.50%
1001-10-15101-0080-150005	SR CTR SALARIES PT	\$	57,227	\$ 30,762	\$	66,819	\$	69,809	\$ -	\$	-	\$	-	\$	69,809	\$ 2,989	4.47%
1001-10-15101-0080-150500	SR CTR NUTRITION	\$	8,497	\$ 3,323	\$	8,800	\$	10,300	\$ -	\$	-	\$	-	\$	10,300	\$ 1,500	17.05%
1001-10-15101-0080-153385	SR CTR OFFICE EXPENSE	\$	2,166	\$ 1,093	\$	3,750	\$	5,150	\$ -	\$	-	\$	-	\$	5,150	\$ 1,400	37.33%
1001-10-15101-0080-153390	SR CTR OPERATING EXPENSE	\$	3,069	\$ 1,129	\$	8,901	\$	9,400	\$ -	\$	-	\$	-	\$	9,400	\$ 499	5.61%
1001-10-15101-0080-153485	SR CTR R & M EQUIPMENT	\$	15,215	\$ 1,613	\$	19,448	\$	12,687	\$ -	\$	-	\$	-	\$	12,687	\$ (6,761)	-34.76%
1001-10-15101-0080-153563	SR CTR ELECTRIC	\$	14,978	\$ 9,402	\$	15,558	\$	15,728	\$ -	\$	-	\$	-	\$	15,728	\$ 170	1.09%
1001-10-15101-0080-153564	SR CTR HEAT	\$	8,470	\$ 3,136	\$	10,000	\$	10,000	\$ -	\$	-	\$	-	\$	10,000	\$ -	0.00%
1001-10-15101-0080-153565	SR CTR-UTILITIES OTHER	\$	5,555	\$ 2,697	\$	6,851	\$	7,455	\$ -	\$	-	\$	-	\$	7,455	\$ 604	8.82%
1001-10-15101-0080-153579	SR CTR VEHICLE FUEL	\$	11,003	\$ 6,896	\$	9,000	\$	16,224	\$ (10,000	O) \$	-	\$	(10,000)	) \$	6,224	\$ (2,776)	-30.84%
1001-10-15101-0080-153580	SR CTR VEHICLE EXPENSE	\$	1,125	\$ 864	\$	4,000	\$	5,000	\$ -	\$	-	\$	-	\$	5,000	\$ 1,000	25.00%
	TOTAL SENIOR CENTER	\$	288,010	\$ 141,029	\$	319,661	\$	327,482	\$ (10,000	0) \$	-	\$	(10,000)	) \$	317,482	\$ (2,179)	-0.68%
ECONOMIC DEVELOPMENT	Dept 0090	I			١.		L.			-		١.		1.			
1001-10-15101-0090-150001	ECONOMIC DEVELOPMENT DEPT SALARY ADMIN	\$	109,904	\$ 56,923	\$	114,000	\$	114,100	\$ -	\$	-	\$	-	\$	114,100	\$ 100	0.09%
1001-10-15101-0090-150005	ECONOMIC DEVELOPMENT DEPT SALARY PT	\$	4,388	\$ 12,115	\$	25,350	\$	-	\$ -	\$	-	\$	-	\$	-	\$ (25,350)	-100.00%
1001-10-15101-0090-150550	ECONOMIC DEVELOPMENT DEPT MARKETING & DEV	\$	8,050	\$ 4,677	\$	10,200	\$	10,400	\$ -	\$	-	\$	-	\$	10,400	\$ 200	1.96%
1001-10-15101-0090-153385	ECONOMIC DEVELOPMENT DEPT OFFICE EXPENSE	\$	450	\$ 370	\$	450	\$	450	\$ -	\$	-	\$	-	\$	450	\$ -	0.00%
	TOTAL ECONOMIC AND DEVELOPMENT DEPT	\$	122,791	\$ 74,086	\$	150,000	\$	124,950	\$ -	\$	-	\$	-	\$	124,950	\$ (25,050)	-16.70%

# HUMAN RESOURCES, FINANCE, INFORMATION TECHNOLOGY, ASSESSOR

ACCOUNT	ACCOUNT DESCRIPTION	FISCAL YEAR	FISCAL YEAR	FISCAL YEAR		FISC	CAL YEAR 2025-	2026	•	BU	JDGET
		2023-2024	2024-2025	2024-2025			ADJUSTMENTS		BUDGET AS	CHAN	GE FROM
			12/31/24	REVISED	SUBMITTED	FIRST	TOWN	TOTAL	PROPOSED BY THE	2024-25	TO 2025-26
HUMAN RESOURCES:	Dept 0110	ACTUAL	YTD ACTUAL	BUDGET	BY DEPTS	SELECTMAN	COUNCIL	ADJUSTMENTS	TOWN COUNCIL	\$ CHG	% CHG
1001-10-15101-0110-150001	HR SALARY ADMIN	\$ 106,344	\$ 54,931	\$ 110,000	\$ 110,100	\$ -	\$ -	\$ -	\$ 110,100	\$ 100	0.09%
1001-10-15101-0110-150003	HR SALARY OTHER	\$ 34,860	\$ 17,813	\$ 37,055	\$ 37,055	\$ -	\$ -	\$ -	\$ 37,055	\$ -	0.00%
1001-10-15101-0110-150600	HR EDUCATION	\$ 4,520	\$ 6,320	\$ 7,500	\$ 9,500	\$ -	\$ -	\$ -	\$ 9,500	\$ 2,000	26.67%
1001-10-15101-0110-150610	HR SAFETY COMMITTEE	\$ 5,290	\$ 1,488	\$ 2,500	\$ 12,340	\$ -	\$ -	\$ -	\$ 12,340	\$ 9,84	393.60%
1001-10-15101-0110-150620	HR WAGE ADJUSTMENTS	\$ 110,000	\$ 10,000	\$ 174,315	\$ 595,133	\$ -	\$ -	\$ -	\$ 595,133	\$ 420,81	8 241.41%
1001-10-15101-0110-150630	HR INSURANCE	\$ 3,184,845	\$ 2,437,521	\$ 3,772,680	\$ 4,043,628	\$ -	\$ -	\$ -	\$ 4,043,628	\$ 270,94	7.18%
1001-10-15101-0110-150640	HR UNEMPLOYMENT COMPENSATION	\$ 3,788	\$ -	\$ 5,000	\$ 5,000	\$ -	\$ -	\$ -	\$ 5,000	\$ -	0.00%
1001-10-15101-0110-150650	HR FICA & MEDICARE ER TAXES	\$ 862,406	\$ 447,817	\$ 939,978	\$ 954,983	\$ -	\$ -	\$ -	\$ 954,983	\$ 15,00	5 1.60%
1001-10-15101-0110-150690	HR LOSS CONTROL	\$ 27,505	\$ 13,122	\$ 27,230	\$ 29,900	\$ -	\$ -	\$ -	\$ 29,900	\$ 2,670	9.81%
1001-10-15101-0110-153075	HR CONTRACTED SERVICES	\$ 20,000	\$ -	\$ 22,000	\$ 20,000	\$ -	\$ -	\$ -	\$ 20,000	\$ (2,000	9.09%
1001-10-15101-0110-153385	HR OFFICE EXPENSE	\$ 1,935	\$ 1,350	\$ 1,400	\$ 2,200	\$ (800)	\$ -	\$ (800	\$ 1,400	\$ -	0.00%
1001-10-15101-0110-153409	HR OPEB	\$ 101,767	\$ -	\$ 104,435	\$ 88,176	\$ -	\$ -	\$ -	\$ 88,176	\$ (16,25	9) -15.57%
1001-10-15101-0110-153410	HR RETIREMENT PLANS	\$ 311,344	\$ 67.730	\$ 343,323	\$ 283,589	\$ -	Š -	\$ -	\$ 283,589		
1001-10-15101-0110-153415	HR PERSONNEL ADMINISTRATION	\$ 2,045	\$ 220	\$ 1,000	\$ 5,000	\$ -	\$ -	\$ -	\$ 5,000	\$ 4,000	
1001-10-15101-0110-153430	HR POLICE DISABILITY	\$ 56,799	\$ 28,962	\$ 65,000	\$ 65,000	\$ (7,000)	š -	\$ (7,000		, , , , , ,	
1001-10-15101-0110-153005	HR ADMINISTRATION CHARGEBACK	\$ (5,560)	\$ (2,780)	\$ (5,560	\$ (5,560)		Š -	\$ -	\$ (5,560	s -	0.00%
	TOTAL HUMAN RESOURCES	\$ 4,827,889	\$ 3,084,494	\$ 5,607,856	\$ 6,256,043		\$ -	\$ (7,800		\$ 640,38	
		,,,,,,,,,,,,,,,,,,,,,,,,,,,,,,,,,,,,,,,	7 5,55 1,15 1	, ,,,,,,,,,	7 0,200,010	+ (1,222)	*	7 (1)222	, , , , , , , , , , ,	7 010,000	
FINANCE:	Dept 0120										
1001-10-15101-0120-150001	FINANCE SALARY ADMIN	\$ 58,843	\$ 45,645	\$ 60,900	\$ 61,025	Ś -	\$ -	\$ -	\$ 61,025	\$ 12	5 0.21%
1001-10-15101-0120-150003	FINANCE SALARY OTHER	\$ 286,628	\$ 158,515	\$ 313,576	\$ 314,779		\$ -	\$ -	\$ 314,779	\$ 1,20	3 0.38%
1001-10-15101-0120-150005	FINANCE SALARY-PT	\$ 27,289	\$ -	\$ 25,857	\$ 25,857	\$ -	Š -	\$ -	\$ 25,857	\$ -	0.00%
1001-10-15101-0120-150700	FINANCE BANK EXPENSE	\$ 105	\$ 63	\$ 900	\$ 900	s -	s -	\$ -	\$ 900	s -	0.00%
1001-10-15101-0120-153005	FINANCE WMNR ADMIN CHGBK	\$ (36,050)	\$ (18,025)	\$ (36,050	\$ (36,050)	7	š -	\$ -	\$ (36,050	š -	0.00%
1001-10-15101-0120-153385	FINANCE OFFICE EXPENSE	\$ 8.076	\$ 2.719	\$ 10.100	\$ 10.420	š -	š -	\$ -	\$ 10.420	\$ 320	
	TOTAL FINANCE	\$ 344,891	\$ 188,916	\$ 375,283	\$ 376,931	š -	\$ -	\$ -	\$ 376,931	\$ 1.64	
		, , , , , , , , , , , , , , , , , , , ,			, , , , , ,		•		,		
INFORMATION TECH:	Dept 0125										
1001-10-15101-0125-150001	IT SALARY ADMIN	\$ -	\$ -	\$ -	\$ -	Ś -	Ś -	\$ -	s -	Ś -	0.00%
1001-10-15101-0125-150003	IT SALARY OTHER	\$ 395,479	\$ 181,865	\$ 415,328	\$ 506,054	\$ -	Š -	\$ -	\$ 506,054	\$ 90,72	6 21.84%
1001-10-15101-0125-150750	IT AUDIO/VISUAL	\$ 131	\$ -	\$ 1,000	\$ 1,000	\$ -	\$ -	\$ -	\$ 1,000	\$ -	0.00%
1001-10-15101-0125-150752	IT REPAIRS	\$ 16,149	\$ 15,655	\$ 17,750	\$ 17,750	s -	s -	\$ -	\$ 17,750	s -	0.00%
1001-10-15101-0125-150753	IT MUNIS	\$ 72,774	\$ -	\$ 68,900	\$ 76,000	\$ -	š -	\$ -	\$ 76,000	\$ 7,10	
1001-10-15101-0125-150754	IT WIDE AREA NETWORK	\$ 32,969	\$ 2,694	\$ 46,000	\$ 46,000	Š -	š -	\$ -	\$ 46,000	\$ -	0.00%
1001-10-15101-0125-153060	IT COMMUNICATIONS	\$ 118,823	\$ 84,764	\$ 114,897	\$ 139,600	\$ -	š -	\$ -	\$ 139,600	\$ 24,70	
1001-10-15101-0125-153075	IT CONTRACTED SERVICES	\$ 77,491	\$ 50,145	\$ 87,186	\$ 164,327	7	š -	\$ -	\$ 164,327	\$ 77,14	
1001-10-15101-0125-153385	IT OFFICE EXPENSE	\$ 41	\$ 238	\$ 1,000	\$ 1,000	7	\$ -	\$ -	\$ 1,000	\$ -	0.00%
1001-10-15101-0125-153594	IT CAPITAL	\$ 6,732	\$ 6,863	\$ 7,500	\$ 7,500	·	Š -	\$ -	\$ 7,500	\$ -	0.00%
1001 10 15101 0125 15555 .	TOTAL IT	\$ 720,590	\$ 342,223	\$ 759.561	\$ 959.231		\$ -	\$ -	\$ 959,231	\$ 199,67	
	TO THE IT	, 120,050	ÿ 0.2,220	7 755,502	Ų 303) <u>1</u> 01	Ť	*	Ť	¥ 353)251	Ų 155,671	
ASSESSOR:	Dept 0130										
1001-10-15101-0130-150001	ASSESSOR SALARY ADMIN	\$ 87,419	\$ 54,114	\$ 108,250	\$ 111,620	\$ -	\$ -	\$ -	\$ 111,620	\$ 3,370	3.11%
1001-10-15101-0130-150003	ASSESSOR SALARY OTHER	\$ 154,295	\$ 75,409	\$ 159,531	\$ 159,532		\$ -	\$ -	\$ 159,532	\$	
1001-10-15101-0130-153065	ASSESSOR CONSULTANT FEES	\$ -	\$ -	\$ 5,000	\$ 5,000	\$ -	\$ -	\$ -	\$ 5,000	\$ -	0.00%
1001-10-15101-0130-153385	ASSESSOR OFFICE EXPENSE	\$ 14,612	\$ 4,977	\$ 15,980	\$ 14,195	\$ (1,065)	\$ -	\$ (1,065			
1001-10-15101-0130-153579	ASSESSOR VEHICLE FUEL	\$ 43	\$ -	\$ 200	\$ 200		\$ -	\$ -	\$ 200		0.00%
1001-10-15101-0130-153580	ASSESSOR VEHICLE EXPENSE	\$ -	\$ -	\$ 500	\$ 500		\$ -	\$ -	\$ 500		0.00%
	TOTAL ASSESSORS	\$ 256,369	\$ 134,500	\$ 289.461	•	\$ (1,065)	š -	\$ (1,065			

### BUILDING, PLANNING & ZONING, FACILITY MAINTENANCE, COMMUNITY CENTER SITE

ACCOUNT	ACCOUNT DESCRIPTION	FIS	SCAL YEAR	FISCAL YE	AR	FISCAL YEAR			FIS	CAL	YEAR 2025-2	2026		•		BUDO	SET
		2	023-2024	2024-202	5	2024-2025				AD.	JUSTMENTS			BUDGET AS		CHANGE	FROM
				12/31/24	1	REVISED		SUBMITTED	FIRST		TOWN		TOTAL	PROPOSED BY THE		0	
BUILDING:	Dept 0150		ACTUAL	YTD ACTU	AL	BUDGET		BY DEPTS	SELECTMAN		COUNCIL	ADJU	JSTMENTS	TOWN COUNCIL		\$ CHG	% CHG
1001-10-15101-0150-150001	BUILDING SALARY ADMIN	\$	97,563	\$ 50	,214	\$ 100,541	\$	103,557	\$ -	\$	-	\$	-	\$ 103,557	\$	3,016	3.00%
1001-10-15101-0150-150003	BUILDING SALARY OTHER	\$	92,922	\$ 54	,745	\$ 117,345	\$	117,349	\$ -	\$	-	\$	-	\$ 117,349	\$	4	0.00%
1001-10-15101-0150-153385	BUILDING OFFICE EXPENSE	\$	1,991	\$	259	\$ 3,300	\$	3,300	\$ -	\$	-	\$	-	\$ 3,300	\$	-	0.00%
1001-10-15101-0150-153579	BUILDING VEHICLE FUEL	\$	1,284	\$	657	\$ 1,241	\$	1,134	\$ -	\$	-	\$	-	\$ 1,134	\$	(107)	-8.62%
1001-10-15101-0150-153580	BUILDING VEHICLE EXPENSE	\$	67	\$	322	\$ 900	\$	900	\$ -	\$	-	\$	-	\$ 900	\$	-	0.00%
	TOTAL BUILDING	\$	193,827	\$ 106	,197	\$ 223,327	\$	226,241	\$ -	\$	-	\$	-	\$ 226,241	\$	2,914	1.30%
PLANNING & ZONING:	Dept 0155																
1001-10-15101-0155-150001	P&Z SALARY ADMIN	\$	85,901		,870	\$ 97,850		100,786	\$ -	\$	-	\$	-	\$ 100,786	\$	2,936	3.00%
1001-10-15101-0155-150003	P&Z SALARY OTHER	\$	184,482	\$ 122	_	\$ 258,416	•	259,011	\$ -	\$	-	\$	-	\$ 259,011	\$	595	0.23%
1001-10-15101-0155-153385	P&Z OFFICE EXPENSE	\$	15,687	\$ 7	,355	\$ 16,800		43,950	\$ (20,000)	\$	-	\$	(20,000)	\$ 23,950	\$	7,150	42.56%
1001-10-15101-0155-153579	P&Z VEHICLE FUEL	\$	-	\$	-	\$ 928	\$	857	\$ -	\$	-	\$	-	\$ 857	\$	(71)	-7.65%
1001-10-15101-0155-153580	P&Z VEHICLE EXPENSE	\$	632	\$	-	\$ 1,000	\$	1,000	\$ -	\$	-	\$	-	\$ 1,000	\$	-	0.00%
	PLANNING & ZONING	\$	286,703	\$ 178	,811	\$ 374,994	\$	405,604	\$ (20,000)	\$	-	\$	(20,000)	\$ 385,604	\$	10,610	2.83%
FACILITY MAINTENANCE:	Dept 0160																
1001-10-15101-0160-150003	FAC MAINT SALARY OTHER	\$	72,788		,,,,,,	\$ 104,144	\$	103,919	\$ -	\$	-	\$	-	\$ 103,919	-	(225)	-0.22%
1001-10-15101-0160-150015	FAC MAINT SALARY OVERTIME	\$	5,261	\$ 2	,791	\$ 10,622		10,622	\$ -	\$	-	\$	-	\$ 10,622	-	-	0.00%
1001-10-15101-0160-151040	FAC MAINT WATER	\$	2,822		,	\$ 4,700		4,700	\$ -	\$	-	\$	-	\$ 4,700		-	0.00%
1001-10-15101-0160-153075	FAC MAINT CONTRACTED SVCS	\$	167,804	\$ 61	, -	\$ 175,475	\$	153,346	\$ -	\$	-	\$	-	\$ 153,346		(22,129)	-12.61%
1001-10-15101-0160-153145	FAC MAINT EQUIPMENT	\$	-	\$		\$ 500	\$	500	\$ -	\$	-	\$	-	\$ 500	\$	-	0.00%
1001-10-15101-0160-153390	FAC MAINT OPERATING EXPENSE	\$	,	-	,	\$ 43,020		44,206	\$ 2,200	-	-	\$	2,200	\$ 46,406		3,386	7.87%
1001-10-15101-0160-153563	FAC MAINT ELECTRIC	\$	,	-	,	\$ 110,059		118,000	\$ -	\$	-	\$	-	\$ 118,000	-	7,941	7.22%
1001-10-15101-0160-153564	FAC MAINT HEAT	\$	44,994	•	,	\$ 63,160	\$	56,670	\$ -	\$	-	\$	-	\$ 56,670	\$	(6,490)	-10.28%
1001-10-15101-0160-153594	FAC MAINT CAPITAL	\$	93,912		,499	\$ 69,915	\$	-	\$ -	\$	-	\$	-	\$ -	\$	(69,915)	-100.00%
	TOTAL FACILITY MAINTENANCE	\$	547,566	\$ 292	,282	\$ 581,595	\$	491,963	\$ 2,200	\$	-	\$	2,200	\$ 494,163	\$	(87,432)	-15.03%
COMMUNITY CENTER SITE	Dept 0161									١.					L.		
1001-10-15101-0161-150003	COMMUNITY CTR SITE SALARY OTHER	\$	-	\$		\$ -	١.		\$ -	\$	-	\$	-	\$ -	\$	-	0.00%
1001-10-15101-0161-151040	COMMUNITY CTR SITE WATER	\$	-	Ş		\$ 7,000	\$	7,500	\$ -	\$	-	\$	-	\$ 7,500		500	7.14%
1001-10-15101-0161-151075	COMMUNITY CTR SITE CONTRACTED SERVICES	\$	-	\$ 1	,100	\$ 55,000	\$	55,534	\$ -	\$	-	\$	-	\$ 55,534	-	534	0.97%
1001-10-15101-0161-153145	COMMUNITY CTR SITE EQUIPMENT	\$	-	\$	-	\$ 4,000	\$	3,500	\$ -	\$	-	\$	-	\$ 3,500	-	(500)	-12.50%
1001-10-15101-0161-153390	COMMUNITY CTR SITE OPERATING EXPENSE	\$	-	\$	-	\$ 6,000	\$	6,200	\$ -	\$	-	\$	-	\$ 6,200	\$	200	3.33%
1001-10-15101-0161-153563	COMMUNITY CTR SITE ELECTRIC	\$	-	\$	-	\$ 7,000	\$	7,000	\$ -	\$	-	\$	-	\$ 7,000		-	0.00%
1001-10-15101-0161-153564	COMMUNITY CTR SITE HEAT	\$	-	\$	-	\$ 46,000	\$	49,114	\$ -	\$	-	\$	-	\$ 49,114		3,114	6.77%
1001-10-15101-0161-153579	COMMUNITY CTR SITE VEHICLE FUEL	\$	-	\$	-	\$ -	\$	-	\$ -	\$	-	\$	-	\$ -	\$	-	0.00%
1001-10-15101-0161-153594	COMMUNITY CTR SITE CAPITAL	\$	-	\$	-	\$ -	\$	-	\$ -	\$	-	\$	-	\$ -	\$	-	0.00%
	TOTAL COMMUNITY CENTER SITE:	\$	-	\$ 1,10	0.00	\$ 125,000.00	\$	128,848.00	\$ -	\$	-	\$	-	\$ 128,848	\$	3,848	3.08%

### SPECIAL PROGRAMS, REGIONAL PROGRAMS

ACCOUNT	ACCOUNT DESCRIPTION	F	ISCAL YEAR	FISCAL Y	YEAR	FISCAL YEAR			FIS	CAL Y	EAR 2025-2	2026				BUD	GET
			2023-2024	2024-2	2025	2024-2025				ADJU	ISTMENTS			BUDGET AS		CHANG	E FROM
				12/31/	/24	REVISED	9	SUBMITTED	FIRST		TOWN	1	TOTAL	PROPOSED BY	ГНЕ	(	0
SPECIAL PROGRAMS:	Dept 0200		ACTUAL	YTD ACT	TUAL	BUDGET		BY DEPTS	SELECTMAN	C	OUNCIL	ADJU	JSTMENTS	TOWN COUN	CIL	\$ CHG	% CHG
1001-10-15101-0200-151210	SP C-MED COMMUN CONT	\$	94,122	\$	99,036	\$ 98,536	\$	104,600	\$ -	\$	-	\$	-	\$ 104	600	\$ 6,064	6.15%
1001-10-15101-0200-151240	SP MEMORIAL DAY PARADE	\$	-	\$	-	\$ 3,000	\$	3,000	\$ -	\$	-	\$	-	\$ 3	000	\$ -	0.00%
1001-10-15101-0200-151270	SP VOL FIRE TAX INCENTIVE	\$	49,924	\$	49,418	\$ 55,000	\$	55,000	\$ (5,000)	\$	-	\$	(5,000)	\$ 50,	000	\$ (5,000)	-9.09%
1001-10-15101-0200-151280	SP CENTER FOR FAMILY JUSTICE	\$	-	\$	-	\$ 10,000	\$	10,000	\$ -	\$	-	\$	-	\$ 10	000	\$ -	0.00%
	TOTAL SPECIAL PROGRAMS	\$	144,045	\$ 1	148,454	\$ 166,536	\$	172,600	\$ (5,000)	\$	-	\$	(5,000)	\$ 167	600	\$ 1,064	0.64%
REGIONAL PROGRAMS:	Dept 0250																
1001-10-15101-0250-151300	RP CT CONF OF MUNICIPALITIES	\$	12,053	\$	12,053	\$ 12,053	\$	12,053	\$ -	\$	-	\$	-	\$ 12,	053	\$ -	0.00%
1001-10-15101-0250-151310	RP CT SMALL TOWN	\$	1,275	\$	-	\$ 1,275	\$	1,275	\$ -	\$	-	\$	-	\$ 1,	275	\$ -	0.00%
1001-10-15101-0250-151320	RP LAKE ZOAR AUTHORITY	\$	28,327	\$	28,327	\$ 28,327	\$	35,200	\$ (6,200)	\$	-	\$	(6,200)	\$ 29	000	\$ 673	2.38%
1001-10-15101-0250-151330	RP REGIONAL COUNCIL OF GOVERNMENT	\$	8,876	\$	8,876	\$ 8,876	\$	8,876	\$ -	\$	-	\$	-	\$ 8,	876	\$ -	0.00%
1001-10-15101-0250-151340	RP SOUTHWEST CONSERVATION DISTRICT	\$	1,500	\$	1,500	\$ 1,500	\$	1,500	\$ -	\$	-	\$	-	\$ 1,	500	\$ -	0.00%
1001-10-15101-0250-151350	RP PROBATE COURT	\$	5,682	\$	6,021	\$ 6,021	\$	6,533	\$ -	\$	-	\$	-	\$ 6,	533	\$ 512	8.50%
	TOTAL REGIONAL PROGRAMS	\$	57,713	\$	56,777	\$ 58,052	\$	65,437	\$ (6,200)	\$	-	\$	(6,200)	\$ 59,	237	\$ 1,185	2.04%
	TOTAL GENERAL GOVERNMENT	\$	8,820,676	\$ 5,3	325,520	\$ 10,495,354	\$	11,331,902	\$ (86,575)	\$	-	\$	(86,575)	\$ 11,245	327	\$ 749,973	7.15%

### POLICE - ADMINISTRATION, PERSONNEL, OPERATIONS

ACCOUNT	ACCOUNT DESCRIPTION	FI	SCAL YEAR	FISCAL YEAR	FISCAL YEAR			FISC	AL YEAR	2025-2	2026				BUD	GET
		2	2023-2024	2024-2025	2024-2025			A	DJUSTM	ENTS				BUDGET AS	CHANG	E FROM
PUBLIC SAFETY	DEPTS 0300 - 0460			12/31/24	REVISED	SUBMITTED	FIF	RST	TOW	/N		TOTAL	PRC	POSED BY THE		0
POLICE ADMIN:	Dept 0300		ACTUAL	YTD ACTUAL	BUDGET	BY DEPTS	SELEC	TMAN	COUN	CIL	ADJ	USTMENTS	TC	WN COUNCIL	\$ CHG	% CHG
1001-10-15103-0300-150001	POL SALARY ADMIN	\$	136,187	\$ 72,767	\$ 146,515	\$ 146,515	\$	-	\$	-	\$	-	\$	146,515	\$ -	0.00%
1001-10-15103-0300-150003	POL SALARY OTHER	\$	300,063	\$ 152,731	\$ 329,251	\$ 330,474	\$	- 1	\$	-	\$	-	\$	330,474	\$ 1,223	0.37%
1001-10-15103-0300-153385	POL OFFICE-EXPENSE	\$	11,488	\$ 2,178	\$ 11,700	\$ 11,800	\$	- 1	\$	-	\$	-	\$	11,800	\$ 100	0.85%
	TOTAL POLICE ADMINISTRATION	\$	447,739	\$ 227,676	\$ 487,466	\$ 488,789	\$	-	\$	-	\$	-	\$	488,789	\$ 1,323	0.27%
POLICE PERSONNEL:	Dept 0305															
1001-10-15103-0305-150007	POL SALARY UNIFORM	\$	3,490,502	\$ 1,711,618	\$ 3,750,176	\$ 3,759,291	\$	-	\$	-	\$	-	\$	3,759,291	\$ 9,115	0.24%
1001-10-15103-0305-150009	POL SALARY DISPATCHER	\$	428,073	\$ 223,791	\$ 558,413	\$ 554,985	\$	-	\$	-	\$	-	\$	554,985	\$ (3,428)	-0.61%
1001-10-15103-0305-150011	POL SALARY AUXILLARY STAFF	\$	28,874	\$ 12,634	\$ 35,754	\$ 33,202	\$	-	\$	-	\$	-	\$	33,202	\$ (2,552)	-7.14%
1001-10-15103-0305-150013	POL SALARY HOLIDAY	\$	176,766	\$ 83,894	\$ 189,776	\$ 211,637	\$	-	\$	-	\$	-	\$	211,637	\$ 21,861	11.52%
1001-10-15103-0305-150015	POL SALARY OVERTIME	\$	275,984	\$ 132,483	\$ 358,129	\$ 415,848	\$	(15,848)	\$	-	\$	(15,848)	\$	400,000	\$ 41,871	11.69%
1001-10-15103-0305-150017	POL SALARY O/T TACTICAL	\$	43,578	\$ 26,190	\$ 52,796	\$ 56,096	\$	-	\$	-	\$	-	\$	56,096	\$ 3,300	6.25%
1001-10-15103-0305-151500	POL UNIFORM ALLOWANCE	\$	66,185	\$ 17,300	\$ 69,518	\$ 78,014	\$	-	\$	-	\$	-	\$	78,014	\$ 8,496	12.22%
1001-10-15103-0305-153410	POL PENSION	\$	964,619	\$ 530,577	\$ 1,113,085	\$ 1,191,503	\$	-	\$	-	\$	-	\$	1,191,503	\$ 78,418	7.05%
	TOTAL POLICE PERSONNEL	\$	5,474,582	\$ 2,738,486	\$ 6,127,647	\$ 6,300,577	\$	(15,848)	\$	-	\$	(15,848)	\$	6,284,729	\$ 157,082	2.56%
POLICE OPERATIONS:	Dept 0310															
1001-10-15103-0310-151505	POL SAFETY EQUIPMENT	\$	41,684	\$ 8,689	\$ 38,813	\$ 39,213	\$	-	\$	-	\$	-	\$	39,213	\$ 400	1.03%
1001-10-15103-0310-151510	POL NEW POLICE CARS	\$	93,044	\$ -	\$ 93,763	\$ 193,350	\$	(193,350)	\$	-	\$	(193,350)	\$	-	\$ (93,763)	-100.00%
1001-10-15103-0310-151516	POL TRAINING	\$	33,586	\$ 14,946	\$ 32,500	\$ 38,900	\$	-	\$	-	\$	-	\$	38,900	\$ 6,400	19.69%
1001-10-15103-0310-151520	POL AUDIO/VISUAL	\$	2,428	\$ 307	\$ 2,200	\$ 2,200	\$	-	\$	-	\$	-	\$	2,200	\$ -	0.00%
1001-10-15103-0310-151525	POL DETECTIVE BUREAU	\$	7,660	\$ 4,816	\$ 10,550	\$ 10,150	\$	-	\$	-	\$	-	\$	10,150	\$ (400)	-3.79%
1001-10-15103-0310-151530	POL TRAFFIC CONTROL	\$	3,917	\$ 2,032	\$ 3,980	\$ 20,420	\$	-	\$	-	\$	-	\$	20,420	\$ 16,440	413.07%
1001-10-15103-0310-151535	POL RADIO	\$	5,039	\$ 4,076	\$ 4,400	\$ 138,042	\$	(132,842)	\$	-	\$	(132,842)	\$	5,200	\$ 800	18.18%
1001-10-15103-0310-151540	POL RECORD ROOM	\$	31,964	\$ 29,067	\$ 34,158	\$ 36,145	\$	-	\$	-	\$	-	\$	36,145	\$ 1,987	5.82%
1001-10-15103-0310-151545	POL RANGE MAINTENANCE	\$	991	\$ 348	\$ 1,350	\$ 1,350	\$	-	\$	-	\$	-	\$	1,350	\$ -	0.00%
1001-10-15103-0310-151550	POL YOUTH BUREAU	\$	2,280	\$ 765	\$ 3,100	\$ 6,400	\$	-	\$	-	\$	-	\$	6,400	\$ 3,300	106.45%
1001-10-15103-0310-151555	POL CRIME PREVENTION	\$	6,022	\$ 1,536	\$ 29,879	\$ 25,900	\$	-	\$	-	\$	-	\$	25,900	\$ (3,979)	-13.32%
1001-10-15103-0310-151560	POL ABANDON VEH EXP	\$	436	\$ -	\$ 500	\$ 500	\$	-	\$	-	\$	-	\$	500	\$ -	0.00%
1001-10-15103-0310-153060	POL COMMUNICATIONS	\$	10,753	\$ 3,814	\$ 9,035	\$ 7,595	\$	-	\$	-	\$	-	\$	7,595	\$ (1,440)	-15.94%
1001-10-15103-0310-153145	POL EQUIPMENT	\$	28,924	\$ 5,315	\$ 23,750	\$ 12,360	\$	-	\$	-	\$	-	\$	12,360	\$ (11,390)	-47.96%
1001-10-15103-0310-153390	POL OPERATING EXPENSE	\$	66,630	\$ 40,358	\$ 77,483	\$ 75,962	\$	-	\$	-	\$	-	\$	75,962	\$ (1,521)	-1.96%
1001-10-15103-0310-153579	POL VEHICLE FUEL	\$	100,631	\$ 44,219	\$ 92,800	\$ 80,100	\$	- 1	\$	-	\$	-	\$	80,100	\$ (12,700)	-13.69%
1001-10-15103-0310-153580	POLVEHICLE-EXPENSE	\$	46,250	\$ 23,577	\$ 50,000	\$ 52,150	\$	- 1	\$	-	\$	-	\$	52,150	\$ 2,150	4.30%
1001-10-15103-0310-153594	POL CAPITAL	\$	-	\$ -	\$ -	\$ -	\$	- 1	\$	-	\$	-	\$	-	\$ -	0.00%
	TOTAL POLICE OPERATIONS	\$	482,238	\$ 183,866	\$ 508,261	\$ 740,737	\$	(326,192)	\$	-	\$	(326,192)	\$	414,545	\$ (93,716)	-18.44%

### ANIMAL CONTROL, MONROE VOLUNTEER FIRE DEPT, STEVENSON FIRE DEPT, STEPNEY FIRE DEPT

1003-10-15103-0015-150006   AC SALARY OTHER   \$ 56,546   \$ 5,56,546   \$ 5,56,546   \$ 5 5 \$ \$ \$ \$ 56,946   \$ 0.0 0.0 10-15103-0015-150006   AC OVERTIME   \$ 20,373   \$ 13,474   \$ 1,270   \$ 4,280   \$ 5 5 \$ \$ \$ 56,946   \$ 3,884   7.	ACCOUNT	ACCOUNT DESCRIPTION	F	ISCAL YEAR	FISCAL YEAR		FISCAL YEAR		•		FISC	AL YEAR 202	5-20	26				BUD	GET
ANNAL CONTROL   Dept 0315				2023-2024	2024-2025		2024-2025					ADJUSTMENT	S			BUDGET AS		CHANG	FROM
1001-10-15101-100500   AC SHAMT OTHER					12/31/24		REVISED		SUBMITTED	FIRST		TOWN		TOTAL	1	PROPOSED BY THE		C	)
1001-10-15103-0315-10005   AC SALARY FT   S   20,373   S   13,472   S   5,770   S   5,614   S   S   S   S   S   S   S   S   S	ANIMAL CONTROL:	Dept 0315		ACTUAL	YTD ACTUAL		BUDGET		BY DEPTS	SELECTMA	N	COUNCIL		ADJUSTMENTS	s	TOWN COUNCIL		\$ CHG	% CHG
1001-10-151030-3191-150056   AC OVERTIME	1001-10-15103-0315-150003	AC SALARY OTHER	\$	54,560	\$ 26,746	\$	56,946	\$	56,946	\$	-	\$ -		\$ -	40	\$ 56,946	\$	0	0.00%
1001-10-151303-3615-153046   AC BUILDING & ROUND MAINTENANCE   \$ 2,496   \$ 2,606   \$ 2,400   \$ 2,420   \$ 5   \$ 5   \$ 5   \$ 6   \$ 0   \$ 0   \$ 1001-10-151303-3615-33456   AC COMPANT   \$ 5   \$	1001-10-15103-0315-150005	AC SALARY PT	\$	20,373	\$ 13,427	\$	52,780	\$	56,614	\$	-	\$ -		\$ -	9	\$ 56,614	\$	3,834	7.26%
SOUTH   CONTINUE   S   S   S   S   S   S   S   S   S	1001-10-15103-0315-150015	AC OVERTIME	\$	3,445	\$ 1,464	\$	4,197	\$	4,280	\$	-	\$ -		\$ -	9	\$ 4,280	\$	83	1.98%
1001-10-15103-04015-153900   AC OPERATING EXPENSE   \$ 6,083   \$ 2,992   \$ 8,000   \$ 9,550   \$ 5 \$ \$ \$ \$ \$ \$ \$ \$ \$ \$ \$ \$ \$ \$ \$ \$ \$	1001-10-15103-0315-153045	AC BUILDING & GROUND MAINTENANCE	\$	2,846	\$ 566	\$	2,400	\$	2,420	\$	-	\$ -		\$ -	9	\$ 2,420	\$	20	0.83%
1001-10-15103-0315-153564   AC ELECTRIC   \$ 2,078   \$ 1,068   \$ 3,750   \$ 3,950   \$ - \$ 5 - \$ \$ \$ 3,850   \$ 200   \$ 5. \$ 1001-10-15103-0315-153589   AC WEINCLE FUEL   \$ 1,723   \$ 1,000   \$ 2,500   \$ - \$ 5 - \$ \$ - \$ \$ \$ \$ 2,500   \$ - \$ 0. \$ 1001-10-15103-0315-153589   AC WEINCLE FUEL   \$ 1,723   \$ 1,000   \$ 2,500   \$ - \$ 5 - \$ \$ - \$ \$ - \$ \$ \$ 2,500   \$ - \$ 0. \$ 0. \$ 1001-10-15103-0315-153589   AC WEINCLE FUEL   \$ 1,723   \$ 1,000   \$ 2,500   \$ - \$ 5 - \$ \$ - \$ \$ - \$ \$ \$ . \$ \$ 0.00   \$ - \$ 0. \$ 0. \$ 0. \$ 0. \$ 0. \$ 0. \$ 0.	1001-10-15103-0315-153145	AC EQUIPMENT	\$	-	\$ -	\$	-	\$	-	\$	-	\$ -		\$ -	9	\$ -	\$	-	0.00%
1001-10-15103-0315-153598   AC   HEAT   \$ 3,982   \$ 41   \$ 3,790   \$ - \$ 0.0   \$ 0.0   \$ - \$ 0.0   \$ - \$ 0.0   \$ - \$ 0.0   \$ - \$ 0.0   \$ - \$ 0.0   \$ - \$ 0.0   \$ - \$ 0.0   \$ - \$ 0.0   \$ - \$ 0.0   \$ - \$ 0.0   \$	1001-10-15103-0315-153390	AC OPERATING EXPENSE	\$	6,083	\$ 2,982	\$	8,600	\$	9,550	\$	-	\$ -		\$ -	9	\$ 9,550	\$	950	11.05%
1001-10-15103-0315-153389	1001-10-15103-0315-153563	AC ELECTRIC	\$	2,078	\$ 1,086	\$	3,750	\$	3,950	\$	-	\$ -		\$ -	9	\$ 3,950	\$	200	5.33%
AC VEHICLE EVENESE	1001-10-15103-0315-153564	AC HEAT	\$	3,982	\$ 419	\$	4,750	\$	4,750	\$	-	\$ -		\$ -	9	\$ 4,750	\$	-	0.00%
TOTAL ANIMAL CONTROL  \$ 95,935 \$ 47,692 \$ 136,823 \$ 141,910 \$ . \$ . \$ . \$ . \$ . \$ 141,910 \$ 5.087 3.  TOTAL POLICE  \$ 6,500,494 \$ 3,3,197,720 \$ 7,260,197 \$ 7,672,012 \$ (342,040) \$ . \$ (342,040) \$ . \$ 7,329,972 \$ 69,775 0.  MONROE FD:  Dept 0400  ***Display 0400***  ***Display 0400***  ***Display 0400***  ***MONROE FRE DEPT OP EXP***  \$ 262,062 \$ 130,092 \$ 260,183 \$ 264,725 \$ . \$ . \$ . \$ . \$ . \$ . \$ . \$ . \$ . \$	1001-10-15103-0315-153579	AC VEHICLE FUEL	\$	1,723	\$ 1,000	\$	2,500	\$	2,500	\$	-	\$ -		\$ -		\$ 2,500	\$	-	0.00%
**************************************	1001-10-15103-0315-153580	AC VEHICLE EXPENSE	\$	844	\$ -	\$	900	\$	900	\$	-	\$ -		\$ -		\$ 900	\$	-	0.00%
MONROE FID:    Dept 0400		TOTAL ANIMAL CONTROL	\$	95,935	\$ 47,692	\$	136,823	\$	141,910	\$	-	\$ -		\$ -	Ÿ,	\$ 141,910	\$	5,087	3.72%
MONROE FIRE Dept 84000  1001-10-15103-0400-1533390 MONROE FIRE DEPT OF EXP  \$ 262,062 \$ \$ 130,092 \$ 260,183 \$ 264,725 \$ . \$ . \$ . \$ . \$ . \$ . \$ . \$ . \$ . \$		TOTAL POLICE		C F00 404	ć 2.107.730	,	7 200 107	,	7 672 012	ć (242	040\	<u> </u>		ć (242.04	١ (	÷ 7,220,072	,	CO 775	0.96%
1001-10-15103-0400-153930   MORNGE FIRE DEPT OF EXP   \$ 262,002   \$ 130,002   \$ 260,183   \$ 264,725   \$ . \$ . \$ . \$ . \$ . \$ . \$ . \$ . \$ . \$		TOTAL POLICE	Þ	6,500,494	\$ 3,197,720	Þ	7,260,197	Ş	7,672,012	\$ (342	,040)	<u> </u>	-	\$ (342,040	J) ;	\$ 7,329,972	Þ	69,775	0.96%
1001-10-15103-0400-153930   MORNGE FIRE DEPT OF EXP   \$ 262,002   \$ 130,002   \$ 260,183   \$ 264,725   \$ . \$ . \$ . \$ . \$ . \$ . \$ . \$ . \$ . \$	MONROE FD:	Dept 0400											_		1				
1001-10-15103-0400-153504 MFD BUILDING & GROUND MAINTENANCE \$ 3,121 \$ 1,686 \$ 3,706 \$ 8,025 \$ - \$ - \$ - \$ \$ 8,025 \$ 4,299 115. 1001-10-15103-0400-153563 MFD ELECTRIC \$ 14,588 \$ 7,725 \$ 16,997 \$ 17,847 \$ - \$ - \$ - \$ - \$ \$ 17,847 \$ 850 \$ 5. 1001-10-15103-0400-153564 MFD HEAT \$ 5 6,543 \$ 1,698 \$ 6,900 \$ 5 8,963 \$ - \$ - \$ 5 - \$ 8,863 \$ - \$ 0. 1001-10-15103-0400-153565 MFD UTILITES OTHER \$ 4,575 \$ 2,409 \$ 6,900 \$ 6,900 \$ - \$ - \$ - \$ - \$ - \$ 5 - \$ 6,500 \$ 5 - \$ 0. \$ 6,000 \$ 5 - \$ - \$ - \$ - \$ - \$ 6,500 \$ 5 - \$ - \$ - \$ 6,500 \$ 5 - \$ - \$ - \$ 6,500 \$ 5 - \$ - \$ - \$ - \$ 6,500 \$ 5 - \$ - \$ - \$ - \$ - \$ 6,500 \$ 5 - \$ - \$ - \$ - \$ - \$ - \$ - \$ - \$ 6,500 \$ 5 - \$ - \$ - \$ - \$ - \$ - \$ - \$ - \$ - \$		·	Ś	262.062	\$ 130.092	Ś	260.183	Ś	264.725	Ś	-	\$ -		\$ -	-	\$ 264.725	Ś	4.542	1.75%
1001-10-15103-0400-153563 MFD LECTRIC \$ 1.438 \$ 7.725 \$ 1.698 \$ 8,963 \$ 1.7,847 \$ . \$ . \$ . \$ . \$ . \$ . \$ . \$ . \$ . \$			Ś			-		Ś		\$	-	\$ -		\$ -	- 3	. ,	Ś	,	115.38%
1001-10-15103-0400-153564 MFD HEAT	1001-10-15103-0400-153563	MFD ELECTRIC	Ś			\$		Ś		\$	-	\$ -		\$ -	- 3	. ,	Ś		5.00%
1001-10-15103-0400-153555   MFD UTILITIES OTHER   \$ 4,575   \$ 2,409   \$ 6,900   \$ 6,900   \$ - \$ 5 - \$ - \$ - \$ 6,900   \$ - 0.0		MFD HEAT	Ś			\$		Ś		\$	-	\$ -		\$ -	- 3	. ,	Ś	-	0.00%
1001-10-15103-0400-153579 MFD VEHICLE FUEL \$ 9,926 \$ 4,018 \$ 8,510 \$ 7,714 \$ - \$ - \$ - \$ 7,714 \$ (796) -9.  TOTAL MONROE FIRE DEPARTMENT \$ 299,475 \$ 147,627 \$ 305,279 \$ 314,174 \$ - \$ - \$ - \$ 314,174 \$ 8,895 2.  STEVENSON FD:  Dept 0410  1001-10-15103-0410-153390 STEVENSON FIRE DEPT OP EXP \$ 185,563 \$ 90,500 \$ 181,000 \$ 184,200 \$ - \$ - \$ - \$ 184,200 \$ 3,200 \$ 1.  1001-10-15103-0410-153363 STVFD BUILDING & GROUND MAINTENANCE \$ 13,561 \$ 7,374 \$ 14,568 \$ 15,442 \$ - \$ - \$ - \$ 15,442 \$ 8,895 \$ 1.  1001-10-15103-0410-153563 STVFD DELECTRIC \$ 13,561 \$ 7,374 \$ 14,568 \$ 15,442 \$ - \$ - \$ - \$ 15,442 \$ 8,74 \$ 1.  1001-10-15103-0410-153565 STVFD HEAT \$ 11,185 \$ 4,529 \$ 13,534 \$ 12,144 \$ - \$ - \$ - \$ 12,144 \$ (1,300) -10.  1001-10-15103-0410-153559 STVFD UFFLICE FUEL \$ 3,437 \$ 1,290 \$ 4,214 \$ 4,294 \$ - \$ - \$ - \$ 12,144 \$ (1,300) -10.  1001-10-15103-0410-153559 STVFD UFFLICE FUEL \$ 5,671 \$ 4,599 \$ 9,544 \$ 8,657 \$ - \$ - \$ 18,650 \$ 8,657 \$ (887) -9.  TOTAL STEVENSON FIRE DEPARTMENT \$ 224,275 \$ 110,353 \$ 227,643 \$ 233,903 \$ - \$ - \$ - \$ 233,903 \$ 6,260 \$ 2.  STEPNEY FD:  Dept 0420  STEPNEY FIRE DEPT OF EXP \$ 250,997 \$ 123,395 \$ 246,790 \$ 251,250 \$ - \$ - \$ - \$ 18,480	1001-10-15103-0400-153565	MFD UTILITIES OTHER	Ś			\$		Ś		\$	-	\$ -		\$ -	- 3	. ,	Ś	-	0.00%
STEVENSON FD:   Dept 0410   STEVENSON FIRE DEPT OP EXP   \$ 185,563 \$ 90,500 \$ 181,000 \$ 184,000 \$ . \$ . \$ . \$ . \$ . \$ . \$ . \$ . \$ .	1001-10-15103-0400-153579	MFD VEHICLE FUEL	Ś	9.926		Ś	8.510	Ś	7.714	\$	-	\$ -		\$ -	-	\$ 7.714	Ś	(796)	-9.35%
STEVENSON FD: Dept 0410  1001-10-15103-0410-153399 STEVENSON FIRE DEPT OP EXP \$ 185,563 \$ 90,500 \$ 181,000 \$ 184,200 \$ - \$ - \$ - \$ - \$ 184,200 \$ 3,200 1.  1001-10-15103-0410-153043 STVFD BUILDING & GROUND MAINTENANCE \$ 3,818 \$ 2,062 \$ 4,783 \$ 9,166 \$ - \$ - \$ - \$ - \$ 9,166 \$ 4,383 91.  1001-10-15103-0410-153663 STVFD ELECTRIC \$ 13,561 \$ 7,374 \$ 14,568 \$ 15,442 \$ - \$ - \$ - \$ - \$ 15,442 \$ 8.874 6.  1001-10-15103-0410-153563 STVFD HEAT \$ 11,185 \$ 4,529 \$ 13,534 \$ 12,144 \$ - \$ - \$ - \$ - \$ 12,144 \$ (1,390) -10.  1001-10-15103-0410-153565 STVFD UFFICIE FUEL \$ 5 6,711 \$ 4,599 \$ 4,214 \$ 4,294 \$ - \$ - \$ - \$ - \$ 8,657 \$ (887) -9.  1001-10-15103-0410-153369 STVFD VEHICLE FUEL \$ 5 6,711 \$ 4,599 \$ 9,544 \$ 8,657 \$ - \$ - \$ - \$ 8,657 \$ (887) -9.  1001-10-15103-0420-153399 STVFD VEHICLE FUEL \$ 5 6,711 \$ 4,599 \$ 9,544 \$ 8,657 \$ - \$ - \$ - \$ - \$ \$ 233,903 \$ 6,260 2.  STEPNEY FD: Dept 0420  STEPNEY FIRE DEPT OP EXP \$ 250,997 \$ 123,395 \$ 246,790 \$ 251,250 \$ - \$ - \$ - \$ - \$ - \$ \$ 18,480 \$ 8.80 5.  1001-10-15103-0420-153363 STPFD BUILDING & GROUND MAINTENANCE \$ 13,481 \$ 1,002 \$ 1,581 \$ 1,0528 \$ 17,600 \$ 18,480 \$ - \$ - \$ - \$ - \$ - \$ \$ 18,480 \$ 8.80 5.  1001-10-15103-0420-153563 STPFD BUILDING & GROUND MAINTENANCE \$ 12,317 \$ 3,255 \$ 16,595 \$ - \$ - \$ - \$ - \$ - \$ - \$ 18,480 \$ 8.80 5.  1001-10-15103-0420-153563 STPFD BUILDING & GROUND MAINTENANCE \$ 11,581 \$ 1,0528 \$ 17,600 \$ 18,480 \$ - \$ - \$ - \$ - \$ - \$ 18,480 \$ 8.80 5.  1001-10-15103-0420-153563 STPFD BUILDING & GROUND MAINTENANCE \$ 12,317 \$ 3,255 \$ 16,595 \$ 15,595 \$ - \$ - \$ - \$ - \$ - \$ 10,799 \$ 1,200 14.  1001-10-15103-0420-153565 STPFD BUILTIES OTHER \$ 6,920 \$ 3,944 \$ 8,263 \$ 9,463 \$ - \$ - \$ - \$ - \$ - \$ 10,779 \$ 1,200 14.  1001-10-15103-0420-153565 STPFD VEHICLE FUEL \$ 11,558 \$ 4,475 \$ 11,828 \$ 10,779 \$ - \$ - \$ - \$ - \$ 10,779 \$ 5.10,499 \$ - \$ 10,049 4.8.			Ś			Ś		Ś		Ś	-	\$ -		\$ -	-		Ś		2.91%
1001-10-15103-0410-153390   STEVENSON FIRE DEPT OP EXP   \$ 185,563   \$ 90,500   \$ 181,000   \$ 184,200   \$ - \$ - \$ - \$ - \$   \$ 184,200   \$ 3,200   1. 1001-10-15103-0410-153045   STVFD BUILDING & GROUND MAINTENANCE   \$ 3,818   \$ 2,062   \$ 4,783   \$ 9,166   \$ - \$ - \$ - \$   \$ 9,166   \$ 4,383   91. 1001-10-15103-0410-153564   STVFD ELECTRIC   \$ 11,855   \$ 7,374   \$ 14,568   \$ 15,442   \$ - \$ - \$ - \$   \$ - \$   \$ 15,442   \$ 874   \$ 1001-10-15103-0410-153565   STVFD HEAT   \$ 11,185   \$ 4,529   \$ 13,534   \$ 12,144   \$ - \$ - \$ - \$ - \$   \$ 12,144   \$ (1,390)   -10. 1001-10-15103-0410-153565   STVFD UFFILITIES OTHER   \$ 3,437   \$ 1,290   \$ 4,214   \$ 4,294   \$ - \$ - \$ - \$   \$ - \$   \$ 4,294   \$ 80   1. 1001-10-15103-0410-153579   STVFD VEHICLE FUEL   \$ 6,6711   \$ 4,599   \$ 9,544   \$ 8,657   \$ - \$   \$ - \$   \$ - \$   \$ 8,657   \$ (887)   -9. \$ \$ 1001-10-15103-0420-153390   STEPNEY FIRE DEPT OP EXP   \$ 224,275   \$ 110,353   \$ 227,643   \$ 233,903   \$ - \$   \$ - \$   \$ - \$   \$ - \$   \$ - \$   \$ 4,460   \$ 1. 1001-10-15103-0420-153390   STEPNEY FIRE DEPT OP EXP   \$ 250,997   \$ 123,395   \$ 246,790   \$ 251,250   \$ - \$ - \$   \$ - \$   \$ 7,907   \$ 4,290   118. 1001-10-15103-0420-153563   STPFD BUILDING & GROUND MAINTENANCE   \$ 3,040   \$ 1,528   \$ 3,617   \$ 7,907   \$ - \$   \$ - \$   \$ 18,480   \$ 880   \$ 5. 1001-10-15103-0420-153563   STPFD ELECTRIC   \$ 15,181   \$ 10,528   \$ 17,600   \$ 18,480   \$ - \$   \$ - \$   \$ - \$   \$ 16,995   \$ - \$   \$ - \$   \$ 16,995   \$ - \$   \$ - \$   \$ 16,995   \$ - \$   \$ 16,995   \$ - \$   \$ - \$   \$ 16,995   \$ - \$   \$ 16,995   \$ - \$   \$ 16,995   \$ - \$   \$ 16,995   \$ - \$   \$ 16,995   \$ - \$   \$ 16,995   \$ 10,01-10-15103-0420-153579   STPFD VEHICLE FUEL   \$ 11,558   \$ 4,275   \$ 11,828   \$ 10,779   \$ - \$   \$ - \$   \$ 10,779   \$ 10,049   -8. 1001-10-15103-0420-153579   STPFD VEHICLE FUEL   \$ 11,558   \$ 4,275   \$ 11,828   \$ 10,779   \$ - \$   \$ - \$   \$ 10,779   \$ 10,049   -8. 1001-10-15103-0420-153579   STPFD VEHICLE FUEL   \$ 11,558   \$ 4,275   \$ 11,828   \$ 10,779   \$ - \$   \$ - \$   \$ 10,779   \$ 10,049   -8. 1001-10-15103-0420-153579   STP										•				•				,	
1001-10-15103-0410-153390   STEVENSON FIRE DEPT OP EXP   \$ 185,563 \$ 90,500 \$ 181,000 \$ 184,200 \$ - \$ - \$ - \$ 184,200 \$ 3,200 1.	STEVENSON FD:	Dept 0410											+		-				
1001-10-15103-0410-153045 STVFD BUILDING & GROUND MAINTENANCE \$ 3,818 \$ 2,062 \$ 4,783 \$ 9,166 \$ - \$ - \$ - \$ - \$ 9,166 \$ 4,383 91. 1001-10-15103-0410-153563 STVFD ELECTRIC \$ 13,561 \$ 7,374 \$ 14,568 \$ 15,442 \$ - \$ - \$ - \$ 5 - \$ 15,442 \$ 874 6. 1001-10-15103-0410-153564 STVFD HEAT \$ 11,185 \$ 4,529 \$ 13,534 \$ 12,144 \$ - \$ - \$ - \$ - \$ 12,144 \$ (1,390) -10. 1001-10-15103-0410-153565 STVFD UTILITIES OTHER \$ 3,437 \$ 1,290 \$ 4,214 \$ 4,294 \$ - \$ - \$ - \$ - \$ 12,144 \$ (1,390) -10. 1001-10-15103-0410-153579 STVFD VEHICLE FUEL \$ 6,6711 \$ 4,599 \$ 9,544 \$ 8,657 \$ - \$ - \$ - \$ - \$ \$ - \$ 8,657 \$ (887) -9.     STEPNEY FD: Dept 0420  STEPNEY FIRE DEPT OP EXP \$ 250,997 \$ 123,395 \$ 246,790 \$ 251,250 \$ - \$ - \$ - \$ - \$ 233,903 \$ 6,260 2.     STEPNEY FIRE DEPT OP EXP \$ 250,997 \$ 123,395 \$ 246,790 \$ 251,250 \$ - \$ - \$ - \$ - \$ 7,907 \$ 4,290 118.    1001-10-15103-0420-153563 STPFD BUILDING & GROUND MAINTENANCE \$ 15,181 \$ 10,528 \$ 17,600 \$ 18,480 \$ - \$ - \$ - \$ - \$ 18,480 \$ 880 5.     1001-10-15103-0420-153565 STPFD DUTILITIES OTHER \$ 6,920 \$ 3,944 \$ 8,263 \$ 9,463 \$ - \$ - \$ - \$ - \$ - \$ 16,579 \$ 1,001 10. 15103-0420-153567 STPFD UTILITIES OTHER \$ 6,920 \$ 3,944 \$ 8,263 \$ 9,463 \$ - \$ - \$ - \$ - \$ - \$ 18,480 \$ 1.001-10. 15103-0420-153567 STPFD UTILITIES OTHER \$ 6,920 \$ 3,944 \$ 8,263 \$ 9,463 \$ - \$ - \$ - \$ - \$ - \$ 16,779 \$ 1,001 -9.     1001-10-15103-0420-153567 STPFD UTILITIES OTHER \$ 6,920 \$ 3,944 \$ 8,263 \$ 9,463 \$ - \$ - \$ - \$ - \$ - \$ - \$ 10,779 \$ 1,001 -9.     1001-10-15103-0420-153567 STPFD UTILITIES OTHER \$ 6,920 \$ 3,944 \$ 8,263 \$ 9,463 \$ - \$ - \$ - \$ - \$ - \$ - \$ 10,779 \$ 1,001 -9.     1001-10-15103-0420-153567 STPFD UTILITIES OTHER \$ 6,920 \$ 3,944 \$ 8,263 \$ 9,463 \$ - \$ - \$ - \$ - \$ - \$ - \$ 10,779 \$ 1,001 -9.     1001-10-15103-0420-153567 STPFD UTILITIES OTHER \$ 6,920 \$ 3,944 \$ 8,263 \$ 9,463 \$ 1,0779 \$ - \$ - \$ - \$ - \$ 10,779 \$ 1,001 -9.     1001-10-15103-0420-153567 STPFD UTILITIES OTHER \$ 6,920 \$ 3,944 \$ 8,263 \$ 9,463 \$ 1,0779 \$ - \$ - \$ - \$ - \$ 10,779 \$ 1,001 -9.     1001-10-15103-0420-153567 STPFD UTILITIES OTHER \$ 6,920 \$ 3,944 \$ 8,263 \$ 9,463	1001-10-15103-0410-153390		\$	185,563	\$ 90,500	\$	181,000	\$	184,200	\$	-	\$ -		\$ -		\$ 184,200	\$	3,200	1.77%
1001-10-15103-0410-153563 STVFD ELECTRIC \$ 13,561 \$ 7,374 \$ 14,568 \$ 15,442 \$ - \$ - \$ - \$ 15,442 \$ 874 6. 1001-10-15103-0410-153564 STVFD HEAT \$ 11,185 \$ 4,529 \$ 13,534 \$ 12,144 \$ - \$ - \$ - \$ - \$ 12,144 \$ (1,390) -10. 1001-10-15103-0410-153565 STVFD UTILITIES OTHER \$ 3,437 \$ 1,290 \$ 4,214 \$ 4,294 \$ - \$ - \$ - \$ - \$ 4,294 \$ 80 1. 1001-10-15103-0410-153579 STVFD VEHICLE FUEL \$ 5 6,711 \$ 4,599 \$ 9,544 \$ 8,657 \$ - \$ - \$ - \$ - \$ - \$ 233,903 \$ 6,260 9. 2.	1001-10-15103-0410-153045	STVFD BUILDING & GROUND MAINTENANCE	\$			\$		\$		\$	-	\$ -		\$ -	-		\$		91.64%
1001-10-15103-0410-153564 STVFD HEAT \$ 11,185 \$ 4,529 \$ 13,534 \$ 12,144 \$ - \$ - \$ - \$ - \$ 12,144 \$ (1,390) -10. 1001-10-15103-0410-153565 STVFD UTILITIES OTHER \$ 3,437 \$ 1,290 \$ 4,214 \$ 4,294 \$ - \$ - \$ - \$ - \$ 4,294 \$ 80 1. 1001-10-15103-0410-153579 STVFD VEHICLE FUEL \$ 6,711 \$ 4,599 \$ 9,544 \$ 8,657 \$ - \$ - \$ - \$ - \$ 8,657 \$ (887) -9.  **TOTAL STEVENSON FIRE DEPARTMENT**  **Dept 0420**  **Double 1001-10-15103-0420-153390 STEPNEY FIRE DEPT OP EXP**  **Dept 0420**  **Double 1001-10-15103-0420-153390 STEPNEY FIRE DEPT OP EXP**  **Supplies the supplies of	1001-10-15103-0410-153563	STVFD ELECTRIC	\$			\$		\$		\$	-	\$ -		\$ -	-		\$		6.00%
1001-10-15103-0410-153565   STVFD UTILITIES OTHER   \$ 3,437   \$ 1,290   \$ 4,214   \$ 4,294   \$ - \$ - \$ - \$ - \$ - \$ 4,294   \$ 80   1.   1001-10-15103-0410-153579   STVFD VEHICLE FUEL   \$ 6,711   \$ 4,599   \$ 9,544   \$ 8,657   \$ - \$ - \$ - \$ - \$ - \$ 8,657   \$ (887)   -9.	1001-10-15103-0410-153564	STVFD HEAT	\$			\$		\$		\$	-	\$ -		\$ -	-		\$	(1,390)	-10.27%
TOTAL STEVENSON FIRE DEPARTMENT    S   224,275	1001-10-15103-0410-153565	STVFD UTILITIES OTHER	\$	3,437	\$ 1,290	\$	4,214	\$	4,294	\$	-	\$ -		\$ -		\$ 4,294	\$	80	1.90%
STEPNEY FD:  Dept 0420  STEPNEY FIRE DEPT OP EXP  \$ 250,997 \$ 123,395 \$ 246,790 \$ 251,250 \$ - \$ - \$ 251,250 \$ 4,460 1.  1001-10-15103-0420-153363 STPFD BUILDING & GROUND MAINTENANCE \$ 3,040 \$ 1,528 \$ 3,617 \$ 7,907 \$ - \$ - \$ - \$ - \$ 7,907 \$ 4,290 118.  1001-10-15103-0420-153563 STPFD ELECTRIC \$ 15,181 \$ 10,528 \$ 17,600 \$ 18,480 \$ - \$ - \$ - \$ - \$ 18,480 \$ 880 5.  1001-10-15103-0420-153564 STPFD HEAT \$ 12,317 \$ 3,255 \$ 16,595 \$ 16,595 \$ - \$ - \$ - \$ - \$ 16,595 \$ - \$ - \$ 10,779 \$ 1,200 14.  1001-10-15103-0420-153579 STPFD VEHICLE FUEL \$ 11,558 \$ 4,275 \$ 11,828 \$ 10,779 \$ - \$ - \$ - \$ - \$ 10,779 \$ (1,049) -8.	1001-10-15103-0410-153579	STVFD VEHICLE FUEL	\$			\$		\$		\$	-	\$ -		\$ -	-	\$ 8,657	\$	(887)	-9.29%
1001-10-15103-0420-153390 STEPNEY FIRE DEPT OP EXP \$ 250,997 \$ 123,395 \$ 246,790 \$ 251,250 \$ - \$ - \$ - \$ - \$ 251,250 \$ 4,460 1. 1001-10-15103-0420-153045 STPFD BUILDING & GROUND MAINTENANCE \$ 3,040 \$ 1,528 \$ 3,617 \$ 7,907 \$ - \$ - \$ - \$ - \$ 7,907 \$ 4,290 118. 1001-10-15103-0420-153563 STPFD ELECTRIC \$ 15,181 \$ 10,528 \$ 17,600 \$ 18,480 \$ - \$ - \$ - \$ - \$ 18,480 \$ 880 5. 1001-10-15103-0420-153564 STPFD HEAT \$ 12,317 \$ 3,255 \$ 16,595 \$ 16,595 \$ - \$ - \$ - \$ 16,595 \$ - \$ - \$ 16,595 \$ - \$ 10,709 \$ - \$ 1001-10-15103-0420-153565 STPFD UTILITIES OTHER \$ 6,920 \$ 3,944 \$ 8,263 \$ 9,463 \$ - \$ - \$ - \$ - \$ - \$ 10,779 \$ 1,009 1-4. 1001-10-15103-0420-153579 STPFD VEHICLE FUEL \$ 11,558 \$ 4,275 \$ 11,828 \$ 10,779 \$ - \$ - \$ - \$ - \$ - \$ 10,779 \$ (1,049) -8.		TOTAL STEVENSON FIRE DEPARTMENT	\$	224,275	\$ 110,353	\$	227,643	\$	233,903	\$	-	\$ -		\$ -	ů,	\$ 233,903	\$	6,260	2.75%
1001-10-15103-0420-153390 STEPNEY FIRE DEPT OP EXP \$ 250,997 \$ 123,395 \$ 246,790 \$ 251,250 \$ - \$ - \$ - \$ - \$ 251,250 \$ 4,460 1. 1001-10-15103-0420-153045 STEPNEY FIRE DEPT OP EXP \$ 3,040 \$ 1,528 \$ 3,617 \$ 7,907 \$ - \$ - \$ - \$ - \$ 7,907 \$ 4,290 118. 1001-10-15103-0420-153563 STEPD ELECTRIC \$ 15,181 \$ 10,528 \$ 17,600 \$ 18,480 \$ - \$ - \$ - \$ - \$ 18,480 \$ 880 5. 1001-10-15103-0420-153564 STEPD HEAT \$ 12,317 \$ 3,255 \$ 16,595 \$ 16,595 \$ 16,595 \$ - \$ - \$ - \$ 16,595 \$ - \$ - \$ 16,595 \$ 1001-10-15103-0420-153565 STEPD UTILITIES OTHER \$ 6,920 \$ 3,944 \$ 8,263 \$ 9,463 \$ - \$ - \$ - \$ - \$ - \$ 10,779 \$ 1,000 14. 1001-10-15103-0420-153579 STEPD UTILITIES OTHER \$ 11,558 \$ 4,275 \$ 11,828 \$ 10,779 \$ - \$ - \$ - \$ - \$ - \$ 10,779 \$ (1,049) -8.	STEDNEY ED:	Dent 0/20											+		-				
1001-10-15103-0420-153045 STPFD BUILDING & GROUND MAINTENANCE \$ 3,040 \$ 1,528 \$ 3,617 \$ 7,907 \$ - \$ - \$ - \$ 7,907 \$ 4,290 118.  1001-10-15103-0420-153563 STPFD ELECTRIC \$ 15,181 \$ 10,528 \$ 17,600 \$ 18,480 \$ - \$ - \$ - \$ - \$ 18,480 \$ 5.  1001-10-15103-0420-153564 STPFD HEAT \$ 12,317 \$ 3,255 \$ 16,595 \$ 16,595 \$ - \$ - \$ - \$ - \$ 16,595 \$ - 0.  1001-10-15103-0420-153565 STPFD UTILITIES OTHER \$ 6,920 \$ 3,944 \$ 8,263 \$ 9,463 \$ - \$ - \$ - \$ - \$ 9,463 \$ 1,200 14.  1001-10-15103-0420-153579 STPFD VEHICLE FUEL \$ 11,558 \$ 4,275 \$ 11,828 \$ 10,779 \$ - \$ - \$ - \$ - \$ 10,779 \$ (1,049) -8.			۲,	250 007	\$ 122.205	ć	246 700	ć	251 250	¢	_	¢	+	¢		\$ 251.250	ć	4.460	1.81%
1001-10-15103-0420-153563 STPFD ELECTRIC \$ 15,181 \$ 10,528 \$ 17,600 \$ 18,480 \$ - \$ - \$ - \$ 18,480 \$ \$ 880 \$ 5. \$ 1001-10-15103-0420-153564 STPFD HEAT \$ 12,317 \$ 3,255 \$ 16,595 \$ 16,595 \$ - \$ - \$ - \$ 16,595 \$ - \$ 0. \$ 1001-10-15103-0420-153565 STPFD UTILITIES OTHER \$ 6,920 \$ 3,944 \$ 8,263 \$ 9,463 \$ - \$ - \$ - \$ - \$ 9,463 \$ 1,200 \$ 14. \$ 1001-10-15103-0420-153579 STPFD VEHICLE FUEL \$ 11,558 \$ 4,275 \$ 11,828 \$ 10,779 \$ - \$ - \$ - \$ - \$ 10,779 \$ (1,049) -8.			7			-		د خ		ç			-			. ,	ر خ	,	118.61%
1001-10-15103-0420-153564 STPFD HEAT \$ 12,317 \$ 3,255 \$ 16,595 \$ - \$ - \$ - \$ - \$ 16,595 \$ - 0. 1001-10-15103-0420-153565 STPFD UTILITIES OTHER \$ 6,920 \$ 3,944 \$ 8,263 \$ 9,463 \$ - \$ - \$ - \$ - \$ 9,463 \$ 1,200 14. 1001-10-15103-0420-153579 STPFD VEHICLE FUEL \$ 11,558 \$ 4,275 \$ 11,828 \$ 10,779 \$ - \$ - \$ - \$ - \$ 10,779 \$ (1,049) -8.						ç		ç		ç	_		-		- 3		ې د		5.00%
1001-10-15103-0420-153565 STPFD UTILITIES OTHER \$ 6,920 \$ 3,944 \$ 8,263 \$ 9,463 \$ - \$ - \$ - \$ 9,463 \$ 1,200 14. 1001-10-15103-0420-153579 STPFD VEHICLE FUEL \$ 11,558 \$ 4,275 \$ 11,828 \$ 10,779 \$ - \$ - \$ - \$ 10,779 \$ (1,049) -8.			- 7			ç		ç		ç	_		-		- 3		ې د		0.00%
1001-10-15103-0420-153579 STPFD VEHICLE FUEL \$ 11,558 \$ 4,275 \$ 11,828 \$ 10,779 \$ - \$ - \$ - \$ (1,049) -8.			\$ 6			-		ې خ		<b>ب</b>		7	-			. ,	ې د		14.52%
T =-/=== T =-/=== T =-/=== T =-/=== T =-/=== T			\$ 6			ې خ		ې خ		<b>ب</b>			_				ې د		
TOTAL STEPNEY FIRE DEPARTMENT \$ 300,012 \$ 146,924 \$ 304,693 \$ 314,474 \$ - \$ - \$ - \$ 314,474 \$ 9,781 3.	1001-10-15103-0420-1535/9	TOTAL STEPNEY FIRE DEPARTMENT	\$	300.012	\$ 4,275 \$ 146,924	Ş	304,693	Ş	10,779 <b>314,474</b>	\$ <b>6</b>	_	7	_	т	- 3		\$	9.781	-8.87% <b>3.21%</b>

## FIRE HYDRANT SERVICE, FIRE MARSHAL, EMERGENCY MANAGEMENT, EMS

ACCOUNT	ACCOUNT DESCRIPTION	F	ISCAL YEAR	FISCAL YEAR		FISCAL YEAR			FIS	CAL YEA	R 2025-2	026				BUD	GET
			2023-2024	2024-2025		2024-2025				ADJUST	MENTS			BUDGET AS		CHANG	E FROM
				12/31/24		REVISED	SUBMITTED	FIRS	T	то	WN	TOT	AL	PROPOSED BY TH	IE		0
FIRE HYDRANT SERVICE:	Dept 0430		ACTUAL	YTD ACTUAL		BUDGET	BY DEPTS	SELECTI	MAN	COL	JNCIL	ADJUSTN	/ENTS	TOWN COUNCI		\$ CHG	% CHG
1001-10-15103-0430-151600	WATER DISTRIBUTION SYSTEM	\$	627,907	\$ 295,148	\$	676,586	\$ 676,586	\$	-	\$	-	\$	-	\$ 676,58	6 \$	-	0.00%
FIRE MARSHAL:	Dept 0440																
1001-10-15103-0440-150001	FIRE MAR SALARY ADMIN	\$	74,794	\$ 40,758	\$	77,152	\$ 79,453	\$	-	\$	-	\$	-	\$ 79,4	\$	2,301	2.98%
1001-10-15103-0440-150005	FIRE MAR SALARY PT	\$	22,875	\$ 10,283	2 \$	29,642	\$ 30,079	\$	-	\$	-	\$	-	\$ 30,0	9 \$	437	1.47%
1001-10-15103-0440-150015	FIRE MAR OVERTIME	\$	1,834	\$ 1,39	\$	2,000	\$ 2,000	\$	-	\$	-	\$	-	\$ 2,0	9 \$	-	0.00%
1001-10-15103-0440-153145	FIRE MAR EQUIPMENT	\$	842	\$ 150	) \$	1,600	\$ 1,600	\$	-	\$	-	\$	-	\$ 1,60	9 \$	-	0.00%
1001-10-15103-0440-153385	FIRE MAR OFFICE EXPENSE	\$	1,611	\$ 993	\$	3,450	\$ 3,250	\$	-	\$	-	\$	-	\$ 3,2	<b>i0</b> \$	(200)	-5.80%
1001-10-15103-0440-153390	FIRE MAR OPERATING EXP	\$	1,861	\$ 794	1 \$	3,500	\$ 3,500	\$	-	\$	-	\$	-	\$ 3,50	9 \$	-	0.00%
1001-10-15103-0440-153579	FIRE MAR VEHICLE FUEL	\$	2,356	\$ 960	5 \$	2,628	\$ 2,401	\$	-	\$	-	\$	-	\$ 2,4	1 \$	(227)	-8.64%
1001-10-15103-0440-153580	FIRE MAR VEHICLE EXPENSE	\$	1,278	\$ 76	7 \$	1,600	\$ 1,600	\$	-	\$	-	\$	-	\$ 1,6	0 \$	-	0.00%
	TOTAL FIRE MARSHAL	\$	107,450	\$ 56,104	\$	121,572	\$ 123,883	\$	-	\$	-	\$	-	\$ 123,8	3 \$	2,311	1.90%
EMERGENCY MGMT	Dept 0450																
1001-10-15103-0450-150001	EM MGMT SALARY ADMIN	\$	7,000	\$ 3,500		7,000	\$ 7,000	\$	-	\$	-	\$	-	\$ 7,0	9 \$	-	0.00%
1001-10-15103-0450-150003	EM MGMT SALARY OTHER	\$	2,504	\$ 3,29	\$	6,000	\$ 6,000	\$	-	\$	-	\$	-	\$ 6,0	9 \$	-	0.00%
1001-10-15103-0450-151650	EM MGMT FAIRFIELD CTY HAZMT	\$	3,500	\$ 3,500	) \$	3,500	\$ 4,000	\$	-	\$	-	\$	-	\$ 4,0	9 \$	500	14.29%
1001-10-15103-0450-153385	EM MGMT OFFICE EXPENSE	\$	1,019	\$ 343	\$	250	\$ 300	\$	-	\$	-	\$	-	\$ 30	9 \$	50	20.00%
1001-10-15103-0450-153390	EM MGMT OPERATING EXPENSE	\$	9,341	\$ 8,51	L \$	9,725	\$ 10,050	\$	-	\$	-	\$	-	\$ 10,0	<b>i0</b> \$	325	3.34%
	TOTAL EMERGENCY MGMT	\$	23,365	\$ 19,14	7 \$	26,475	\$ 27,350	\$	-	\$	-	\$	-	\$ 27,3	iO \$	875	3.31%
EMS	Dept 0460																
1001-10-15103-0460-150005	EMS SALARY PT	\$	38,772	\$ 20,23	_	,	\$ 38,532	\$	-	\$	-	\$	-		\$	-	0.00%
1001-10-15103-0460-151270	EMS VOLUNTEER ABATEMENT	\$	19,988	\$ 19,609			\$ 24,750	\$	(4,750)		-		(4,750)	\$ 20,0		(6,750)	-25.23%
1001-10-15103-0460-153045	EMS BUILDING & GROUND MAINTENANCE	\$	15,966	\$ 17,29		21,415	\$ 29,249	\$	-	\$	-	\$	-	\$ 29,2		7,834	36.58%
1001-10-15103-0460-153060	EMS COMMUNICATIONS	\$	4,517		) \$		\$ 5,564	\$	-	\$	-	\$	-	\$ 5,5		-	0.00%
1001-10-15103-0460-153075	EMS CONTRACTED SERVICES	\$	804,348	\$ 421,65		825,628	\$ 833,378	\$	-	\$	-	\$	-	\$ 833,3		7,750	0.94%
1001-10-15103-0460-153145	EMS EQUIPMENT EXPENSE	\$	9,762	\$ 16	_	10,000	\$ 10,000	\$	-	\$	-	\$	-	\$ 10,0		-	0.00%
1001-10-15103-0460-153385	EMS OFFICE EXPENSE	\$	3,343	\$ 429	\$	3,850	\$ 3,850	\$	-	\$	-	\$	-	\$ 3,8	<b>i0</b> \$	-	0.00%
1001-10-15103-0460-153390	EMS OPERATING EXPENSE	\$	42,135	\$ 9,840		54,101	\$ 52,606	\$	(2,500)	-	-		(2,500)	\$ 50,10	6 \$	(3,995)	-7.38%
1001-10-15103-0460-153540	EMS TRAINING EXPENSE	\$	27,890	\$ 4,45	7 \$	44,000	\$ 44,000	\$	-	\$	-	\$	-	\$ 44,0	9	-	0.00%
1001-10-15103-0460-153563	EMS ELECTRIC	\$	22,778	\$ 14,679	\$		\$ 23,915	\$	-	\$	-	\$	-	\$ 23,9	. <b>5</b> \$	237	1.00%
1001-10-15103-0460-153564	EMS HEAT	\$	3,340	\$ 980	\$	4,450	\$ 4,450	\$	-	\$	-	\$	-	\$ 4,4	<b>io</b> \$	-	0.00%
1001-10-15103-0460-153565	EMS UTILITIES OTHER	\$	2,631	\$ 1,19	\$	3,095	\$ 2,762	\$	-	\$	-	\$	-	\$ 2,7	\$	(333)	-10.76%
1001-10-15103-0460-153579	EMS VEHICLE FUEL	\$	20,919	\$ 8,39		18,000	\$ 23,717	\$	-	\$	-	\$	-		.7 \$	5,717	31.76%
1001-10-15103-0460-153580	EMS VEHICLE EXPENSE	\$	32,908	\$ 1,783	_	18,000	\$ 18,000	\$	-	\$	-	\$	-	\$ 18,0		-	0.00%
	TOTAL EMS	\$	1,049,297	\$ 521,689	\$	1,097,063	\$ 1,114,773	\$	(7,250)	\$	-	\$	(7,250)	\$ 1,107,5	3 \$	10,460	0.95%
					┸												
	TOTAL PUBLIC SAFETY	\$	9,132,276	\$ 4,494,71	\$ ا	10,019,508	\$ 10,477,155	\$ (3	49,290)	\$	-	\$ (34	19,290)	\$ 10,127,8	5 \$	108,357	1.08%

# PUBLIC WORKS - ADMINISTRATION, HIGHWAY/MAINTENANCE, SNOW REMOVAL, ROAD & BUILDING

ACCOUNT	ACCOUNT DESCRIPTION	FI	SCAL YEAR	FISC	CAL YEAR	FISCAL YEAR			FI	SCAL	YEAR 2025-2	2026					BUD	GET
			2023-2024	20	24-2025	2024-2025				AD.	JUSTMENTS			BI	JDGET AS		CHANGE	FROM
PUBLIC WORKS	DEPTS 0500 - 0610			12	/31/24	REVISED		SUBMITTED	FIRST		TOWN		TOTAL		OSED BY THE		0	
PUBLIC WORKS ADMIN:	Dept 0500		ACTUAL		ACTUAL	BUDGET		BY DEPTS	SELECTMAN		COUNCIL	ADJ	USTMENTS	-	N COUNCIL		\$ CHG	% CHG
1001-10-15105-0500-150001	PW SALARY ADMIN	Ś	113,292	Ś		\$ 117,350	Ś	117,350	\$ -	Ś		Ś	-	Ś	117.350	_	-	0.00%
1001-10-15105-0500-150003	PW SALARY OTHER	Ś	329,925	Ś	167,465	\$ 335,801	Ś	349,445	\$ -	Ś		Ś	-	Ś	349,445	Ś	13,644	4.06%
1001-10-15105-0500-150005	PW SALARIES PT	\$	12,383	-	6,071	\$ 16,731	\$	16,731	\$ -	Ś		Ś		Ś	16,731	Ś		0.00%
1001-10-15105-0500-150015	PW OVERTIME	Ś	2,862	Ś	615	\$ 3,144	Ś	3,144	\$ -	\$		Ś		Š	3,144			0.00%
1001-10-15105-0500-153385	PW OFFICE EXPENSE	Ś	4,862	Ś	7,752	\$ 10,453	Ś	7,500	\$ -	\$		Ś		Š	7,500		(2,953)	-28.25%
1001-10-15105-0500-153390	PW OPERATING EXPENSE	Ś	2,720		797	\$ 3,100	Ś	3,650	\$ -	Ś		Ś		Š	3,650	Ś	550	17.74%
1001 10 15105 0500 155550	TOTAL PUBLIC WORKS ADMINSTRATION	Ś	466,044	Ś	241,473	\$ 486,579	Ś	497,821	š -	Ś	-	Ś	-	Ś	497,821	Ś	11,241	2.31%
		-	100/011	7		, ,,,,,,,,	Ť		7	-		T		7	,	Ť		
PW HIGHWAY/MAINTENANCE:	Dept 0510																	
1001-10-15105-0510-150001	PW SALARY HWY/MAINT ADMIN	Ś	86,978	Ś	45,029	\$ 90,058	Ś	92,757	\$ -	Ś		Ś		Ś	92,757	Ś	2,699	3.00%
1001-10-15105-0510-150003	PW SALARY HWY/MAINT OTHER	Ś	1,392,774	7	690,520	\$ 1,420,330	Ś	1,420,285	\$ -	\$		Ś		Ś	1,420,285		(45)	0.00%
1001-10-15105-0510-150005	PW SALARY HWY/MAINT PT	Ś	68,455			\$ 82,200	Ś	82,200	\$ -	Ś		Ś	-	Ś	82,200		-	0.00%
1001-10-15105-0510-150015	PW SALARY HWY/MAINT OVERTIME	Ś	35,816		17,209	\$ 46,100	\$	46,100	\$ -	\$		Ś	-	Š	46.100		-	0.00%
1001-10-15105-0510-153075	PW HWY/MAINT CONTRACTED SVCS	Ś	10,980		24,158	\$ 29,700	\$	122,700	\$ (93,000			Ś	(93,000)	Š	29,700	<u> </u>	-	0.00%
1001-10-15105-0510-153390	PW HWY/MAINT OPERATING EXPENSE	Ś	26,053	Ś	7,371	\$ 22,050	Ś	36,310	\$ -	Ś		Ś	-	Ś	36,310	Ś	14,260	64.67%
1001 10 15105 0510 155550	TOTAL HIGHWAY	Ś	1,621,056	т	821,422	\$ 1,690,438	Ś	1,800,352	\$ (93,000	- 7	_	Ś	(93,000)	Ś	1,707,352	Ś	16,914	1.00%
			_,,	T	,	,,	7	_,	, (55,555	7 7		1	(,		_,,	Ť	,	
PW SNOW REMOVAL:	Dept 0520																	
1001-10-15105-0520-150015	PW SALARY SNOW OT	\$	47,905	\$	17,507	\$ 160,000	\$	160,000	\$ -	\$	-	\$	-	\$	160,000	\$	-	0.00%
1001-10-15105-0520-153075	PW SNOW CONTRACTED SVCS	\$	9,810	\$		\$ 48,620	\$	55,620	\$ (7,000	) \$	-	\$	(7,000)	\$	48,620	\$	-	0.00%
1001-10-15105-0520-153390	PW SNOW OPERATING EXP	\$	177,608	\$	92,163	\$ 269,100	\$	432,900	\$ (163,000	) \$	-	\$	(163,000)	\$	269,900	\$	800	0.30%
	TOTAL SNOW REMOVAL	\$	235,322	\$	109,670	\$ 477,720	\$	648,520	\$ (170,000	) \$		\$	(170,000)	\$	478,520	_	800	0.17%
						•			, ,									
PW ROAD & BUILDING:	Dept 0530																	
1001-10-15105-0530-151700	PW DRAINAGE IMPROVEMENT	\$	87,293	\$	24,747	\$ 67,625	\$	70,375	\$ -	\$	-	\$	-	\$	70,375	\$	2,750	4.07%
1001-10-15105-0530-151720	PW HWY PAVING/MAINT	\$	687,999	\$	185,069	\$ 1,000,000	\$	1,000,000	\$ (350,000	) \$	-	\$	(350,000)	\$	650,000	\$	(350,000)	-35.00%
1001-10-15105-0530-151740	PW TRAFFIC SIGNS & LINES	\$	41,753	\$	47,886	\$ 52,818	\$	87,910	\$ (35,000	) \$	-	\$	(35,000)	\$	52,910	\$	92	0.17%
1001-10-15105-0530-151750	PW STREET LIGHTS	\$	19,685	\$	11,164	\$ 17,500	\$	22,200	\$ -	\$	-	\$	-	\$	22,200	\$	4,700	26.86%
1001-10-15105-0530-153045	PW BUILDING & GROUND MAINTENANCE	\$	33,950	\$	17,451	\$ 56,246	\$	66,638	\$ -	\$	-	\$	-	\$	66,638	\$	10,392	18.48%
1001-10-15105-0530-153145	PW EQUIPMENT	\$	6,101	\$	11,560	\$ 12,000	\$	17,000	\$ -	\$	-	\$	-	\$	17,000	\$	5,000	41.67%
1001-10-15105-0530-153390	PW TREE WARD OPERATING EXP	\$	99,819	\$	12,275	\$ 101,500	\$	194,500	\$ (93,000	) \$	-	\$	(93,000)	\$	101,500	\$	-	0.00%
1001-10-15105-0530-153485	PW R & M EQUIPMENT	\$	161,191	\$	77,086	\$ 169,000	\$	191,000	\$ -	\$	-	\$	-	\$	191,000	\$	22,000	13.02%
1001-10-15105-0530-153563	PW ELECTRIC	\$	15,328	\$	7,961	\$ 20,800	\$	20,800	\$ -	\$	-	\$	-	\$	20,800	\$	-	0.00%
1001-10-15105-0530-153564	PW HEAT	\$	16,575	\$	4,881	\$ 18,046	\$	16,191	\$ -	\$	-	\$	-	\$	16,191	\$	(1,855)	-10.28%
1001-10-15105-0530-153579	PW VEHICLE FUEL	\$	128,645	\$	53,798	\$ 155,595	\$	140,578	\$ -	\$	-	\$	-	\$	140,578	\$	(15,017)	-9.65%
	TOTAL ROAD AND BUILDING	\$	1,298,338	\$	453,879	\$ 1,671,130	\$	1,827,192	\$ (478,000	) \$	-	\$	(478,000)	\$	1,349,192	\$	(321,938)	-19.26%
	TOTAL PUBLIC WORKS	Ś	3,620,760	Ś	1,626,444	\$ 4,325,867	Ś	4,773,885	\$ (741,000	) \$		Ś	(741,000)	Ś	4.032.885	Ś	(292,982)	-6.77%

### SOLID WASTE, RECYCLING

ACCOUNT	ACCOUNT DESCRIPTION	FISC	CAL YEAR	FISCAL YEAR		FISCAL YEAR			FISC	CAL '	YEAR 2025-2	026					BUD	GET
		202	23-2024	2024-2025		2024-2025				ADJU	JSTMENTS				BUDGET AS		CHANGE	FROM
SANITATION				12/31/24		REVISED	9	SUBMITTED	FIRST		TOWN		TOTAL	PRO	OPOSED BY THE		0	
PW SOLID WASTE:	Dept 0600	Α	CTUAL	YTD ACTUAL		BUDGET		BY DEPTS	SELECTMAN	(	COUNCIL	ADJ	USTMENTS	TC	OWN COUNCIL	:	\$ CHG	% CHG
1001-10-15105-0600-150005	PW SOL WASTE SALARY PT	\$	8,160	\$ 3,309	\$	15,910	\$	16,579	\$ -	\$	-	\$	-	\$	16,579	\$	669	4.20%
1001-10-15105-0600-151770	PW SOL WASTE LANDFILL OP	\$	1,380	\$ 2,345	\$	24,800	\$	24,800	\$ -	\$	-	\$	-	\$	24,800	\$	-	0.00%
1001-10-15105-0600-153563	PW SOL WASTE ELECTRIC	\$	765	\$ 334	\$	1,036	\$	2,000	\$ -	\$	-	\$	-	\$	2,000	\$	964	93.05%
	TOTAL PUBLIC WORKS SOLID WASTE	\$	10,306	\$ 5,988	\$	41,746	\$	43,379	\$ -	\$		\$	-	\$	43,379	\$	1,633	3.91%
PW RECYCLING:	Dept 0610				П													
1001-10-15105-0610-151780	PW RECYCLING HAZ WASTE DAY	\$	14,995	\$ 6,866	\$	16,500	\$	16,500	\$ -	\$	-	\$	-	\$	16,500	\$	-	0.00%
1001-10-15105-0610-151790	PW RECYCLING TRANSFER STATN	\$	20,114	\$ 19,759	\$	30,000	\$	33,000	\$ -	\$	-	\$	-	\$	33,000	\$	3,000	10.00%
1001-10-15105-0610-153075	PW RECYCLING CONTRACTED SVCS	\$	406,277	\$ 183,887	\$	475,655	\$	457,535	\$ -	\$	-	\$	-	\$	457,535	\$	(18,120)	-3.81%
	TOTAL PUBLIC WORKS RECYCLING	\$	441,386	\$ 210,512	\$	522,155	\$	507,035	\$ -	\$		\$	-	\$	507,035	\$	(15,120)	-2.90%
	TOTAL SANITATION	\$	451,692	\$ 216,499	\$	563,901	\$	550,414	\$ -	\$	-	\$	-	\$	550,414	\$	(13,487)	-2.39%

### **HEALTH, SOCIAL SERVICES**

ACCOUNT	ACCOUNT DESCRIPTION	FISC	CAL YEAR	FISC	AL YEAR	F	ISCAL YEAR			FI	SCAL	YEAR 2025-2	2026					BUDO	3ET
		20	23-2024	202	24-2025		2024-2025				ADJ	USTMENTS			В	UDGET AS		CHANGE	FROM
<b>HEALTH AND WELFARE</b>	DEPTS 0700 - 0710			12,	/31/24		REVISED	S	UBMITTED	FIRST		TOWN		TOTAL	PROP	OSED BY THE		0	
HEALTH DEPARTMENT:	Dept 0700	Α	CTUAL	YTD	ACTUAL		BUDGET		BY DEPTS	SELECTMAN		COUNCIL	AD.	JUSTMENTS	TOV	VN COUNCIL		\$ CHG	% CHG
1001-10-15109-0700-150001	HEALTH SALARY ADMIN	\$	111,569	\$	57,435	\$	115,000	\$	115,000	\$ -	\$	-	\$	-	\$	115,000	\$	-	0.00%
1001-10-15109-0700-150003	HEALTH SALARY OTHER	\$	130,006	\$	93,324	\$	202,610	\$	191,054	\$ -	\$	-	\$	-	\$	191,054	\$	(11,556)	-5.70%
1001-10-15109-0700-150005	HEALTH SALARY PT	\$	18,473	\$	10,287	\$	22,031	\$	22,692	\$ -	\$	-	\$	-	\$	22,692	\$	661	3.00%
1001-10-15109-0700-150600	HEALTH EDUCATION	\$	165	\$	120	\$	500	\$	500	\$ -	\$	-	\$	-	\$	500	\$	-	0.00%
1001-10-15109-0700-153065	HEALTH CONSULTANT FEES	\$	-	\$	2,700	\$	3,200	\$	-	\$ -	\$	-	\$	-	\$	-	\$	(3,200)	-100.00%
1001-10-15109-0700-153385	HEALTH OFFICE EXPENSE	\$	995	\$	228	\$	1,800	\$	1,800	\$ -	\$	-	\$	-	\$	1,800	\$	-	0.00%
1001-10-15109-0700-153390	HEALTH OPERATING EXPENSE	\$	5,199	\$	1,210	\$	3,050	\$	3,050	\$ -	\$	-	\$	-	\$	3,050	\$	-	0.00%
1001-10-15109-0700-153579	HEALTH VEHICLE FUEL	\$	910	\$	371	\$	1,069	\$	977	\$ -	\$	-	\$	-	\$	977	\$	(92)	-8.61%
1001-10-15109-0700-153580	HEALTH VEHICLE EXPENSE	\$	1,098	\$	943	\$	740	\$	740	\$ -	\$	-	\$	-	\$	740	\$	-	0.00%
	TOTAL HEALTH DEPARTMENT	\$	268,414	\$	166,617	\$	350,000	\$	335,814	\$ -	\$	-	\$	-	\$	335,814	\$	(14,187)	-4.05%
SOCIAL SERVICES:	Dept 0710																		
1001-10-15109-0710-150005	SOC SVC SALARY PT	\$	75,631	\$	43,572	\$	95,093	\$	95,145	\$ -	\$	-	\$	-	\$	95,145	\$	52	0.06%
1001-10-15109-0710-151820	SOC SVC RELIEF	\$	93	\$	-	\$	1,000	\$	1,000	\$ -	\$	-	\$	-	\$	1,000	\$	-	0.00%
1001-10-15109-0710-153385	SOC SVC OFFICE EXPENSE	\$	697	\$	132	\$	1,250	\$	950	\$ -	\$	-	\$	-	\$	950	\$	(300)	-24.00%
1001-10-15109-0710-153390	SOC SVC OPERATING EXPENSE	\$	1,070	\$	79	\$	2,622	\$	2,622	\$ -	\$	-	\$	-	\$	2,622	\$	-	0.00%
1001-10-15109-0710-153485	SOC SVC R & M EQUIPMENT	\$	1,837	\$	926	\$	3,964	\$	3,849	\$ -	\$	-	\$	-	\$	3,849	\$	(115)	-2.90%
1001-10-15109-0710-153563	SOC SVC ELECTRIC	\$	4,793	\$	3,918	\$	5,600	\$	5,600	\$ -	\$	-	\$	-	\$	5,600	\$	-	0.00%
1001-10-15109-0710-153564	SOC SVC HEAT	\$	2,290	\$	502	\$	3,008	\$	2,699	\$ -	\$	-	\$	-	\$	2,699	\$	(309)	-10.27%
1001-10-15109-0710-153565	SOC SVC UTILITIES OTHER	\$	2,809	\$	1,359	\$	3,050	\$	3,225	\$ -	\$	-	\$	-	\$	3,225	\$	175	5.74%
	TOTAL SOCIAL SERVICES	\$	89,220	\$	50,487	\$	115,587	\$	115,090	\$ -	\$	-	\$	-	\$	115,090	\$	(497)	-0.43%
						_		_			-						_	4	
	TOTAL HEALTH & WELFARE	Ş	357,634	Ş	217,104	Ş	465,587	Ş	450,904	\$ -	Ş	-	<b>Ş</b>	-	\$	450,904	Ş	(14,683)	-3.15%

### **LIBRARY, PARKS & RECREATION**

ACCOUNT	ACCOUNT DESCRIPTION	F	ISCAL YEAR	FISCAL YEAR		FISCAL YEAR		FISC	CAL	YEAR 2025-2	026					BUDG	GET
			2023-2024	2024-2025		2024-2025		,	ADJU	JSTMENTS			BUDGET AS			CHANGE	FROM
CULTURE & RECREATION	DEPTS 0800 - 0810			12/31/24		REVISED	SUBMITTED	FIRST		TOWN		TOTAL	PROPOSED BY	ГНЕ		0	
LIBRARY:	Dept 0800		ACTUAL	YTD ACTUAL	T	BUDGET	BY DEPTS	SELECTMAN	-	COUNCIL	ADJ	USTMENTS	TOWN COUNC	CIL	\$ (	CHG	% CHG
1001-10-15111-0800-150001	LIBRARY SALARY ADMIN	\$	87,904	\$ 46,6	14 5	\$ 93,500	\$ 93,500	\$ -	\$	-	\$	-	\$ 93,	500	\$	-	0.00%
1001-10-15111-0800-150003	LIBRARY SALARY OTHER	\$	306,365	\$ 145,4	)1 (	\$ 329,243	\$ 330,794	\$ -	\$	-	\$	-	\$ 330,	794	\$	1,552	0.47%
1001-10-15111-0800-150005	LIBRARY SALARY PT	\$	248,160	\$ 127,1	27 5	\$ 267,801	\$ 289,319	\$ -	\$	-	\$	-	\$ 289,	319	\$	21,519	8.04%
1001-10-15111-0800-151850	LIBRARY BOOKS	\$	40,414	\$ 20,8	17 5	\$ 44,840	\$ 45,040	\$ -	\$	-	\$	-	\$ 45,	040	\$	200	0.45%
1001-10-15111-0800-151855	LIBRART BIBLIOMATION	\$	48,400	\$ 46,2	17 5	\$ 49,780	\$ 49,244	\$ -	\$	-	\$	-	\$ 49,	244	\$	(536)	-1.08%
1001-10-15111-0800-151860	LIBRARY MATERIALS	\$	37,975	\$ 25,0	22 \$	\$ 40,500	\$ 43,127	\$ -	\$	-	\$	-	\$ 43,	127	\$	2,627	6.49%
1001-10-15111-0800-153385	LIBRARY OFFICE EXPENSE	\$	10,133	\$ 6,3	8 8	\$ 11,777	\$ 13,340	\$ -	\$	-	\$	-	\$ 13,	340	\$	1,563	13.27%
1001-10-15111-0800-153485	LIBRARY R & M EQUIPMENT	\$	34,017	\$ 13,3	20 \$	\$ 36,329	\$ 36,310	\$ (500)	\$	-	\$	(500)	\$ 35,	810	\$	(519)	-1.43%
1001-10-15111-0800-153563	LIBRARY ELECTRIC	\$	62,868	\$ 42,0	99 \$	\$ 65,000	\$ 66,011	\$ -	\$	-	\$	-	\$ 66,	011	\$	1,011	1.56%
1001-10-15111-0800-153564	LIBRARY HEAT	\$	17,344	\$ 4,1	50 \$	\$ 22,000	\$ 17,344	\$ -	\$	-	\$	-	\$ 17,	344	\$	(4,656)	-21.16%
1001-10-15111-0800-153565	LIBRARY UTILITIES OTHER	\$	3,541	\$ 1,5	33	\$ 3,827	\$ 3,719	\$ -	\$	-	\$	-	\$ 3,	719	\$	(108)	-2.82%
	TOTAL LIBRARY	\$	897,121	\$ 478,6	39 5	\$ 964,596	\$ 987,748	\$ (500)	\$		\$	(500)	\$ 987,	248	\$	22,652	2.35%
								Ì									
PARKS & RECREATION:	Dept 0810																
1001-10-15111-0810-150001	P & R SALARY ADMIN	\$	87,904	\$ 46,6	14 5	\$ 93,600	\$ 93,600	\$ -	\$	-	\$	-	\$ 93,	600	\$	-	0.00%
1001-10-15111-0810-150003	P & R SALARY OTHER	\$	150,475	\$ 75,9	50 \$	\$ 159,440	\$ 161,540	\$ -	\$	-	\$	-	\$ 161,	540	\$	2,100	1.32%
1001-10-15111-0810-150005	P & R SALARY PT	\$	190,261	\$ 119,3	99 \$	\$ 185,731	\$ 192,238	\$ -	\$	-	\$	-	\$ 192,	238	\$	6,507	3.50%
1001-10-15111-0810-150015	P & R OVERTIME	\$	-	\$ -	9	\$ 2,952	\$ 2,952	\$ -	\$	-	\$	-	\$ 2,	952	\$	0	0.01%
1001-10-15111-0810-151910	P & R VENDOR	\$	2,209	\$ 8	57 \$	\$ 3,000	\$ 3,000	\$ -	\$	-	\$	-	\$ 3,	000	\$	-	0.00%
1001-10-15111-0810-151920	P & R PARK IMPROVMENTS	\$	14,005	\$ 9,8	32 \$	\$ 19,185	\$ 50,053	\$ (25,308)	\$	-	\$	(25,308)	\$ 24,	745	\$	5,560	28.98%
1001-10-15111-0810-153045	P & R BUILDING & GROUND MAINTENANCE	\$	31,985	\$ 8,5	38	\$ 54,082	\$ 59,000	\$ (1,700)	\$	-	\$	(1,700)	\$ 57,	300	\$	3,218	5.95%
1001-10-15111-0810-153145	P & R EQUIPMENT EXPENSE	\$	-	\$ -	,	\$ -	\$ -	\$ -	\$	-	\$	-	\$	-	\$	-	0.00%
1001-10-15111-0810-153385	P & R OFFICE EXPENSE	\$	4,802	\$ 3	)2 (	\$ 5,300	\$ 5,550	\$ -	\$	-	\$	-	\$ 5,	550	\$	250	4.72%
1001-10-15111-0810-153390	P & R OPERATING EXPENSE	\$	6,669	\$ 3,1	24 \$	\$ 8,700	\$ 9,100	\$ -	\$	-	\$	-	\$ 9,	100	\$	400	4.60%
1001-10-15111-0810-153563	P & R ELECTRIC	\$	43,645	\$ 26,6	38	\$ 45,232	\$ 56,897	\$ -	\$	-	\$	-	\$ 56,	897	\$	11,665	25.79%
1001-10-15111-0810-153564	P & R HEAT	\$	12,049	\$ 5,0	66	\$ 14,016	\$ 16,000	\$ (3,425)	\$	-	\$	(3,425)	\$ 12,	575	\$	(1,441)	-10.28%
1001-10-15111-0810-153565	P & R UTILITIES OTHER	\$	22,677	\$ 15,2	)6	\$ 24,602	\$ 33,893	\$ -	\$	-	\$	-	\$ 33,	893	\$	9,291	37.76%
1001-10-15111-0810-153579	P & R VEHICLE FUEL	\$	1,623	\$ -	Ş	\$ 1,557	\$ 3,000	\$ -	\$	-	\$	-	\$ 3,	000	\$	1,443	92.68%
1001-10-15111-0810-153580	P & R VEHICLE EXPENSE	\$	1,183	\$ -	9	\$ 3,650	\$ 4,000	\$ -	\$	-	\$	-	\$ 4,	000	\$	350	9.59%
	TOTAL PARKS AND RECREATION	\$	569,485	\$ 311,6	76	\$ 621,047	\$ 690,822	\$ (30,433)	\$	-	\$	(30,433)	\$ 660,	389	\$	39,342	6.33%
	TOTAL CULTURE & RECREATION	\$	1,466,606	\$ 790,3	55	\$ 1,585,643	\$ 1,678,571	\$ (30,933)	\$		\$	(30,933)	\$ 1,647,	638	\$	61,995	3.91%

# **BOARD OF EDUCATION**

ACCOUNT	ACCOUNT DESCRIPTION	FIS	SCAL YEAR	FISCAL YE	AR	FISCAL YEAR		FISCAL YEAR 2025-2026							BUDGET		3ET		
		20	023-2024	2024-202	25	2024-2025			ADJUSTMENTS		ADJUSTMENTS			BUDO	GET AS		CHANGE	FROM	
				12/31/2	4	REVISED		SUBMITTED		FIRST	T	own		TOTAL	PROPOSI	ED BY THE		0	
<b>BOARD OF EDUCATION</b>	Dept 0900		ACTUAL	YTD ACTU	AL	BUDGET		BY DEPTS	s	SELECTMAN	co	UNCIL	ADJ	IUSTMENTS	TOWN	COUNCIL		\$ CHG	% CHG
1001-10-15113-0900-151970	MONROE PUBLIC SCHOOLS	\$	66,568,513	\$ 31,532	2,302	\$ 71,464,259	\$	75,767,629	\$	(1,850,000)	\$	-	\$	(1,850,000)	\$ 7	73,917,629	\$	2,453,370	3.43%
TBD	TEACHERS' RETIREMENT BOARD	\$	-	\$	-	\$ -	\$	-	\$	-	\$	-	\$	-	\$	-	\$	-	0.00%
	TOTAL EDUCATION	\$	66,568,513	\$ 31,532	2,302	\$ 71,464,259	\$	75,767,629	\$	(1,850,000)	\$	-	\$	(1,850,000)	\$ 7	73,917,629	\$	2,453,370	3.43%

The complete 2025-26 Board of Education Budget

Is located on the Monroe Public Schools website.

Click here to be directed to the BOE Budgets.

# **DEBT SERVICE AND OTHER APPROPRIATIONS**

ACCOUNT	ACCOUNT DESCRIPTION		FISCAL YEAR	FISCAL YEAR		FISCAL YEAR				FISC	CAL	YEAR 2025-2	026				BUDGET		GET
			2023-2024	2024-2025		2024-2025				,	ADJ	USTMENTS				BUDGET AS		CHANGE	FROM
				12/31/24		REVISED		SUBMITTED		FIRST		TOWN		TOTAL	PR	ROPOSED BY THE		2024-25 TO	2025-26
DEBT SERVICE	Dept 0950		ACTUAL	YTD ACTUAL		BUDGET		BY DEPTS	5	SELECTMAN		COUNCIL	AD	DJUSTMENTS	Т	OWN COUNCIL		\$ CHG	% CHG
1001-10-15115-0950-152000	DEBT SVC BOND REDEMPTION	\$	5,060,000	\$ 1,785,000	) \$	4,355,000	\$	4,195,000	\$	-	\$	-	\$	-	\$	4,195,000	\$	(160,000)	-3.67%
1001-10-15115-0950-152001	DEBT SVC NEW DEBT	\$	-	\$ -	\$	139,250	\$	120,000	\$	-	\$	-	\$	-	\$	120,000	\$	(19,250)	-13.82%
1001-10-15115-0950-152005	DEBT SVC BOND PREMIUM	\$	(131,381)	\$ -	\$	(471,736)	\$	(457,023)	\$	-	\$	-	\$	-	\$	(457,023)	\$	14,713	-3.12%
1001-10-15115-0950-152010	DEBT SVC BOND INTEREST	\$	855,075	\$ 341,625	\$	652,475	\$	746,900	\$	-	\$	-	\$	-	\$	746,900	\$	94,425	14.47%
1001-10-15115-0950-152015	DEBT SVC LEASE PAYMENTS	\$	18,602	\$ 5,117	\$	18,000	\$	25,000	\$	-	\$	-	\$	-	\$	25,000	\$	7,000	38.89%
	TOTAL DEBT SERVICE	\$	5,802,296	\$ 2,131,742	\$	4,692,989	\$	4,629,877	\$	-	\$	-	\$	-	\$	4,629,877	\$	(63,112)	-1.34%
OTHER APPROPRIATIONS	Dept 0999																		!
1001-10-15125-0999-152200	EMS VEHICLE REPLACEMENT	\$	80,000	\$ 80,000	) \$	80,000	\$	80,000	\$	-	\$	-	\$	-	\$	80,000	\$	-	0.00%
1001-10-15125-0999-152205	PLAN OF CONS & DEV (POCD)	\$	7,500	\$ 7,500	\$	7,500	\$	7,500	\$	-	\$	-	\$	-	\$	7,500	\$	-	0.00%
1001-10-15125-0999-152210	REVALUATION CAPITAL EXP	\$	70,000	\$ 70,000	\$	70,000	\$	70,000	\$	-	\$	-	\$	-	\$	70,000	\$	-	0.00%
1001-10-15125-0999-152215	POLICE HEART & HYPERTENSION	\$	20,000	\$ 20,000	) \$	20,000	\$	20,000	\$	-	\$	-	\$	-	\$	20,000	\$	-	0.00%
1001-10-15125-0999-152217	MONROE BICENTENIAL	\$	35,000	\$ -	\$	-	\$	-	\$	-	\$	-	\$	-	\$	-	\$	-	100.00%
1001-10-15125-0999-152218	MUNICIPAL IT PLAN	\$	30,000	\$ 35,500	\$	35,500	\$	35,500	\$	-	\$	-	\$	-	\$	35,500	\$	-	0.00%
1001-10-15125-0999-152219	CAPITAL RESERVE	\$	244,368	\$ 273,586	\$	273,586	\$	243,593	\$	-	\$	-	\$	-	\$	243,593	\$	(29,993)	-10.96%
1001-10-15125-0999-152224	LEGAL APPROPRIATION	\$	10,000	\$ 10,000	\$	10,000	\$	10,000	\$	-	\$	-	\$	-	\$	10,000	\$	-	0.00%
	TOTAL APPROPRIATIONS	\$	496,868	\$ 496,586	\$	496,586	\$	466,593	\$	- [	\$	-	\$	-	\$	466,593	\$	(29,993)	-6.04%
TRANSFERS OUT:																			
1001-10-15125-0999-152999	GENERAL FUND TRANSFER OUT	\$	4,505,000	\$ -	\$	-	\$	-			\$	-	\$	-	\$	-	\$	-	0.00%
	TOTAL TRANSFERS OUT	\$	4,505,000	\$ -	\$	-	\$		\$	-	\$	-	\$	-	\$		\$	-	0.00%
	TOTAL OTHER APPROPRIATIONS	\$	5,001,868	\$ 496,586	\$	496,586	\$	466,593	\$	-	\$	-	\$	-	\$	466,593	\$	(29,993)	-6.04%
TOTAL EXPENDITURES:		Ś	101,222,321	\$ 46,831,274		104,109,694	¢	110,126,929	ذ	(3,057,798)	ć		Ś	(3,057,798)		107,069,131	¢	2,959,437	2.84%
TOTAL EXPENDITURES:		ĮÞ	101,222,321	ې 40,031,274	, j	104,105,694	ş	110,120,929	ş	(3,037,798)	ş	-	Ą	(3,037,798)	Ą	107,005,131	Ģ	4,333,437	2.84%



**DEPARTMENT DETAIL** 

# OFFICE OF THE FIRST SELECTMAN

Pursuant to the Town Charter, the First Selectman is the Chief Executive Officer of the Town. Some of the duties of the First Selectman's Office include:

- Administration and supervision of Town departments, agencies and offices.
- Participation at Town Council meetings and making reports to the Town Council; making recommendations to the Council for legislative action.
- Approval or veto of ordinances.
- Acting as the purchasing agent of the Town.
- Acting as the personnel director for the Town.
- Coordinating among boards, commissions, committees, agencies, authorities and other public bodies within the Town government.
- Acting as the bargaining agent for the Town in all labor and employment matters.

## **ORGANIZATION CHART**



BUDGET - OFFICE OF THE FIRST SELECTMAN		23-24	24-25	24-25	25-26	25-26	25-26	25-26	25-26	2024-2025 TO	2025-2026
EXPENDITURES:	Dept 0005	<u>Actual</u>	YTD 12/31/24	Final Budget	Department	FS Adj	TC Adj	BOF Adj	Total Budget	<u>\$ CHG</u>	% CHG
1001-10-15101-0005-150001 FIRST SEL	ECTMAN SALARY ADMIN	103,895	51,947	103,895	103,895	-	-	-	103,895	-	0.00%
1001-10-15101-0005-150003 FIRST SEL	ECTMAN SALARY OTHER	107,227	58,471	119,000	119,000	-	-	-	119,000	0	0.00%
1001-10-15101-0005-150005 FIRST SEL	ECTMAN SALARY PT	-	-	-	42,900	-	-	-	42,900	42,900	0.00%
1001-10-15101-0005-153385 FIRST SEL	ECTMAN OFFICE EXP	2,467	770	4,200	4,200	-	-	-	4,200	-	0.00%
1001-10-15101-0005-153579 FIRST SEL	ECTMAN VEHICLE FUEL	1,917	1,144	882	2,669	-	-	-	2,669	1,787	202.61%
1001-10-15101-0005-153580 FIRST SEL	ECTMAN VEHICLE EXP	269	-	250	250	-	-	-	250	-	0.00%
TOTAL FII	RST SELCTMAN:	215,775	112,333	228,227	272,914	-	-	-	272,914	44,687	19.58%

## SALARY DETAIL - OFFICE OF THE FIRST SELECTMAN

		Budget	Budget	
	Dept 0005	24-25	25-26	_
1001-10-15101-0005-150001	First Selectman	103,895	103,895	
	Total Admin:	103,895	103,895	
1001-10-15101-0005-150003	Administrative Assistant Longevity	70,000	70,000 -	
	Office & Communications Assistant	49,000	49,000	
	Longevity		-	
	Total Other:	119,000	119,000	•
1001-10-15101-0050-150005	Grant Writer/Special Pojects Coordinator		42,900	Moved from EDD
		-	42,900	•
	Total First Selectman:	222,895	265,795	<u>-</u>
	Headcount-FT	3	3	
	Headcount-PT	-	1	

SALARY SUMMARY	24-25	<u>25-26</u>
FIRST SELECTMAN SALARY ADMIN	103,895	103,895
FIRST SELECTMAN SALARY OTHER	119,000	119,000
FIRST SELECTMAN SALARY PT	-	-
	222,895	222,895

## **BUDGET - OFFICE OF THE FIRST SELECTMAN**

EXPENDITURES	24-25	25-26	25-26	25-26	25-26	25-26	
1001-10-15101-0005-153385 FIRST SELECTMAN OFFICE EXP	Final Budget	Department	FS Adj	TC Adj	BOF Adj	Total Budget	Explanation
Office supplies	1,800	1,800				1,800	
Supplies for public recognition (plaques, certificates, proclamations)	600	600				600	
Meeting registrations and expenses	800	800				800	
Postage	300	300				300	
Legal notices	300	300				300	
Toner Cartridges	400	400				400	
	4,200	4,200	-	-	-	4,200	
	24-25	25-26	25-26	25-26	25-26	25-26	
1001-10-15101-0005-153579 FIRST SELECTMAN VEHICLE FUEL	Final Budget	Department	FS Adj	TC Adj	BOF Adj	Total Budget	Explanation
	882	2,669				2,669	Trend
	882	2,669	-	-	-	2,669	
	24-25	25-26	25-26	25-26	25-26	25-26	
1001-10-15101-0005-153580 FIRST SELECTMAN VEHICLE EXP	Final Budget	Department	FS Adj	TC Adj	BOF Adj	Total Budget	Explanation
	250	250				250	
	250	250	-	-	-	250	

# TOWN ATTORNEY

<b>BUDGET - TOWN ATTORNEY</b>		23-24	24-25	24-25	25-26	25-26	25-26	25-26	25-26	2024-2025 1	O 2025-2026
EXPENDITURES:	<u>Dept 0005</u>	<u>Actual</u>	YTD 12/31/24	Final Budget	Department	FS Adj	TC Adj	BOF Adj	Total Budget	<u>\$ CHG</u>	% CHG
1001-10-15101-0007-150100	GENERAL & SPECIAL COUNSEL, INCLUDING LITIGATION	233,776	126,299	280,000	280,000	-	-	-	280,000	-	0.00%
1001-10-15101-0007-153385	TOWN ATTORNEY OFFICE EXPENSE	-	-	500	500	_	-	-	500	-	0.00%
	TOTAL TOWN ATTORNEY:	233,776	126,299	280,500	280,500	-	-	-	280,500	-	0.00%

EXPENDITURES		24-25	25-26	25-26	25-26	25-26	25-26	
1001-10-15101-0007-150100	GENERAL & SPECIAL COUNSEL, INCLUDING LITIGATION	Final Budget	Department	FS Adj	TC Adj	BOF Adj	Total Budget	Explanation
		280,000	280,000				280,000	Includes Town Attorney and special council, such as
							-	labor, land use, pension and litigation.
		280,000	280,000	-	-	-	280,000	
		24-25	25-26	25-26	25-26	25-26	25-26	
1001-10-15101-0007-153385	TOWN ATTORNEY OFFICE EXPENSE	Final Budget	Department	FS Adj	TC Adj	BOF Adj	Total Budget	Explanation
		500	500				500	
		500	500	-	-	-	500	

# **TOWN COUNCIL**

The legislative branch of government for Monroe is the Town Council. The Town Charter states the following:

## Chapter II, Section 1 - The Town Council:

The legislative power in the Town shall be vested in a Town Council consisting of nine members, elected at large, hereinafter referred to as the "Council." The members of the Council shall serve without compensation, except for the reimbursement of actual expenses incurred in the performance of official duties. No member of the Council shall hold any appointed office of profit under the government of the Town of Monroe or be appointed to any office of profit under the government of said Town during the term of office and for one year thereafter.

# **Chapter II, Section 4 - General Powers & Duties:**

The Council shall have the powers and duties which, on the effective date of this Charter, were conferred by law upon officers, boards and commissions of said Town existing immediately prior to such date, except as otherwise specifically provided in this Charter. The legislative power of the Town shall be vested in the Council, except as limited or otherwise provided in this Charter. The Council's powers shall include but not necessarily be limited to the following powers, to the extent that the same are not limited or otherwise inconsistent with this Charter:

The power to enact, amend or repeal ordinances.

The power to create or abolish by ordinance boards, commissions, departments and offices of the Town.

The power to accept roads.

The power to approve and authorize contracts to which the Town is a party or in which the Town has an interest.

The Council, in adopting ordinances, is authorized to incorporate by reference any nationally recognized code, rules or regulations that have been published or any code officially adopted by any administrative agency of the State of Connecticut or any subdivision thereof; provided, however, that upon the adoption of any such ordinance wherein any such code, rules or regulations or portions thereof have been incorporated by reference, there shall be maintained two copies of such code, rules or regulations in the office of the Town Clerk for examination by the public.

The Council shall create, maintain and update from time to time a policy handbook, which shall be separate and distinct from the minutes of the Council meetings. Such policy handbook of the Council shall be a cumulative record of all policy statements adopted by the Council, and a copy of said policy handbook shall be available for public inspection in the office of the Town Clerk.

# **Chapter VIII, Section 4 - Duties of the Town Council on the Budget:**

The Town Council, except as otherwise provided by this Charter, has such powers and duties relating to the Town budget and the Board of Education budget as are set forth in the Connecticut General Statutes. The Council shall review the Town budget and shall make such revisions as it deems desirable consistent with the welfare and the resources of the Town. During its review of the budget, the Council shall hold one public hearing, at which time any elector or taxpayer may have an opportunity to be heard regarding the Town budget as proposed by the First Selectman. Not later than March 15 of each year, the Council shall forward their proposed budget to the Board of Finance.

BUDGET - TOWN COUNCIL		23-24	24-25	24-25	25-26	25-26	25-26	25-26	25-26	2024-2025 TC	2025-2026
EXPENDITURES:	Dept 0010	<u>Actual</u>	YTD 12/31/24	Final Budget	Department	FS Adj	TC Adj	BOF Adj	Total Budget	\$ CHG	% CHG
1001-10-15101-0010-150021 TOWN CC	OUNCIL CLERK	3,900	-	3,900	3,900	-	-	-	3,900	-	0.00%
1001-10-15101-0010-153385 TOWN CC	OUNCIL OFFICE EXPENSE	625	-	800	800	-	-	-	800	-	0.00%
TOTALTO	WN COUNCIL:	4,525	-	4,700	4,700	-	-	-	4,700	-	0.00%

#### **SALARY DETAIL - TOWN COUNCIL**

		Budget	Budget
<u>Dep</u>	t 0010	24-25	25-26
1001-10-15101-0010-150021 Town Council Clerk		3,900	3,900
	Total Clerk:	3.900	3.900

#### Salaries Summary:

	Total Clerk:	3,900	3,900
Headcount-FT		-	-
Headcount-PT		-	-

#### **BUDGET - TOWN COUNCIL**

EXPENDITURES:	24-25	25-26	25-26	25-26	25-26	25-26	
1001-10-15101-0010-153385 TOWN COUNCIL OFFICE EXPENSE	Final Budget	Department	FS Adj	TC Adj	BOF Adj	<b>Total Budget</b>	Explanation
Legal Ads	500	500				500	Ordinances
Office Supplies	100	100				100	
Budget meeting expenses	200	200				200	
	800	800	-	-	-	800	

# **BOARD OF FINANCE**

The Board of Finance has the following duties as prescribed by the Town Charter:

# **Chapter VIII, Section 5**

The Board of Finance, except as otherwise provided by this Charter, has such powers and duties relating to the Town budget and the Board of Education budget as set forth in the Connecticut General Statutes for boards of finance. Upon receipt of the budget as proposed by the Town Council, the Board of Finance shall review the same and shall make such revisions as it deems desirable consistent with the welfare and resources of the Town. During its review process of the budget, the Board of Finance shall hold one public hearing, at which such time the electors and taxpayers of the Town shall have an opportunity to be heard regarding the budget as proposed by the Town Council. After such meetings and hearings, the Board shall prepare its final proposed annual budget and shall deliver the same to the First Selectman not later than April 20 of each year.

# **Chapter VIII, Section 7(g)**

Upon request of the First Selectman, the Board of Finance may transfer any unencumbered appropriation, balance or portion thereof from one office, agency, board or commission to another within the fiscal year after notice by the First Selectman to the affected office or agency, board or commission. No transfer shall be made from any appropriations for debt service or other statutory charges.

# **Chapter VIII, Section 7(i)**

The Board of Finance shall provide a contingency fund not to exceed 1/2 of one mill of the grand list within the annual budget to cover unexpected conditions or requirements. Except as otherwise provided in this Charter, additional expense appropriations over and above the total amount of the approved annual budget shall not be made, except from the contingency fund. Appropriations from the contingency fund shall be approved by the First Selectman, the Council, and the Board of Finance.

<b>BUDGET - BOARD OF FINANCI</b>	<u> </u>	23-24	24-25	24-25	25-26	25-26	25-26	25-26	25-26	2024-2025 TO	2025-2026
EXPENDITURES:	Dept 0020	<u>Actual</u>	YTD 12/31/24	Final Budget	<u>Department</u>	FS Adj	TC Adj	BOF Adj	Total Budget	<u>\$ CHG</u>	% CHG
1001-10-15101-0020-150021	BOARD OF FINANCE CLERK	-	-	1,190	1,190	-	-	-	1,190	-	0.00%
1001-10-15101-0020-150200	BOARD OF FINANCE AUDIT EXP	60,000	51,035	51,035	86,700	(34,680)	-	-	52,020	985	1.93%
1001-10-15101-0020-150205	BOARD OF FINANCE CONTINGENCY	-	-	275,000	247,874	-	-	-	247,874	(27,126)	-9.86%
1001-10-15101-0020-153385	BOARD OF FINANCE OFFICE EXP	-	-	300	300	-	-	-	300	-	0.00%
	TOTAL BOARD OF FINANCE	60,000	51,035	327,525	336,064	(34,680)	-	-	301,384	(26,141)	-7.98%

#### SALARY DETAIL - BOARD OF FINANCE

			Buaget	Buaget
	Dept 0020		24-25	25-26
1001-10-15101-0020-150021	Board of Finance Clerk		1,190	1,190
		Total Clerk:	1,190	1,190

#### **Salaries Summary:**

	Total Clerk:	1,190	1,190
Headcount-FT		-	-
Headcount-PT		-	-

#### **BUDGET - BOARD OF FINANCE**

EXPENDITURES:		24-25	25-26	25-26	25-26	25-26	25-26	
1001-10-15101-0020-150200	BOARD OF FINANCE AUDIT EXP	Final Budget	Department	FS Adj	TC Adj	BOF Adj	Total Budget	Explanation
Audit Fees-split with Board o	f Education	51,035	86,700	(34,680)			52,020	6/30/25
		51,035	86,700	(34,680)	-	-	52,020	
		24-25	25-26	25-26	25-26	25-26	25-26	
1001-10-15101-0020-150205	BOARD OF FINANCE CONTINGENCY	Final Budget	Department	FS Adj	TC Adj	BOF Adj	Total Budget	Explanation
Pursuant to Chapter VIII, Sect	ion 7(i) of the Town Charter	275,000	247,874				247,874	
		275,000	247,874	-	-	-	247,874	
		24-25	25-26	25-26	25-26	25-26	25-26	
1001-10-15101-0020-153385	BOARD OF FINANCE OFFICE EXP	Final Budget	Department	FS Adj	TC Adj	BOF Adj	Total Budget	Explanation
Budget meeting expenses		300	300				300	
		300	300	-	-	-	300	

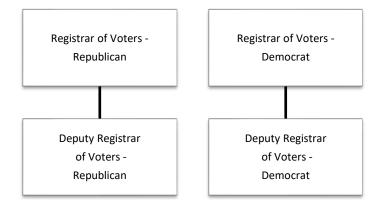
# REGISTRAR OF VOTERS

It is the mission of the Monroe Registrars of Voters (ROV) office to guarantee every eligible Monroe voter the opportunity to cast his/her vote in a safe and private environment; to maintain accurate records; to conduct fair and open elections and to remain impartial in all matters.

## **PRIMARY PROGRAMS & SERVICES**

- Registers voters from DMV, online, and in-person applications; ensures accuracy of voting records, conducts annual voter canvass, and maintains accurate records for the 13,710 active and 1,058 inactive voters in Monroe.
- Oversees the operation of the polls during general elections, primaries, referenda, town meetings and adjourned town meetings; appoints and trains Election Officials; prepares polling places; conducts Early Voting sessions and Same Day Registration sessions.
- Responsible for the maintenance, testing and security of the optical scan voting machines, the ballot marking systems for disabled voters (IVS) and all other equipment used in elections.
- Conducts mandated voter enrollment sessions before elections and special high school student (age 17) registration sessions.
- Collaborates with the Town Clerk's office to ensure the availability, eligibility and accurate counting of Absentee Ballots.
- Represents Monroe at mandated Registrars of Voters Association of Connecticut (ROVAC) and Secretary of State Conventions; Fairfield County ROVAC meetings, and any other special sessions required by the Secretary of State's office.

## **ORGANIZATION CHART**



#### SIGNIFICANT ACCOMPLISHMENTS

- From July 1<sup>st</sup> December 12<sup>th</sup>, added 1317 voters, changed the status of 1200 voters (including party changes), and removed 1076 voters from our list.
- Completed annual canvass of voters, including the processing of residents moving in/out of town, inactive voters, the identification and removal of duplicate registrations. This included a thorough review and contact with all registered voters who had not voted in 4+ years.
- Successful recruitment drive resulted in several new Election Officials, including Early Voting Officials.
- Continued significant improvements to our Election Official training programs, including:
  - o Improved online and in person training presentations for our Election Officials to reflect implementation of Early Voting.
  - o Officials trained for August Primary, Presidential Election and Budget Referendum.
  - Trained Election Officials to accommodate Early Voting voters as well as Same Day Registration Voters in the online Connecticut Voter Registration
     System (CVRS).
- Conducted August Primary, Presidential Election and Budget Referendum.
- Successfully streamlined voting process to central polling location when statutorily allowed.
- Successfully implemented Early Voting for the August Primary (7 days) and Presidential Election (14 days).
- Successfully implemented 14 days of Same Day Registration for the Presidential Election.
- Implemented Budget Referendum voting using new tabulators.
- Addressed security at the polling places with input from the Monroe Police Department, including attending the DEHMS R1 Statewide Election Security
   Tabletop Exercise at Sacred Heart University.
- Drafted updated Emergency Election Procedures Plan to include Early Voting.
- Attended in person training sessions and conferences to address Early Voting, including training on changes to the Connecticut Voter Registration System and Election Management System for Early Voting and Same Day Registration.
- Implementation of new online Total Vote system (replacement for CVRS) for voter registration, including attending online and in person training sessions.
- Integrated additional legislative changes made to elections and election enforcement statutes.
- Attended monthly virtual training sessions with the Secretary of State and her staff.
- Continued to improve communication with Election Officials, school officials, Town Hall officials, and the Town Clerk's Office.

## **GOALS & OBJECTIVES**

- Implement new online Total Vote system (replacement for CVRS) for election management.
- Train Election Officials to accommodate Early Voting voters as well as Same Day Registration Voters in the new Total Vote system.
- Implementation of new tabulators at Early Voting and Same Day Registration, as directed by the Secretary of the State's Office.
- Bring updated draft Emergency Election Procedures Plan to Town Council for approval.
- Continue recruitment drive to increase the pool of Election Officials, particularly Moderators, Early Voting Officials and Same Day Registration Officials.
- Ongoing improvements to Election Official training in response to post-election Moderator feedback, legislative changes and implementation of Early Voting and Same Day Registration.
- Improve organization and efficiency of voting opportunities, including researching poll books.
- Accurate counting and reporting of election, primary and referenda results, including Absentee, Early Voting and Same Day Registration.
- Continue networking with other Registrar of Voters offices by attending Fairfield County and statewide meetings conducted by the Registrars of Voters Association of Connecticut and the Secretary of State.

## **BUDGET HIGHLIGHTS**

- Increase in Deputy Registrar Salary due to added work from Early Voting going forward.
- Decrease in ROV Clerk line due to central polling location for Budget Referendum and fewer elections in the upcoming fiscal year.
- Increase in ROV Equipment line due to need to replace aging/malfunctioning laptop for Early Voting use.
- Increase in ROV Office Expense line due to increased toner and postage costs.
- Increase in ROV R&M Equipment line due to increased maintenance costs of new tabulators from the State.
- Decrease in ROV Voting Expense due to reduced ballot need as non-Presidential Election year.

<b>BUDGET - REGISTRARS OF VOT</b>	ERS	23-24	24-25	24-25	25-26	25-26	25-26	25-26	25-26	2024-2025	TO 2025-2026
EXPENDITURES:	Dept 0030	<u>Actual</u>	YTD 12/31/24	Final Budget	<u>Department</u>	FS Adj	TC Adj	BOF Adj	Total Bud	<u>şet</u> <u>\$ CHG</u>	<u>% СНБ</u>
1001-10-15101-0030-150001	ROV SALARY ADMIN	47,000	28,200	56,400	56,400	-	-	-	\$ 56,	- 00	0.00%
1001-10-15101-0030-150003	ROV SALARY OTHER	27,191	13,695	27,390	28,000	-	-	-	\$ 28,	610	2.23%
1001-10-15101-0030-150005	ROV SALARIES PT	-	-	-	6,000	-	-	-	\$ 6,	6,000	0.00%
1001-10-15101-0030-150021	ROV CLERK	19,690	32,704	55,750	35,000	-	-	-	\$ 35,	(20,750)	-37.22%
1001-10-15101-0030-153145	ROV EQUIPMENT	-	-	500	1,500	-	-	-	\$ 1,	1,000	200.00%
1001-10-15101-0030-153385	ROV OFFICE EXPENSE	3,722	2,491	5,800	6,400	-	-	-	\$ 6,	600	10.34%
1001-10-15101-0030-153485	ROV R & M EQUIPMENT	3,210	1,500	3,000	5,100	-	-	-	\$ 5,	2,100	70.00%
1001-10-15101-0030-153595	ROV VOTING EXPENSE	11,283	15,256	26,600	18,000	-	-	-	\$ 18,	(8,600)	-32.33%
	TOTAL REGISTRAR OF VOTERS:	112,096	93,845	175,440	156,400	-	-	-	156,	(19,040)	-10.85%

Budget

#### SALARY DETAIL - REGISTRARS OF VOTERS

					Budget	Budget		
		Dep	t 0030		24-25	25-26		
	1001-10-15101-0030-150001	Registrar-Administra	tion		28,200	28,200		
	1001-10-15101-0030-150001	Registrar-Administra	tion		28,200	28,200		
			Total Administ	ration:	56,400	56,400		
	1001-10-15101-0030-150003	Deputy Registrar			13,695	14.000 PO	V requested inc	******
	1001-10-15101-0030-150003	Deputy Registrar			13,695		V requested inc	
	1001 10 13101 0030 130003	Deputy Registrar	Total	Other:	27,390	28,000	v requested me	
					,	,,,,,,		
	1001-10-15101-0030-150005				-		oved Poll Worke	rs to Payroll
			Total Part	t Time:	-	6,000		
		т	otal Registrar of \	/oters:	83,790	90,400		
		Headcount-FT			-	-		
		Headcount-PT			4	4		
		SALARY SUMMARY			24-25	<u>25-26</u>		
		ROV SALARY ADMIN			56,400	56,400		
		ROV SALARY OTHER ROV SALARIES PT			27,390	28,000 6,000		
		NOV SALAKIES PI		_	83,790	90,400		
BUDGET - REGISTRARS OF VOT	EDC				,. 50	55, 100		
EXPENDITURES:	LNJ	24-25	25-26	25-26	25-26	25-26	25-26	
1001-10-15101-0030-150021	ROV CLERK	Final Budget	Department	FS Adj	TC Adj	BOF Adj	Total Budget	Explanation
Primary Election-August 2024		19,700					-	
Presidential Election		31,300					-	
Referendum-budgeting for 2 v	otes	15,250	7,200				7,200	
Municpial Election		-	27,800				27,800	
Early Voting Grant		(10,500) <b>55,750</b>	35,000				35,000	<moved \$6,000="" 150005<="" payroll="" td="" to=""></moved>
		33,730	33,000	_	-	-	33,000	(Wildved 30,000 to Payroll 130003
		24-25	25-26	25-26	25-26	25-26	25-26	
1001-10-15101-0030-153145	ROV EQUIPMENT	Final Budget	Department	FS Adj	TC Adj	BOF Adj	Total Budget	
Replace ROV equipment		500	1,500				1,500	Increase due to laptop replacement for Early Voting
		500	1,500		-		1,500	
			,				,	
		24-25	25-26	25-26	25-26	25-26	25-26	
1001-10-15101-0030-153385	ROV OFFICE EXPENSE	Final Budget	Department	FS Adj	TC Adj	BOF Adj	Total Budget	•
Professional dues, conference annual canvass, office supplies	s, postage for voter registration and	5,000	6,400				6,400	Increase due to increased toner and postage costs
	tment campaign for election workers.						_	
New Registrar Certification Pro		800					-	
		5,800	6,400	-	-	-	6,400	
		24-25	25-26	25-26	25-26	25-26	25-26	
1001-10-15101-0030-153485	ROV R & M EQUIPMENT	Final Budget	Department	FS Adj	TC Adj	BOF Adj	Total Budget	Explanation
Yearly maintenance agreemen		3,000	5,100				5,100	
							-	
		3,000	5,100	-	-	-	5,100	
		24-25	25-26	25-26	25-26	25-26	25-26	
1001-10-15101-0030-153595	ROV VOTING EXPENSE	Final Budget	Department	FS Adj	TC Adj	BOF Adj	Total Budget	Explanation
Printing ballots, coding for tab		26,600	18,000				18,000	
	orker meals, police security at polls,	-,,,					-	,
	ions and registration procedures,						-	
and Moderator certification/re	certification classes.						-	
							-	
		26,600	18,000	-	-	-	18,000	

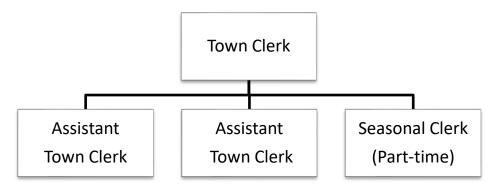
# OFFICE OF THE TOWN CLERK

The mission of the Monroe Town Clerk's Office is to provide the citizens of Monroe quality service in a courteous and efficient manner while conforming to State of Connecticut General Statutes, Secretary of the State of Connecticut and the Monroe Town Charter. Additional responsibilities include elections administration, act as the registrar of vital statistics, service veterans in conjunction with the Connecticut Department of Veterans Affairs, manage public records, maintain and publish municipal ordinances/town code, notice and record Town Meetings and act as custodian of the official Town Seal. The office is a resource for boards, commissions and elected officials.

## **PRIMARY PROGRAMS & SERVICES**

- Recording and permanently storing land records and maps.
- State's agent for permits and certificates and registrar of vital statistics. Issuance of liquor permits, notary public certificates, hunting and fishing licenses, trade name certificates, birth, marriage and death certificates, burial permits and dog licenses.
- Elections law administration through the Secretary of the State of Connecticut. Generates documents involving absentee ballots, sample ballots, creating the list of offices to be filled, candidate committees and campaign financing and legal ads.
- Serves as the Veterans Service Contact for the CT Department of Veterans Affair.
- Manage appointed and elected officials term dates. Keeper of the record for agendas, voting records and minutes of boards and commissions following the Freedom of Information Act.
- Maintain Municipal Ordinances/Town Code as well as clerk for Town Meetings.

# **ORGANIZATION CHART**



# **PERFORMANCE METRICS**

	<u>FY22</u>	<u>FY23</u>	<u>FY24</u>
Land Records	4,113	2933	2716
Dog Licenses	2,079	3200	1401
Marriage Licenses	203	180	178
Birth Records-copies of vitals	217	218	195
Death Records-copies of vitals	351	719	1070
Marriage Records-copies of vitals	295	255	261

## SIGNIFICANT ACCOMPLISHMENTS

- Successfully planned and organized 2024 Presidential Preference Primary for Absentee Ballot Voting/Poll Districts/Early Voting
- Successfully planned and implemented 2024 Federal (Presidential) General Election for Absentee Ballot Voting/Poll Districts/Early Voting
- Applied and awarded Historic Documents Preservation Grant FY25 allowing for land records to be available online dating back to March, 1963
- Implemented Property Fraud Alert System for Monroe residents
- Completed Secretary of the State's Security Awareness Training

# **GOALS & OBJECTIVES**

- Implementation of online dog license renewals.
- Apply for historic preservation grant FY26 to continue preservation projects.
- Monitor and manage the town's eCode program to ensure it is current.
- Focus on Veteran's Affairs as liaison to the Department of Veteran's Affairs.

# **BUDGET HIGHLIGHTS**

- Salary line decrease due to Assistant Town Clerk II new hire.
- Revenue projections stable based upon current trend.

<b>BUDGET - OFFICE OF THE TOW</b>	/N CLERK	23-24	24-25	24-25	25-26	25-26	25-26	25-26	25-26	2024-2025 TO	2025-2026
EXPENDITURES:	Dept 0040	<u>Actual</u>	YTD 12/31/24	Final Budget	<u>Department</u>	FS Adj	TC Adj	BOF Adj	<u>Total Budget</u>	<u>\$ CHG</u>	% CHG
1001-10-15101-0040-150001	TOWN CLERK SALARY ADMIN	74,005	37,003	74,005	74,005	-	-	-	74,005	-	0.00%
1001-10-15101-0040-150003	TOWN CLERK SALARY OTHER	86,857	34,240	91,908	91,452	-	-	-	91,452	(456)	-0.50%
1001-10-15101-0040-150005	TOWN CLERK SALARIES PT	315	1,149	4,335	4,517	-	-	-	4,517	182	4.21%
1001-10-15101-0040-150300	TOWN CLERK LAND RECORDS	14,626	8,768	22,780	22,780	(3,430)	-	-	19,350	(3,430)	-15.06%
1001-10-15101-0040-150305	TOWN CLERK VITAL STATISTICS	460	578	500	500	-	-	-	500	-	0.00%
1001-10-15101-0040-153385	TOWN CLERK OFFICE EXPENSE	4,911	2,881	3,900	4,400	-	-	-	4,400	500	12.82%
1001-10-15101-0040-153440	TOWN CLERK PRINTING	1,997	-	2,000	2,000	-	-	-	2,000	-	0.00%
1001-10-15101-0040-153595	TOWN CLERK VOTING EXPENSE	2,527	1,998	3,000	3,500	-	-	-	3,500	500	16.67%
	TOTAL TOWN CLERK:	185,698	86,617	202,428	203,155	(3,430)	-	-	199,725	(2,703)	-1.34%

<b>BUDGET - OFFICE OF THE TO</b>	WN CLERK	23-24	24-25	24-25	25-26	25-26	25-26	25-26	25-26	2024-2025 TO	2025-2026
REVENUES:	Dept 0040	<u>Actual</u>	YTD 12/31/24	Final Budget	Department	FS Adj	TC Adj	BOF Adj	Total Budget	\$ CHG	% CHG
1001-10-14003-140100	CANINE LICENSES REVENUE	1,070	695	500	500	-	-	-	500	-	0.00%
1001-10-14003-140185	TOWN CLERK'S FEES REVENUE	496,919	267,296	550,500	550,000	-	-	-	550,000	(500)	-0.09%
	497,989	267,991	551,000	550,500	-	-	-	550,500	(500)	-0.09%	

SALARY DETAIL - OFFICE OF TI	HE TOWN CLERK		Budget	Budget							
	Dept 0040	<u> </u>	24-25	25-26							
1001-10-15101-0040-150001	Town Clerk-Administration	on	74,005	74,005							
		Total Admin:	74,005	74,005	_						
1001-10-15101-0040-150003	Assistant Town Clerk II		48,763	48,763							
	Longevity		-	-							
	Assistant Town Clerk I		43,144	42,690	new hire FY25						
	Longevity	<u> </u>	-	-	_			_			
		Total Other:	91,908	91,452		Hours/yr	Hrly Rate \$ Amo	ount	Hours/yr	Hrly Rate	\$ Amount
						<u>24-25</u>	<u>24-25</u> <u>2</u>	1-2 <u>5</u>	<u>25-26</u>	<u>25-26</u>	25-26
1001-10-15101-0040-150005	Seasonal PT		4,335	4,517	_	276	\$ 15.69 \$	4,335	276	\$ 16.35	\$ 4,517
		Total PT:	4,335	4,517		_					
							SALARY SU	MMARY	24-25	25-26	
	T	otal Town Clerk: \$	170,248	\$ 169,975	_		TOWN CLERK SALARY	ADMIN	74,005	74,005	
							TOWN CLERK SALAR	Y OTHER	91,908	91,452	
	Headcount-FT	_	3	3			TOWN CLERK SAL	ARIES PT	4,335	4,517	
	Headcount-PT		1	1	]				\$ 170,248	\$ 169,975	

BUDGET - OFFICE OF THE TOWN CLERK							
EXPENDITURES:	24-25	25-26	25-26	25-26	25-26	25-26	
1001-10-15101-0040-150300 TOWN CLERK LAND RECORDS	Final Budget	Department	FS Adj	TC Adj	BOF Adj	Total Budget	Explanation
Special acid free paper and binders	1,000	1,000				1,000	
Land records management	21,780	21,780	(3,430)			18,350	Trend
	22,780	22,780	(3,430)	-	-	19,350	
	24-25	25-26	25-26	25-26	25-26	25-26	
1001-10-15101-0040-150305 TOWN CLERK VITAL STATISTICS	Final Budget	Department	FS Adj	TC Adj	BOF Adj	Total Budget	Explanation
Binders	300	300				300	
Special acid free paper for Vitals (Marriage & Birth)	200	200				200	
	500	500	-	-	-	500	
	24-25	25.26	25.26	25.26	25.26	25.26	
1001-10-15101-0040-153385 TOWN CLERK OFFICE EXPENSE	24-25 Final Budget	25-26 Department	25-26 FS Adi	25-26 TC Adi	25-26 BOF Adi	25-26 Total Budget	Explanation
General Office Supplies, postage, dues, meetings & legal notices	2,000	2,500	rs Auj	TC Auj	BOF Auj	2,500	Explanation
eCode360 yearly maintenance fee	1,200	1,200				1,200	
Toner Cartridges	700	700				700	
Totler Cartifuges	3,900	4,400	_	_		4,400	
	3,300	1,100				1,100	
	24-25	25-26	25-26	25-26	25-26	25-26	
1001-10-15101-0040-153440 TOWN CLERK PRINTING	Final Budget	Department	FS Adj	TC Adj	BOF Adj	Total Budget	Explanation
Updating and adding new town code/ordinances	2,000	2,000		-	·	2,000	·
						-	
	2,000	2,000	-	-	-	2,000	
	24-25	25-26	25-26	25-26	25-26	25-26	
1001-10-15101-0040-153595 TOWN CLERK VOTING EXPENSE	Final Budget	Department	FS Adj	TC Adj	BOF Adj	Total Budget	Explanation
Budget Postcard & Referendum/Town Meetings/Primary/	3,000	3,500				3,500	
	-					-	
	3,000	3,500	-	-	-	3,500	
DUDGET OFFICE OF THE TOWN CLEDY							
BUDGET - OFFICE OF THE TOWN CLERK REVENUE:	24-25	25-26	25-26	25-26	25-26	25-26	
1001-10-14003-0000-140100 CANINE LICENSES REVENUE	Final Budget	Department	FS Adj	TC Adj	BOF Adj	Total Budget	Explanation
Dog licenses	500	500	13 Auj	TC Auj	DOI Auj	500	Explanation
Dog nechises	300	300				-	
	500	500		_	_	500	
	24-25	25-26	25-26	25-26	25-26	25-26	
1001-10-14003-0000-140185 TOWN CLERK'S FEES REVENUE	Final Budget	Department	FS Adj	TC Adj	BOF Adj	Total Budget	Explanation
Land records, maps and indexing	550,000	550,000		-	-	550,000	-
· · · · · · · · · · · · · · · · · · ·						-	
	550,000	550,000	-	-	-	550,000	

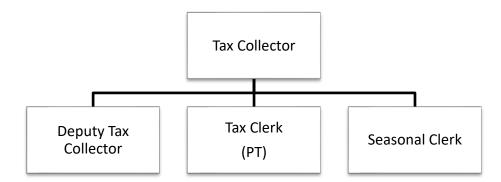
# OFFICE OF THE TAX COLLECTOR

The Tax Collector's Department mission is to serve the public in a courteous and efficient manner while providing the tax collection effort in conformance with applicable state statutes.

## **PRIMARY PROGRAMS & SERVICES**

- Collect current and delinquent taxes, representing over 92% of the total revenue for the Town.
- Mailing of tax bills, delinquent notices, balance due notices and intent to lien notices.
- Conduct tax sales.
- Process Certificate of Corrections and transfers.
- Track escrow and delinquent accounts, bankruptcies, and refunds.
- Produce and file tax liens.
- Interface with DMV, collection agencies, and auditors.
- Provide regular reporting to the Board of Finance and Director of Finance.
- Coordinate with vendor and Parks and Recreation Department for distribution of park stickers.

# **ORGANIZATION CHART**



# **PERFORMANCE METRICS**

	FY22	FY23	FY24
Collection Rate	99.05%	98.91%	98.90%

# **SIGNIFICANT ACCOMPLISHMENTS**

• Exceeded revenue target.

# **GOALS & OBJECTIVES**

• Maintain the traditionally high collection rate.

# **BUDGET HIGHLIGHTS**

- Full Time Salary line increase per union contract.
- Increases in postage, park stickers, vendor, and supply costs.

BUDGET - OFFICE OF THE TAX	X COLLECTOR	23-24	24-25	24-25	25-26	25-26	25-26	25-26	25-26	2024-2025 TO	2025-2026
EXPENDITURES:	<u>Dept 0050</u>	<u>Actual</u>	YTD 12/31/24	Final Budget	Department	FS Adj	TC Adj	BOF Adj	Total Budget	\$ CHG	<u>% CHG</u>
1001-10-15101-0050-150001	TAX COLL SALARY ADMIN	72,897	36,948	72,897	72,897	-	-	-	72,897	-	0.00%
1001-10-15101-0050-150003	TAX COLL SALARY OTHER	65,653	34,007	67,643	69,659	-	-	-	69,659	2,016	2.98%
1001-10-15101-0050-150005	TAX COLL SALARIES PT	19,994	9,982	26,933	27,779	-	-	-	27,779	846	3.14%
1001-10-15101-0050-153385	TAX COLLECTOR OFFICE EXP	44,606	12,128	51,150	55,344	(600)	-	-	54,744	3,594	7.03%
	TOTAL TAX COLLECTOR:	203,149	93,065	218,623	225,679	(600)	-	-	225,079	6,456	2.95%

SALARY DETAIL - OFFICE OF T	THE TAX COLLECTOR	Budget	Budget										
	<u>Dept 0050</u>	<u>24-25</u>	<u>25-26</u>										
1001-10-15101-0050-150001	Tax Collector-Administration	72,897	72,897	_									
	Total Admin:	72,897	72,897										
1001-10-15101-0050-150003	Certified Municipal Collector	67,193	69,209	union contractual increase									
	Tax Collector Assistant	-	-										
	Longevity	450	450										
	Overtime	<u> </u>	-	_									
	Total Other:	67,643	69,659	Hours/yr		Hrly Rate	\$ A	mount	Hours/yr	Н	Irly Rate	\$ A	Mount
				<u>24-25</u>		<u>24-25</u>		24-25	<u>25-26</u>		<u>25-26</u>		<u>25-26</u>
1001-10-15101-0050-150005	Seasonal Coverage	7,000	7,220	400	\$	17.50	\$	7,000	400	\$	18.05	\$	7,220
1001-10-15101-0050-150005	Part Time Salary	17,745	18,303	1,014	\$	17.50	\$	17,745	1,014	\$	18.05	\$	18,303
	Paid Time Off Coverage	2 100	2 256	125	¢	17.50	ć	2 100	125	Ś	18.05	ċ	2 256
	Paid Time Off Coverage	2,188	2,256		\$	17.50	<u>,</u>	2,188	125	Ş	18.05	<del>,</del>	2,256
	Total Part Time:	26,933	27,779				Þ	26,933				Þ	27,779

Total Tax Collector:	167,473	170,335
Headcount-FT	2	2
Headcount-PT	1	1

SALARY SUMMARY	<u>24-25</u>	<u>25-26</u>
TAX COLL SALARY ADMIN	72,897	72,897
TAX COLL SALARY OTHER	67,643	69,659
TAX COLL SALARIES PT	26,933	27,779
	167,473	170,335

#### **BUDGET - OFFICE OF THE TAX COLLECTOR**

EXPENDITURES:	24-25	25-26	25-26	25-26	25-26	25-26	
1001-10-15101-0050-153385 TAX COLLECTOR OFFICE EXP	Final Budget	Department	FS Adj	TC Adj	BOF Adj	Total Budget	Explanation
Postage and mailing services	14,370	15,550				15,550	postage increase
Tax Bills, (Forms and Printing, Park stickers and envelopes)	23,996	26,400	(600)			25,800	printing and sticker
Online Services (LexisNexis and Pacer)	2,824	2,824				2,824	
Legal notice and inserts	3,700	4,000				4,000	ct post
Rate Book printing	2,200	2,200				2,200	
Supplies	1,000	1,000				1,000	
Memberships and Schools	2,460	2,770				2,770	venue increases
Mileage	350	350				350	
Toner Cartridges	250	250				250	
	51,150	55,344	(600)	-	-	54,744	

# TOWN TREASURER

Pursuant to Chapter VI, Section 3 of the Town Charter, the Treasurer is the agent of the Town Deposit Fund.

BUDGET - TOWN TREASURER		23-24	24-25	24-25	25-26	25-26	25-26	25-26	25-26	2024-2025 To	2025-2026
EXPENDITURES:	Dept 0060	<u>Actual</u>	YTD 12/31/24	Final Budget	<u>Department</u>	FS Adj	TC Adj	BOF Adj	Total Budget	\$ CHG	<u>% CHG</u>
1001-10-15101-0060-150001 TREA	ASURY SALARY ADMIN	12,365	6,183	12,365	12,365	-	-	-	12,365	-	0.00%
1001-10-15101-0060-153385 TREASURY OFFICE EXPENSE		-	-	1,150	1,150	-	-	-	1,150	-	0.00%
тотл	AL TREASURER	12,365	6,183	13,515	13,515	-		-	13,515		0.00%

## **SALARY DETAIL - TOWN TREASURER**

		Budget	Budget
<u>Dept 0060</u>	_	24-25	25-26
1001-10-15101-0060-150001 Treasury Salary Admin		12,365	12,365
	Total Admin:	12.365	12.365

SALARY SUMMARY			
	Total Treasurer:	12,365	12,365
Headcount-FT		-	-
Headcount-PT		1	1

#### **SALARY DETAIL - TOWN TREASURER**

EXPENDITURES:	24-25	25-26	25-26	25-26	25-26	25-26	
1001-10-15101-0060-153385 TREASURY OFFICE EXPENSE	Final Budget	Department	FS Adj	TC Adj	BOF Adj	<b>Total Budget</b>	Explanation
Dues and Subcriptions	650	650				650	Reference materials
Conferences	350	350				350	Treasury related conferences
Supplies	150	150				150	
						-	
	1,150	1,150	-	-	-	1,150	

# **BOARDS & COMMISSIONS**

See Chapter IV, Sections 4-21 of the Town Charter for further details regarding the responsibilities of these Boards and Commissions.

<b>BUDGET - BOARDS &amp; COMMIS</b>	SSIONS	23-24	24-25	24-25	25-26	25-26	25-26	25-26	25-26	2024-2025 TO	2025-2026
EXPENDITURES:	Dept 0070	<u>Actual</u>	YTD 12/31/24	Final Budget	<u>Department</u>	FS Adj	TC Adj	BOF Adj	Total Budget	\$ CHG	% CHG
1001-10-15101-0070-150400	B&C ARCHIT REVIEW	-	-	-	-	-	-	-	-	-	0.00%
1001-10-15101-0070-150405	B&C BOARD OF ASSESS APPEALS	783	133	5,000	5,000	-	-	-	5,000	-	0.00%
1001-10-15101-0070-150410	<b>B&amp;C CONSERVATION COMMISSION</b>	222	-	520	600	-	-	-	600	80	15.38%
1001-10-15101-0070-150411	B&C EDC	-	-	150		-	-	-	-	(150)	-100.00%
1001-10-15101-0070-150415	B&C ETHICS BOARD	-	-	-		-	-	-	-	-	0.00%
1001-10-15101-0070-150416	B&C WATER POLLUTION	-	-	-		-	-	-	-	-	0.00%
1001-10-15101-0070-150420	B&C FARMER'S MARKET	400	-	3,000	3,000	-	-	-	3,000	-	0.00%
1001-10-15101-0070-150425	B&C HISTORIC DISTRICT	65	-	400	500	-	-	-	500	100	25.00%
1001-10-15101-0070-150430	B&C INLAND/WETLAND COMM	437	7,140	1,000	1,000	-	-	-	1,000	-	0.00%
1001-10-15101-0070-150434	B&C PENSION COMMITTEE	-	-	-		-	-	-	-	-	0.00%
1001-10-15101-0070-150435	B&C PLANNING &ZONING	901	-	1,250	1,250	-	-	-	1,250	-	0.00%
1001-10-15101-0070-150440	<b>B&amp;C ZONING BOARD OF APPEALS</b>	90	-	250	250	-	-	-	250	-	0.00%
1001-10-15101-0070-150441	B&C COMMISSION ON AGING	-	-	-	500	-	-	-	500	500	0.00%
1001-10-15101-0070-150442	B&C YOUTH COMMISSION		-	1,500	500	-	-	-	500	(1,000)	-66.67%
	TOTAL BOARDS AND COMMISSIONS	2,898	7,273	13,070	12,600	-	-	-	12,600	(470)	-3.60%

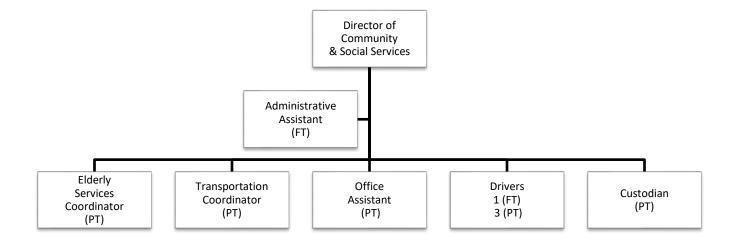
# COMMUNITY & SOCIAL SERVICES - SENIOR CENTER

The mission of the Senior Center is to create opportunities for mindful aging through physical activity, social engagement, creativity, lifelong learning and guidance, which creates a positive impact on our entire community.

## **PRIMARY PROGRAMS & SERVICES**

- Provide a balance of social, recreational, educational, wellness and financial programs for adults age 55 and older.
- Elderly Services offers a single point of entry for access to programs and services that support our seniors, their family and the community.
- Offer a non-medical, curb to curb transportation service for residents who are members age 60 and over or disabled.
- Conduct outreach to those in the community who are homebound.

## **ORGANIZATION CHART**



# PERFORMANCE METRICS -

## • SENIOR CENTER STATISTICS

YEAR	TOTAL EVENTS CHECK IN PER YEAR	TOTAL MEMBERS	VOLUNTEER CHECK IN
2022	7,661	418	773
2023	12,981	692	912
2024	15,196	712	1,128

#### • TRANSPORTATION SERVICES

SERVICE	RIDE	RS PER \	/EAR	DESCRIPTION					
Transportation	2022	2023	2024	Curb-to-Curb rides to medical appointments, grocery shopping, employment					
Car	912	1031	1374						
Bus 1	1778	1855	2064	Number of tring per vehicle					
Bus 2	NA	NA	795	Number of trips per vehicle					
Total Trips	2,690	2,886	4233						
Car	538	588	782						
Bus 1	977	1024	1150	Niveshau af magaan gaya duiyan man yahida					
Bus 2	NA	NA	408	Number of passengers driven per vehicle					
Total Passengers	1515	1612	2340						

## • CONGREGATE MEAL PROGRAMS

SERVICE	ATTEND	DEES PER	YEAR	DESCRIPTION
	2022	2023	2024	Congregate Meal Programs Through RW Solutions & SWCAA
Bills Drive In	714	2277	2526	Senior Dine Program – Restaurant-based Meal Program - flexible schedule & menu
Senior Café	0	1740	1378	Community Café at the Monroe Senior Center – held weekly on Wednesday

# • SENIOR SERVICES - INFORMATION, REFERRALS & ASSISTANCE

CED//ICE	NUMB	ER OF COI	NTACTS	DESCRIPTION
SERVICE	2022	2023	2024	DESCRIPTION
Energy Assistance	282	331	254	Alliance, Operation Fuel, Project Warmth, Utility Hardship, Below Budget & New Start
Nutrition	175	141	199	SNAP – Meals on Wheels, Food Pantry & Farmer's Market Coupons
Medicare Savings Plan	103	79	52	Low Income Subsidy & Applications
Medicaid	3	5	20	Claims & Applications

CEDVICE	NUMB	ER OF CON	NTACTS	DESCRIPTION
SERVICE	2022	2023	2024	DESCRIPTION
Insurance	268	267	119	Information &/or Enrollment in Special Needs Plan, Medicare Advantage Plan, Medicare Supplement Plans, Drug Plans; Assistance with Claims
Housing	43	52	42	Low Income, Skilled Nursing & Assisted Living
Financial	125	77	56	Senior Tax Credit, Renter's Rebate, Bill Assistance, Social Security
Legal	52	40	60	Conservator/Power of Attorney, Protective Services, Attorney, Wills/Trusts
In Home Services	165	223	169	Non-medical, Medical, CT Home Care, Respite, Lifeline, Personal Alarm, 911 Cell Phone, Code Red Sign Up, Well-being Check
Transportation	40	70	47	Monroe Senior, Bridgeport Transit, Private & Volunteer
Veteran	6	2	9	Benefits & Services
Evacuation List	1	1	8	Residents who would need assistance in an emergency or evacuation event
Support	268	69	95	Case Management / Education
Totals	1,533	1,376	1,024	
People Helped	862	697	748	Number of People Provided Information, Assistance, Etc.
New Contacts	119	89	53	New to Elderly Services

#### SIGNIFICANT ACCOMPLISHMENTS

- Hired Elderly Services Coordinator, Administrative Assistant and 2 new part time drivers.
- Received American Rescue Plan Act funds for programing, building upgrades and replacement of tables and chairs.
- Completed blind installation in building: program room doors and windows.
- Quench water system installed.
- Increase in rides and transportation services.
- Pole base covers purchased.
- Curb blocks purchased for parking spaces.
- Revamped volunteer program.
- Congregate Meal & Senior Dine Programs going strong.
- Continued collaboration with the Parks & Recreation department to offer indoor & outdoor pickleball.
- Continued success in applying for Title III grants through the Southwestern Connecticut Agency on Aging for programming (recreation, chore service, transportation) and caregiver assistance (information & assistance, education and, new this year, caregiver support). Grants allow us to offer various activities at no charge, to continue the monthly caregiver education series, and to now offer a monthly caregiver support session.

- TRIAD programs offered a variety of educational programs on senior health, wellness, scam and fraud education, healthy eating and more.
- Collaborated with the Health Department, Parks & Recreation, Edith Wheeler Memorial Library & EMS to hold third annual health & wellness fair including vaccinations, educational sessions and vendors.
- Part of Fall Prevention Team with Health Department, EMS.
- Collaborate with local businesses, home care agencies and health care facilities to offer free educational and recreational programs.

## **GOALS & OBJECTIVES**

- Increase efforts to collaborate with local partners and agencies to expand care service solutions for isolated seniors.
- Monitor and evaluate new trends in programming and activities to provide continued evolution of offerings.
- Introduce new opportunities for socialization and to promote social and emotional well-being.

# **BUDGET HIGHLIGHTS**

- Increase in Repair & Maintenance line due to additional vendors to provide general repair and maintenance to prevent major issues.
- Increases in fuel and utilities based upon current usage at significant price increases for gasoline (\$2.891513 per gallon), propane (\$1.599 per gallon), electricity (5%) and water (5%).
- Recreation activity funding will reduce out of pocket cost to members and increase participation in events and membership numbers.

BUDGET - SENIOR CENTER		23-24	24-25	24-25	25-26	25-26	25-26	25-26	25-26	2024-2025 TO	2025-2026
EXPENDITURES:	<u>Dept 0070</u>	<u>Actual</u>	YTD 12/31/24	Final Budget	<u>Department</u>	FS Adj	TC Adj	BOF Adj	Total Budget	<u>\$ CHG</u>	<u>% СНБ</u>
1001-10-15101-0080-150001	SR CTR SALARY ADMIN	73,505	40,332	75,749	78,121	-	-	-	78,121	2,372	3.13%
1001-10-15101-0080-150003	SR CTR SALARY OTHER	87,199	39,784	90,785	87,608	-	-	-	87,608	(3,177)	-3.50%
1001-10-15101-0080-150005	SR CTR SALARIES PT	57,227	30,762	66,819	69,809	-	-	-	69,809	2,989	4.47%
1001-10-15101-0080-150500	SR CTR NUTRITION	8,497	3,323	8,800	10,300	-	-	-	10,300	1,500	17.05%
1001-10-15101-0080-153385	SR CTR OFFICE EXPENSE	2,166	1,093	3,750	5,150	-	-	-	5,150	1,400	37.33%
1001-10-15101-0080-153390	SR CTR OPERATING EXPENSE	3,069	1,129	8,901	9,400	-	-	-	9,400	499	5.61%
1001-10-15101-0080-153485	SR CTR R&M EQUIPMENT	15,215	1,613	19,448	12,687	-	-	-	12,687	(6,761)	-34.76%
1001-10-15101-0080-153563	SR CTR ELECTRIC	14,978	9,402	15,558	15,728	-	-	-	15,728	170	1.09%
1001-10-15101-0080-153564	SR CTR HEAT	8,470	3,136	10,000	10,000	-	-	-	10,000	-	0.00%
1001-10-15101-0080-153565	SR CTR-UTILITIES OTHER	5,555	2,697	6,851	7,455	-	-	-	7,455	604	8.82%
1001-10-15101-0080-153579	SR CTR VEHICLE FUEL	11,003	6,896	9,000	16,224	(10,000)	-	-	6,224	(2,776)	-30.84%
1001-10-15101-0080-153580	SR CTR VEHICLE EXPENSE	1,125	864	4,000	5,000	_	_	_	5,000	1,000	25.00%
	TOTAL SR CENTER EXPENDITURES:	288,010	141,029	319,661	327,482	(10,000)	-	-	317,482	(2,179)	-0.68%
BUDGET - SENIOR CENTER		23-24	24-25	24-25	25-26	25-26	25-26	25-26	25-26	2024-2025 TO	2025-2026
REVENUES:		<u>Actual</u>	YTD 12/31/24	Final Budget	<u>Department</u>	FS Adj	TC Adj	BOF Adj	Total Budget	<u>\$ CHG</u>	<u>% CHG</u>
1001-10-14007-140720	NUTRITION REVENUE	2,000	1,071	2,000	2,000	-	-	-	2,000	-	0.00%
	TOTAL SR CENTER REVENUES:	2,000	1,071	2,000	2,000	-	-	-	2,000	-	0.00%

SALARY DETAIL - SENIOR CENTI	<u>Dept 0070</u>	Budget <u>24-25</u>	Budget <u>25-26</u>												
1001-10-15101-0080-150001	<b>Director of Community &amp; Social Services</b>	75,749	78,021	*union contract	ual in	crease									
	Longevity		100	-											
	Total Administration:	75,749	78,121												
1001-10-15101-0080-150003	Administrative Assistant	49,189	46,012	new hire and un	ion c	ontractual	step	increase							
	Longevity	-	-												
	Driver	40,479	40,479												
	Longevity	225	225												
	Perfect Attendance	892	892												
	Total Other:	90,785	87,608	•	H	ours/yr	H	rly Rate	\$ Ar	mount	Hours/yr	Hr	ly Rate	\$ Ar	mount
						24-25		24-25		24-25	<u>25-26</u>		<b>25-26</b>		<b>25-26</b>
1001-10-15101-0080-150005	Elderly Services Coordinator	27,727	28,600												
	Part-Time Driver	8,293	9,525			448.27	\$	18.50	\$	8,293	500.00	\$	19.05	\$	9,525
	Custodial Services	14,970	15,425			910	\$	16.45	\$	14,970	910	\$	16.95	\$	15,425
	PT Office Assistant	13,894	14,310			832	\$	16.70	\$	13,894	832	\$	17.20	\$	14,310
	Paid Time Off Coverage	1,935	1,949	*blended rate	\$	17.50	\$	16.45	\$	288	18	\$	17.20	\$	301
		-	-		\$	89.06	\$	18.50	\$	1,648	89	\$	18.50	\$	1,648
	Total Part-Time	66,819	69,809			SALA	ARY S	UMMARY		24-25	25-26				
						SR CTR S	SALA	RYADMIN		75,749	78,121				
	Total Senior Center:	233,353	235,538					ARY OTHER		90,785	87,608				
	Headcount-FT	3	3	Ì		SR C	TR SA	ALARIES PT		66,819	69,809				
	Headcount-PT	4	4						_	233,353	235,538	•			
				•											

BUDGET - SENIOR CENTER								
EXPENDITURES:		24-25	25-26	25-26	25-26	25-26	25-26	
1001-10-15101-0080-150500	SR CTR NUTRITION	Final Budget	Department	FS Adj	TC Adj	BOF Adj	Total Budget	Explanation
Coffee & Creamers		2,000	2,500				2,500	increase in events
Kitchen Supplies		800	800				800	
Meals & Special Events		6,000	7,000				7,000	increase in expenses
		8,800	10,300	-	-	-	10,300	
		24-25	25-26	25-26	25-26	25-26	25-26	
1001-10-15101-0080-153385	SR CTR OFFICE EXPENSE	Final Budget	Department	FS Adj	TC Adj	BOF Adj	Total Budget	Explanation
Postage		1,200	1,200				1,200	
Office Supplies		700	700				700	
Printing		150	150				150	
Toner Cartridges		900	900				900	
Library Chairs			1,500				1,500	reupholster chairs
Smart TV for Library			700				700	Quote from IT for larger TV & mount
Office Furniture		800					-	
		3,750	5,150	-	-	-	5,150	
		24-25	25-26	25-26	25-26	25-26	25-26	
1001-10-15101-0080-153390	SR CTR OPERATING EXPENSE	Final Budget	Department	FS Adj	TC Adj	BOF Adj	Total Budget	Explanation
Building & Program Supplies		2,500	2,500				2,500	increase in items needed
Memberships, Dues & Training		300	300				300	
Employee Mileage		350	350				350	
Replace broken cart		351	-				-	
New freezer & warranty		5,000	-				-	
Volunteer Expense			1,250				1,250	recognition of assistance provided
Recreational Activity Fees			5,000				5,000	instructor fees
Chair mover		400	-				-	

9,400

8,901

		24-25	25-26	25-26	25-26	25-26	25-26	
1001-10-15101-0080-153485	SR CTR R&M EQUIPMENT	Final Budget	Department	FS Adj	TC Adj	BOF Adj	Total Budget	Explanation
Brake Fire	Sprinkler System	6,690	1,940				1,940	quote from vendor
Edgerton	Heating	3,000	3,000				3,000	
Wind River Septic	Septic pumping	629	629				629	quote from vendor
Wind River Grease	Grease pumping	629	629				629	quote from vendor
State of CT - Boiler	Licensing	350	350				350	previous amounts paid
M & K Hearth	Fire Place Service	450	450				450	quote from vendor
Kept Companies/(Fleetwash)	Hood Inspection	600	600				600	quote from vendor
Jeff's Appliance & Vacuums	Vacuum Cleaner Maintenance		189				189	preventative maintenance
Misc. repairs		3,000	3,000				3,000	unexpected items due to aging building
Malangone Heating & Cooling &	Refrigerator & Freezer Maintenance	600	600				600	quote from vendor
Monroe Electric	Electric	500	500				500	
Yellow Dog	Parking Lot Stripping		800				800	quote from vendor for lines, etc.
Woodbury Supply Company	Main Room Window Replacement	3,000					-	
		19,448.00	12,687	-	-	-	12,687	
		24-25	25-26	25-26	25-26	25-26	25-26	
1001-10-15101-0080-153563	SR CTR ELECTRIC	Final Budget	Department	FS Adj	TC Adj	BOF Adj	Total Budget	
Eversource	Eversource	15,558	15,728				15,728	Trend
		15,558	15,728	-	-	-	15,728	
		24-25	25-26	25-26	25-26	25-26	25-26	
1001-10-15101-0080-153564	SR CTR HEAT	Final Budget	Department	FS Adj	TC Adj	BOF Adj	Total Budget	
Sippin-Propane	Sippin-Propane	10,000	10,000				10,000	Trend
		40.000	40.000				-	
		10,000	10,000	-	-	-	10,000	
		24-25	25-26	25-26	25-26	25-26	25-26	
1001-10-15101-0080-153565	SR CTR-UTILITIES OTHER	Final Budget	Department	FS Adj	TC Adj	BOF Adj	Total Budget	Explanation
Aquarion-Water & Sprinkler Lin		1,500	1,500	r3 Auj	TC Auj	BOF Auj	1,500	Explanation
Aquarion-Fire Line	e e	1,560	1,560				1,560	
Gallagher Pump		460	460					guote from vendor
United Alarm	Alarm Monitoring	1,137	660					\$55.00 per month/\$450.00 annual inspection
United Alarm	Alarm Inspection	1,137	450				450	guote from vendor
Residential Waste	Addition in Spectron	1,080	1,080					no change in price per vendor
GenTech		600	600				600	guote from vendor
ABC Exterminating	Pest Control	000	620				620	pest / ant control
	annual inspection & semi annual inspection	514	525					verbal quote from vendor
wassachusetts i ne reemiology	amidal inspection & seria amidal inspection	6,851	7,455			_	7,455	verbui quote irom veriuoi
		5,552	,,,,,,				1,122	
		24-25	25-26	25-26	25-26	25-26	25-26	
1001-10-15101-0080-153579	SR CTR VEHICLE FUEL	Final Budget	Department	FS Adj	TC Adj	BOF Adj	Total Budget	Explanation
East River - Gas for 2 buses and	1 car	9,000	\$ 16,224	(10,000)			6,224	Trend-increase in services, using 2 buses & 1 car
		9,000	16,224	(10,000)	-	-	6,224	adjustment due to other funding sources
		24-25	25-26	25-26	25-26	25-26	25-26	
1001-10-15101-0080-153580	SR CTR VEHICLE EXPENSE	Final Budget	Department	FS Adj	TC Adj	BOF Adj	Total Budget	
Repairs & Maintenance		4,000	5,000				5,000	aging vehicles
		-					-	
		4,000	5,000	-	-	-	5,000	
DUDGET CENTOR CENTER								
BUDGET - SENIOR CENTER		24.25	25.20	25.20	25.20	25.20	25.20	
REVENUES:	NUTRITION DEVENUE	24-25	25-26	25-26	25-26	25-26	25-26	Evalenation
1001-10-14007-140720	NUTRITION REVENUE	Final Budget	•	FS Adj	TC Adj	BOF Adj	Total Budget	Explanation
Nutrition funding		2,000	2,000				2,000	
		2,000	2,000				2,000	
D CH 10 2025		2,000	2,000	I CO		-	2,000	

# ECONOMIC DEVELOPMENT DEPARTMENT

The Economic Development Department is focused on community and economic development efforts for Monroe's businesses and residents. Similar to other Town departments, EDD will support the mission, and further the policies of, its corresponding Commission.

#### **PRIMARY PROGRAMS & SERVICES**

- Oversee economic development efforts in the Town with an acute focus on increasing the grand list, expanding the commercial tax base, and reducing the tax burden on residents.
- Collaborate with realtors, developers, and other state, regional, and local agencies to attract new commercial development to the Town that is consistent with our Plan of Conservation & Development, community character, and quality of life.
- Actively support the retention of existing commercial businesses.
- Coordinate with, and assist applicants in, navigation of the permitting process.
- Oversee the research, analysis and availability of grant opportunities to support community and economic development. Organize and prepare grant proposals and applications.
- Provide assistance to other departments with programmatic grant reporting.
- Oversee and review all financial grant reporting.
- Lead efforts to identify potential regulatory and procedural revisions to encourage responsible development within a business-friendly setting.
- Provide general project management and oversight of economic development efforts, expansion and changes to existing businesses, grants, and various assigned special projects.

# **ORGANIZATION CHART**



#### PERFORMANCE METRICS

ACTIVITY	2018	2019	2020	2021	2022	2023	2024
Businesses Assisted (Calendar Year)				60	128	117	126
Businesses Opened (Calendar Year)				66	50	45	59
Net Number of Commercial Personal Property Accounts (Grand List Year)	1,380	1,400	1,434	1,516	1,633	1727	1843
Communications to Businesses							
Subscribed Email Accounts			50	1,049	1,075	1097	1471
Facebook Followers			1,151	1,232	1,250	1264	1318
Instagram Followers			223	363	440	457	475
Online Permits Issued (Calendar Year)				76	272	556	452

#### SIGNIFICANT ACCOMPLISHMENTS

- Received Sustainable CT certification (bronze certification) for the Town of Monroe, as a first-time award winner.
- Worked directly with the Economic Development Commission (EDC) to identify and support the Commission's goals and objectives.
- Promoted Restaurant Week with 24 participating restaurants, and Fairfield County Commercial Brokers Network meeting with over 110 commercial brokers in attendance.
- Provided direct support to businesses in navigating and coordinating the permitting process among multiple departments, while also facilitating approvals and advocating for appropriate business interests.
- Completed redesign and relocation of Land Use staff and office space to further facilitate positive customer experience.
- Completed FEMA approved multi-jurisdictional Natural Hazard Mitigation Plan with MetroCOG and regional partners.
- Coordinated with all Monroe businesses impacted by August 2024 storm event to connect each business with FEMA and/or SBA resources.
- Reviewed over 100 grant opportunities to determine Town eligibility; completed and submitted applications when appropriate. This resulted in the selection of:
  - o Open Space and Watershed Land Acquisition Grant (Benedict Property 65 acres \$1,803,750);
  - CTDOT Active Transportation Micro grant (Bike Helmets MPD National Night Out \$5,000);
  - AARP Grant (Park Benches / Library Programming (intergenerational) \$5,000)
  - o Progressed to second round Congressionally Directed Spending (Police Body Cameras and Dashboard Surveillance \$25,000).
  - Completed scope change and technical correction requirements for Senior Center Septic grant provided under the Congressionally Directed
     Spending.

- Completed RFP and Scope documentation for Engineer and Contractor selection, while simultaneously reducing overall cost of Animal Control renovations through STEAP grant.
- Completed site availability analysis and site selection requirements for new cell tower in the northern area of Town to service the middle school and elementary school that lack cell coverage from many carriers.
- Provided in-depth presentation regarding the Sustainable CT certification and the Grant review and submission process to provide insight on how the two projects were interconnected.
- Led efforts to implement online permitting for Building, Zoning, Wetlands, Fire Marshal and Health departments through OpenGov, a widely used software program utilized nationwide.
- Coordinated community event permits processing for the third annual Barnum Festival car show in Monroe as well as permitting requirements for Jam at
  the Dam held in July. Anticipating both events will return in 2025 while also assisting community organizations in permitting for Apple Festival, Strawberry
  Festival and Italian Festival.

## **GOALS & OBJECTIVES**

- Provide support and assistance to the EDC in their program development and implementation, such as Restaurant Week, Business Appreciation Day, and completion of marketing materials to promote Monroe.
- Provide ongoing "voice of the customer" approach to all Town departments involved in community & economic development and professionally challenging decisions and promoting continuous process improvement.
- Focus on growth of commercial and industrial zoned land and vacant retail space through promotion with developers, brokers, and realtors.
- Continue to identify and pursue grant opportunities as appropriate.
- Facilitate continued growth in the social media platforms to promote Economic Development initiatives and advertisements that appeal to all constituents.

# **BUDGET HIGHLIGHTS**

• Budget remains relatively flat from previous year with a slight increase in Networking costs which has been offset by a corresponding decrease in the Community Outreach line item. Additionally, a slight increase is anticipated for the Business Broker Event. Lastly, there is a reallocation of funds from the mileage reimbursement line to the office expense line to account for the additional part-time staff.

BUDGET - ECONOMIC DEVELO	BUDGET - ECONOMIC DEVELOPMENT DEPARTMENT		24-25	24-25	25-26	25-26	25-26	25-26	25-26	2024-2025 TO	2025-2026
EXPENDITURES:	<u>Dept 0090</u>	<u>Actual</u>	YTD 12/31/24	Final Budget	<u>Department</u>	FS Adj	TC Adj	BOF Adj	Total Budget	<u>\$ CHG</u>	<u>% CHG</u>
1001-10-15101-0090-150001	ECONOMIC DEVELOPMENT DEPT SALARY ADMIN	109,904	56,923	114,000	114,100	-	-	-	114,100	100	0.09%
1001-10-15101-0090-150005	ECONOMIC DEVELOPMENT DEPT SALARY PT	4,388	12,115	25,350	-	-	-	-	-	(25,350)	-100.00%
1001-10-15101-0090-150550	ECONOMIC DEVELOPMENT DEPT MARKETING & DEVELOPMENT	8,050	4,677	10,200	10,400	-	-	-	10,400	200	1.96%
1001-10-15101-0090-153385	ECONOMIC DEVELOPMENT DEPT OFFICE EXPENSE	450	370	450	450	-	_	-	450	-	0.00%
	TOTAL EDC:	122,791	74,086	150,000	124,950	-	-	-	124,950	(25,050)	-16.70%

		Budget	Budget	
	<u>Dept 0090</u>	24-25	25-26	
1001-10-15101-0090-150001	Director of Economic and Community Development	114,000	114,000	
	Longevity		100	
	Total Admin:	114,000	114,100	
1001-10-15101-0090-150005	Special Projects Coordinator	25,350	_	moved to First Selectman
	Total Admin:	25,350	-	
	Total EDD:	139,350	114,100	
	Headcount-FT	1	1	
	Headcount-PT	1	-	

EXPENDITURES:		24-25	25-26	25-26	25-26	25-26	25-26	
1001-10-15101-0090-150550 ECONOMIC DEVELOPMEN	IT DEPT MARKETING & DEVELOPMENT	Final Budget	Department	FS Adj	TC Adj	Total Budget	Total Budget	Explanation
Networking - BRBC, CERC, Chamber, broker and develope	er meetings	1,200	1,350				1,350	
Community outreach marketing and media promotion		1,200	1,050				1,050	
Community events - Restaurant week, Spring Event		3,800	3,800				3,800	
Business/Broker Event		4,000	4,200				4,200	price increase
		10,200	10,400	-	-	-	10,400	
		24-25	25-26	25-26	25-26	25-26	25-26	
1001-10-15101-0090-153385 ECONOMIC DEVELOPMEN	IT DEPT OFFICE EXPENSE	Final Budget	Department	FS Adj	TC Adj	Total Budget	Total Budget	Explanation
Office expense (business cards, office supplies, etc.)		200	250				250	price increase
Mileage reimbursement		250	200				200	
		450	450	-	-	-	450	

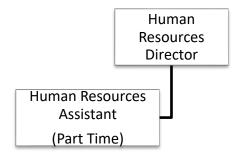
# DEPARTMENT OF HUMAN RESOURCES

The Department of Human Resources provides quality services and support in the areas of talent acquisition, benefits administration, employee and labor relations, as well as overseeing the training and safety of our staff. The delivery of these services to our employees enables them to better serve the Town's internal and external clients.

#### **PRIMARY PROGRAMS & SERVICES:**

- Talent acquisition, recruitment and interview process, and on-boarding of all staff, and volunteers.
- Benefits administration (enrollment and coordination) for all eligible personnel, including medical, dental, life/disability, retirement, flexible spending accounts.
- Employee relations Develop and disseminate employee information, referral resource, conflict resolution.
- Labor Relations Assist in negotiation of all union contracts, grievances, and employee investigations.
- Risk Management Safety Committee; claims processing and review of all worker's compensation and liability claims.
- ADA Coordinator for the Town.
- Management of employee benefit accruals / time management, leave management.
- Administration of retirement savings plans, including defined benefit and contribution plans, e.g., 401a, 457 plans, including BOE.
- Management of occupational health program for volunteer firefighter and EMS personnel.
- Performance management administration.
- Provide various training programs for staff.
- Maintain records and oversee compliance for staff required to have a Commercial Driver's License, and the associated random drug testing program.

# **ORGANIZATION CHART**



## PERFORMANCE METRICS

<u>Calendar Year</u>	Positions Posted	Applications Reviewed	Interviews Conducted	New Hires Processed
2022	87	1649	172	89
2023	49	1529	137	70
2024	26	634	103	44

## **SIGNIFICANT ACCOMPLISHMENTS**

- Assisted in the negotiations of the Collective Bargaining Agreements with the Police/Highway/Clerical unions.
- In a very difficult healthcare environment, transitioned Town employees' healthcare from United Healthcare's proposed 24.9% increase to the State Partnership Plan resulting in a 9.3% increase.
- Recruited & filled number of positions, with focus on improved customer service and efficiencies.
- Revisions/updates to numerous job descriptions and creation of new positions.
- Coordinated the ADA Self-Evaluation for the Town to review physical challenges to pedestrian and facility accessibility.

# **GOALS & OBJECTIVES**

- Continue to recruit/hire top talent for key/open roles. Identify new candidate sources.
- Identify and strategize staff development of Town employees.
- Continue to evaluate and revise job descriptions.
- Ensure compliance with new state-mandated training.

# **BUDGET HIGHLIGHTS**

- Increase in Insurance line based upon projected 13% increase in medical insurance over FY25 rates, adjusted for staffing & coverage changes. Actual rates anticipated mid-April.
- Increase to LAP Insurance of 3% over FY25 rate.
- Increase to WC Insurance of 2.5% over FY25 rate.
- Increase to Prudential of 3% over FY25 rate, due to wage adjustments and renewal.
- Increase in Wage Adjustments for open collective bargaining agreements.

24-25

23-24

- Increase in Education line based upon trend of utilization of this benefit program.
- Increase in Loss Control line based upon unfunded state mandate and trend.
- Increase in HR Office Expense line based on trend of utilization.

**BUDGET - DEPARTMENT OF HUMAN RESOURCES** 

DODGET - DEI	ARTIVILIATION TIC	NVIAN RESCORCES		23-24	24-23	24-23	23-20	23-20	23-20	23-20	23-20	2024-2023 10	2023-2020
EXPENDITURE	ES:	Dept 0110		<u>Actual</u>	YTD 12/31/24	Final Budget	<u>Department</u>	FS Adj	TC Adj	BOF Adj	Total Budget	<u>\$ CHG</u>	% CHG
1001-10-1510	1001-10-15101-0110-150001 HR SALARY ADMIN			106,344	54,931	110,000	110,100	-	-	-	110,100	100	0.09%
1001-10-1510	1001-10-15101-0110-150003 HR SALARY OTHER			34,860	17,813	37,055	37,055	-	-	-	37,055	-	0.00%
1001-10-1510	1001-10-15101-0110-150600 HR EDUCATION			4,520	6,320	7,500	9,500	-	-	-	9,500	2,000	26.67%
1001-10-1510	1001-10-15101-0110-150610 HR SAFETY COMMITTEE			5,290	1,488	2,500	12,340	-	-	-	12,340	9,840	393.60%
1001-10-1510	1001-10-15101-0110-150620 HR WAGE ADJUSTMENTS			110,000	10,000	174,315	595,133	-	-	-	595,133	420,818	241.41%
1001-10-1510	1001-10-15101-0110-150630 HR INSURANCE			3,184,845	2,437,521	3,772,680	4,043,628	-	-	-	4,043,628	270,948	7.18%
1001-10-1510	1-0110-150640	HR UNEMPLOYMENT COMPENSAT	ION	3,788	-	5,000	5,000	-	-	-	5,000	-	0.00%
1001-10-1510	1001-10-15101-0110-150650 HR FICA & MEDICARE ER TAXES			862,406	447,817	939,978	954,983	-	-	-	954,983	15,005	1.60%
	1-0110-150690	HR LOSS CONTROL		27,505	13,122	27,230	29,900	-	-	-	29,900	2,670	9.81%
1001-10-1510	1001-10-15101-0110-153075 HR CONTRACTED SERVICES			20,000	-	22,000	20,000	-	-	-	20,000	(2,000)	-9.09%
	1001-10-15101-0110-153385 HR OFFICE EXPENSE			1,935	1,350	1,400	2,200	(800)	-	-	1,400	-	0.00%
	1001-10-15101-0110-153409 HR OPEB			101,767	-	104,435	88,176	-	-	-	88,176	(16,259)	-15.57%
	1-0110-153410	HR RETIREMENT PLANS		311,344	67,730	343,323	283,589	-	-	-	283,589	(59,734)	-17.40%
	1-0110-153415	HR PERSONNEL ADMINISTRATION		2,045	220	1,000	5,000	-	-	-	5,000	4,000	400.00%
	1-0110-153430	HR POLICE DISABILITY		56,799	28,962	65,000	65,000	(7,000)	-	-	58,000	(7,000)	-10.77%
1001-10-1510	1-0110-153005	HR ADMINISTRATION CHARGEBAC		(5,560) <b>4,827,889</b>	(2,780) <b>3,084,494</b>	(5,560) <b>5,607,856</b>	(5,560) <b>6,256,043</b>	(7,800)	-		(5,560) <b>6,248,243</b>	640,387	0.00% <b>11.42%</b>
		TOTAL HUMAN RESOURCES:		4,027,009	3,064,494	5,007,850	0,230,043	(7,800)			0,248,243	040,367	11.42%
SALARY DETAIL - DEPARTM	ENT OF HUMAN	RESOUCES	Bud	get B	udget								
		Dept 0110	24-2	<u> 25</u>	<u> 25-26</u>								
1001-10-15101-0110-150001	1001-10-15101-0110-150001 Director of Human Resources-Admin		1	.10,000	110,000								
	Longevity			-	100				ī				
		Total A	dmin: 1	.10,000	110,100		Hours/yr	•	mount	Hours/yr	Hrly Rate	\$ Amount	
	1001-10-15101-0110-150003 PT Human Resources Assistant						<u>24-25</u>	<u>24-25</u>	<u>24-25</u>	<u>25-26</u>	<u>25-26</u>	<u>25-26</u>	
1001-10-15101-0110-150003				37,055	37,055		1,300 \$	28.50 \$	37,055	1,30	00 \$ 28.	50 \$ 37,0	155
		Total C	ther:	37,055	37,055								
	Total U.	an Bassimosi		47.055	147,155			CALAD	V CLIBARA A DV	24.25	25.26		
	Total Human Resources: Headcount-FT			147,055 147,155 1 1					<u>Y SUMMARY</u> <u>24-25</u> <u>25-26</u> LARY ADMIN 110,000 110,100				
	Headcour		1		1					Y ADMIN 110,000 110 EY OTHER 37,055 37 147,055 147			
	Headcodi	it-r i						TIN SE	LAKT OTTIEK_				
										147,0	33 147,1	.55	
BUDGET - DEPARTMENT OF HUI	MAN RESOURCE	<u>S</u>			_				_				
EXPENDITURES:			24-25	25-26	25-26	25-26	25-26	25-26					
1001-10-15101-0110-150600	HR EDUCATION	N	Final Budget	Department	FS Adj	TC Adj	BOF Adj	Total Budget	Explanatio	on			
Education Programs	Education Programs		7,500	9,50	0			9,500	) Provides en	nployee reimb	ursement of app	roved educational	
								-	programs	(contractual),	special accredited	d courses for staff,	
								-	certification	on renewal cos	sts Clerical union	(\$5,000 max).	
							-	New empl	loyees potenti	ally going to class	ses. Additional		
	<u>-</u>							-	education	classes for de	partments.		
			7,500	9,50	0 -			9,500	)				
			24-25	25-26	25-26	25-26	25-26	25-26					
1001-10-15101-0110-150610	HR SAFETY COI	MMITTEE	Final Budget	Department	FS Adj	TC Adj	BOF Adj	Total Budget	Explanatio	n			
Safety Programs			2,500	2,50	0	_		2,500	Three open	union contrac	ts,Non-Union and	ł PT	
Outdoor AED enclosures with alarm (x4) for P&R			9,84	0			9,840	Minor safety purchases & repairs, training programs, other					
							-	safety equ	ipment, Park	& Rec (AED Batte	ries, Sr Ctr. Pads)		

24-25

25-26

25-26

25-26

25-26

Pads replacements - Town Hall

12.340

25-26

12.340

2.500

2024-2025 TO 2025-2026

		24-25	25-26	25-26	25-26	25-26	25-26	
1001-10-15101-0110-150620	HR WAGE ADJUSTMENTS	Final Budget	Department	FS Adj	TC Adj	BOF Adj	Total Budget	Explanation
2025 Wage Adjustment		178,553	595,133				595,133	Three open union contracts, Non-Union and PT
							-	
							-	
		178,553	595,133	-	-	-	595,133	
		24-25	25-26	25-26	25-26	25-26	25-26	
1001-10-15101-0110-150630	HR INSURANCE	Final Budget	Department	FS Adj	TC Adj	BOF Adj	Total Budget	Explanation
Medical/Vision/Dental		2,970,281	3,213,755				3,213,755	8.20%
Liability/Worker's Compensati	ion	727,299	753,373				753,373	3.59%
Life Insurance-Prudential and		67,100	68,500					increase 2.09%
Behavioral Health-EE Assistan	ce	6,500	6,500				6,500	0.00%
Progressive Benefits-Flex		1,500	1,500				1,500	0.00%
		3,772,680	4,043,628	-	-	-	4,043,628	
		24-25	25-26	25-26	25-26	25-26	25-26	
1001-10-15101-0110-150640	HR UNEMPLOYMENT COMPENSATION	Final Budget	Department	FS Adj	TC Adj	BOF Adj	Total Budget	Explanation
Unemployment Compensation	n	5,000	5,000				5,000	
							-	
		5,000	5,000	-	-	-	5,000	
		24-25	25-26	25-26	25-26	25-26	25-26	
1001-10-15101-0110-150650	HR FICA & MEDICARE ER TAXES	Final Budget	Department	FS Adj	TC Adj	BOF Adj	Total Budget	Explanation
FICA/Medicare Employer Tax (	rate .0765 on gross payroll)	939,977	954,983				954,983	
			054.000				-	
		939,977	954,983	-	-	-	954,983	
		24-25	25-26	25-26	25-26	25-26	25-26	
1001-10-15101-0110-150690	HR LOSS CONTROL	24-25 Final Budget	Department	FS Adj	ZS-Z6 TC Adj	BOF Adj		Funlanation
Loss Control	HR LOSS CONTROL	22,000	24,000	rs Auj	TC Auj	BOF Auj	Total Budget	Explanation  All now hire days account why size for Police valuation fire
Loss Control		22,000	24,000				24,000	All new hire drug screens, physicals for Police, volunteer fire personnel, TB EMS tests, vaccinations for DPW, Custodial,
								Health Dept., Animal control-increase due to trend
Enhanced Police drug testing-	19 officers	3,230	3,800					Unfunded mandate per Police Accountability Act \$190pp-20 officers from previous yr
Police psychiatric evaluations-		2,000	1,800					Unfunded mandate per Police Accountability Act \$200pp-20 officers less from prior year
r once psychiatric evaluations	10 01110013	2,000	300				300	Unfunded mandater per Volunteer Firefigher's Cancer Relief Fund \$10 per person
		27,230	29,900				29,900	official and the per volunteer mengner's cancer hencer and \$20 per person
		27,200	25,500				25,500	
		24-25	25-26	25-26	25-26	25-26	25-26	
1001-10-15101-0110-153075	HR CONTRACTED SERVICES	Final Budget	Department	FS Adj	TC Adj	BOF Adj	Total Budget	Explanation
Fees for insurance consultant		22,000	20,000	•		•	20,000	
		,,,,,,	,,,,,				-	
		22,000	20,000	-	-	-	20,000	
		24-25	25-26	25-26	25-26	25-26	25-26	
1001-10-15101-0110-153385	HR OFFICE EXPENSE	Final Budget	Department	FS Adj	TC Adj	BOF Adj	Total Budget	Explanation
Office Expense		1,100	1,900	(800)			1,100	postage, carrier fees, copies, general supplies
							-	personnel files replaced
Toner Cartridges		300	300				300	
		1,400	2,200	(800)	-	-	1,400	
		24-25	25-26	25-26	25-26	25-26	25-26	
1001-10-15101-0110-153409	HR OPEB	Final Budget	Department	FS Adj	TC Adj	BOF Adj	Total Budget	
Police OPEB Trust - ADEC		104,435	88,176				88,176	Projected ADEC payment per actuary
							-	
		104,435	88,176	-	-	-	88,176	

		24-25	25-26	25-26	25-26	25-26	25-26	
1001-10-15101-0110-153410	HR RETIREMENT PLANS	Final Budget	Department	FS Adj	TC Adj	BOF Adj	Total Budget	Explanation
457 Plan - 7.5%		28,430	20,857				20,857	decrease from retirements
401(a) Plan - 3%		116,028	126,723				126,723	increase new hires
Defined Benefit Plan - ADEC (	Plan Frozen for new hires)	198,865	136,009				136,009	Projection for Actuary-need to update
		343,323	283,589	-	-	-	283,589	
		24-25	25-26	25-26	25-26	25-26	25-26	
1001-10-15101-0110-153415	HR PERSONNEL ADMINISTRATION	Final Budget	Department	FS Adj	TC Adj	BOF Adj	Total Budget	Explanation
Personnel Adminstration		1,000	5,000				5,000	employee recognition supplies & program, ad fees, background
							-	checks, wellness program fees/supplies
		1,000	5,000	-	-	-	5,000	
		24-25	25-26	25-26	25-26	25-26	25-26	
1001-10-15101-0110-153430	HR POLICE DISABILITY	Final Budget	Department	FS Adj	TC Adj	BOF Adj	Total Budget	Explanation
Police Disability		65,000	65,000	(7,000)			58,000	H&H evaluations, prescriptions, other med tests/evaluations
							-	
		65,000	65,000	(7,000)	-	-	58,000	
		24-25	25-26	25-26	25-26	25-26	25-26	
1001-10-15101-0110-153005	HR ADMINISTRATION CHARGEBACK	Final Budget	Department	FS Adj	TC Adj	BOF Adj	Total Budget	Explanation
Administrative Charge to WMI	NR for Human Resources Services provided	(5,560)	(5,560)			•	(5,560)	
		(5,560)	(5,560)	-	-	-	(5,560)	

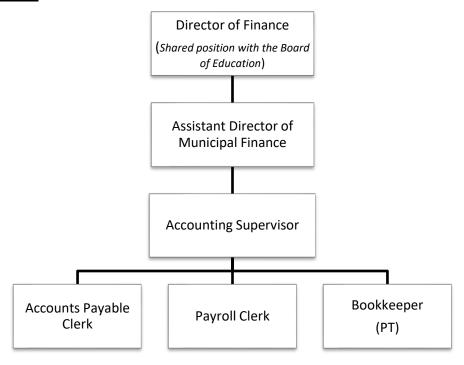
# FINANCE DEPARTMENT

The mission of the Finance Department is to provide timely and accurate financial information to all members of the Public, Elected Officials, Town Departments and all Boards and Commissions; in an effort to promote better decision making and fiscal resource management; while maintaining a high level of compliance with the Town Charter, State Statute, Federal Regulations, Generally Accepted Accounting Principles, and Government Accounting Standards.

### **PRIMARY PROGRAMS & SERVICES**

- Provides support to the First Selectman, the Town Council and the Board of Finance during the preparation and review of the Town's Annual Budget.
- Manages the Annual Audit of the Town's Financial Statements and the preparation of the Annual Comprehensive Financial Report (ACFR).
- Schedules the issuance of all authorized and appropriated general obligation bonds, working in conjunction with the First Selectman, bond counsel and the Town's Independent Financial Advisor. This process includes the preparation of the Town's Official Statement and meeting with our rating agency to review the Town's financial information to obtain a rating for the bond issue.
- Reports budget vs. actual revenues and expenditures of the Town to the Board of Finance on a monthly basis for their review.
- Provides support to the Pension Committee, in working with our actuary for the preparation of required financial disclosures, and the investment adviser with regard to managing the Town's pension assets for the defined benefit pension plan.
- Processes biweekly payroll for Town employees, accounts payable and accounts receivable.
- Reconciles all Town bank accounts and prepares the monthly report of cash and investments for the Town Treasurer, which is reported to the Board of Finance.

# **ORGANIZATION CHART**



BUDGET - FINANCE DEPARTM	BUDGET - FINANCE DEPARTMENT		24-25	24-25	25-26	25-26	25-26	25-26	25-26	2024-2025 TO	2025-2026
EXPENDITURES:	Dept 0125	<u>Actual</u>	YTD 12/31/24	Final Budget	Department	FS Adj	TC Adj	BOF Adj	Total Budget	\$ CHG	% CHG
1001-10-15101-0120-150001	FINANCE SALARY ADMIN	58,843	45,645	60,900	61,025	-	-	-	61,025	125	0.21%
1001-10-15101-0120-150003	FINANCE SALARY OTHER	286,628	158,515	313,576	314,779	-	-	-	314,779	1,203	0.38%
1001-10-15101-0120-150005	FINANCE SALARY-PT	27,289	-	25,857	25,857	-	-	-	25,857	-	0.00%
1001-10-15101-0120-150700	FINANCE BANK EXPENSE	105	63	900	900	-	-	-	900	-	0.00%
1001-10-15101-0120-153005	FINANCE WMNR ADMIN CHGBK	(36,050)	(18,025)	(36,050)	(36,050)	-	-	-	(36,050)	-	0.00%
1001-10-15101-0120-153385	FINANCE OFFICE EXPENSE	8,076	2,719	10,100	10,420	-	-	-	10,420	320	3.17%
	TOTAL FINANCE:	344,891	188,916	375,283	376,931	-	-	-	376,931	1,648	0.44%

SALARY DETAIL - FINANCE DEF	Dept 0125	Budget 24-25	Budget 25-26							
4004 40 45404 0430 450004										
1001-10-15101-0120-150001	Director of Finance	60,900	60,800							
	Longevity  Total Admir	100 1: <b>61,000</b>	225	40% allocation	to the town/60% al	location to PO	E for charad noc	ition		
1001 10 15101 0100 150000		•	•	40% anocation	to the town/60% ar	location to BO	e foi silareu pos	ition		
1001-10-15101-0120-150003	Assistant Director of Municipal Finan		122,000							
	Longevity	350	450							
	Accounting Supervisor	67,092	69,105	*union contra	tual increase					
	Longevity									
	Payroll Clerk	50,859	50,859							
	Longevity	450	-							
	Perfect Attendance	585								
	Accounts Payable Clerk	61,715	61,715							
	Longevity	225	350							
	Perfect Attendance	-	-							
	OT - Annual Audit/Year-End	10,300	10,300	_				_		
	Total Other:	313,576	314,779		Hours/yr	-	\$ Amount	Hours/yr	Hrly Rate	\$ Amount
					<u>24-25</u>	24-25	24-25	<u>25-26</u>	<u>25-26</u>	25-26
1001-10-15101-0120-150005	PT-Bookkeeper	25,857	25,857	=	1,014 \$	25.50	\$ 25,857	1,014 \$	25.50	\$ 25,8
	Total Part-Time:	25,857	25,857	_						
	Total Finance:	400,433	401,661	-		Y SUMMARY	24-25	<u>25-26</u>		
	Headcount-FT	5	5		FINANCE SA	LARY ADMIN	61,000	61,025		
	Headcount-PT	1	1		EINIANCE SA	ALARY OTHER	313,576	314,779		
	neaucount-ri				THINAINCE SA		313,370	31.,,,,		
		<u>.</u>		ı		E SALARY-PT_	25,857 <b>400,433</b>	25,857 <b>401,661</b>		
OGET - FINANCE DEPARTMENT				J 25-26	FINANC	E SALARY-PT_	25,857 <b>400,433</b>	25,857		
ENDITURES:		24-25	25-26	25-26 FS Adi	FINANC 25-26	25-26	25,857 400,433 25-26	25,857 <b>401,661</b>	1	
ENDITURES: 1-10-15101-0120-150700 FI		24-25 Final Budget	25-26 Department	25-26 FS Adj	FINANC	E SALARY-PT_	25,857 400,433 25-26 Total Budge	25,857 401,661 t Explanation	<u>1</u>	
ENDITURES:		24-25	25-26		FINANC 25-26	25-26	25,857 400,433 25-26	25,857 401,661 t Explanation	<u>1</u>	
ENDITURES: 1-10-15101-0120-150700 FI		24-25 Final Budget 900 900	25-26 Department 900 900	FS Adj	25-26 TC Adj	25-26 BOF Adj	25,857 400,433 25-26 Total Budge 900	25,857 401,661 t Explanation	<u>1</u>	
ENDITURES: 1-10-15101-0120-150700 FI k service charges	NANCE BANK EXPENSE	24-25 Final Budget 900 900 24-25	25-26 Department 900 900 25-26	FS Adj 25-26	25-26 TC Adj	25-26 BOF Adj	25,857 400,433 25-26 Total Budge 900 900 25-26	25,857 401,661 t Explanation	<del>-</del>	
ENDITURES: 1-10-15101-0120-150700 FI k service charges 1-10-15101-0120-153005 FI	INANCE BANK EXPENSE	24-25 Final Budget 900 900 24-25 Final Budget	25-26 Department 900 900 25-26 Department	FS Adj 25-26 FS Adj	25-26 TC Adj	25-26 BOF Adj	25,857 400,433 25-26 Total Budge 900 25-26 Total Budge	25,857 401,661  t Explanation Trend t Explanation	<u> </u>	
ENDITURES: 1-10-15101-0120-150700 FI k service charges 1-10-15101-0120-153005 FI	NANCE BANK EXPENSE	24-25 Final Budget 900 900 24-25 Final Budget (36,050)	25-26 Department 900 900 25-26 Department (36,050)	FS Adj 25-26 FS Adj	25-26 TC Adj 25-26 TC Adj	25-26 BOF Adj 25-26 BOF Adj	25,857 400,433 25-26 Total Budge 900 25-26 Total Budge (36,050	25,857 401,661  t Explanation Trend t Explanation accounts pa	<u> </u>	ayroll
ENDITURES: 1-10-15101-0120-150700 FI k service charges 1-10-15101-0120-153005 FI	INANCE BANK EXPENSE	24-25 Final Budget 900 900 24-25 Final Budget	25-26 Department 900 900 25-26 Department	FS Adj 25-26 FS Adj	25-26 TC Adj	25-26 BOF Adj	25,857 400,433 25-26 Total Budge 900 25-26 Total Budge (36,050	25,857 401,661  t Explanation Trend t Explanation accounts pa	<u> </u>	ayroll
ENDITURES: 1-10-15101-0120-150700 FI k service charges 1-10-15101-0120-153005 FI	INANCE BANK EXPENSE	24-25 Final Budget 900 900 24-25 Final Budget (36,050)	25-26 Department 900 900 25-26 Department (36,050)	FS Adj 25-26 FS Adj	25-26 TC Adj 25-26 TC Adj	25-26 BOF Adj 25-26 BOF Adj	25,857 400,433 25-26 Total Budge 900 25-26 Total Budge (36,050	25,857 401,661  t Explanation Trend t Explanation accounts pa	<u> </u>	ayroll
1-10-15101-0120-150700 FI Ik service charges 1-10-15101-0120-153005 FI Ininistrative Charge to WMNR f	INANCE BANK EXPENSE  INANCE WMNR ADMIN CHGBK  for accounting services provided	24-25 Final Budget 900 900 24-25 Final Budget (36,050) (36,050) 24-25	25-26 Department 900 900 25-26 Department (36,050) (36,050) 25-26	25-26 FS Adj 25-26	25-26 TC Adj 25-26 TC Adj	25-26 BOF Adj 25-26 BOF Adj 25-26	25,857 400,433 25-26 Total Budge 900 25-26 Total Budge (36,050 (36,050 25-26	25,857 401,661  t Explanation Trend t Explanation accounts pa	<u>1</u> yable and pa	ayroll
ENDITURES: 1-10-15101-0120-150700 FI Ik service charges 1-10-15101-0120-153005 FI ministrative Charge to WMNR f 1-10-15101-0120-153385 FI	INANCE BANK EXPENSE	24-25 Final Budget 900 900 24-25 Final Budget (36,050) (36,050) 24-25 Final Budget	25-26 Department 900 900 25-26 Department (36,050) (36,050) 25-26 Department	FS Adj 25-26 FS Adj	25-26 TC Adj 25-26 TC Adj	25-26 BOF Adj 25-26 BOF Adj	25,857 400,433 25-26 Total Budge 900 25-26 Total Budge (36,050 (36,050 25-26 Total Budge	25,857 401,661  t Explanation Trend  t Explanation accounts pa	1 yable and pa	ayroll
ENDITURES: 1-10-15101-0120-150700 FI k service charges 1-10-15101-0120-153005 FI ministrative Charge to WMNR f 1-10-15101-0120-153385 FI forms	INANCE BANK EXPENSE  INANCE WMNR ADMIN CHGBK  for accounting services provided	24-25 Final Budget 900 900 24-25 Final Budget (36,050) (36,050) 24-25 Final Budget 500	25-26 Department 900 900 25-26 Department (36,050) (36,050) 25-26 Department 550	25-26 FS Adj 25-26	25-26 TC Adj 25-26 TC Adj	25-26 BOF Adj 25-26 BOF Adj 25-26	25,857 400,433 25-26 Total Budge 900 25-26 Total Budge (36,050 25-26 Total Budge 550	t Explanation  t Explanation  Trend  t Explanation  t Explanation  w-2'S & 109	1 yable and pa 1 9'S	
ENDITURES: 1-10-15101-0120-150700 FI k service charges  1-10-15101-0120-153005 FI ninistrative Charge to WMNR f  1-10-15101-0120-153385 FI forms relopes & checks	INANCE BANK EXPENSE  INANCE WMNR ADMIN CHGBK  for accounting services provided	24-25 Final Budget 900 900 24-25 Final Budget (36,050) (36,050) 24-25 Final Budget 500 1,300	25-26 Department 900 900 25-26 Department (36,050) (36,050) 25-26 Department 550 2,500	25-26 FS Adj 25-26	25-26 TC Adj 25-26 TC Adj	25-26 BOF Adj 25-26 BOF Adj 25-26	25,857 400,433 25-26 Total Budge 900 25-26 Total Budge (36,050 25-26 Total Budge 550 2,500	t Explanation  t Explanation  Trend  t Explanation  counts pa  t Explanation  w-2'S & 109  accounts pa	n yable and pa n n o'S yable/receiv	
1-10-15101-0120-153305 FI	INANCE BANK EXPENSE  INANCE WMNR ADMIN CHGBK  for accounting services provided	24-25 Final Budget 900 24-25 Final Budget (36,050) (36,050) 24-25 Final Budget 500 1,300 800	25-26 Department 900 25-26 Department (36,050) (36,050) 25-26 Department 550 2,500 870	25-26 FS Adj 25-26	25-26 TC Adj 25-26 TC Adj	25-26 BOF Adj 25-26 BOF Adj 25-26	25,857 400,433 25-26 Total Budge 900 25-26 Total Budge (36,050 25-26 Total Budge 550 2,500 870 870	t Explanation t Explanation t Explanation c Explanation c Explanation c Explanation c W-2'S & 109 c accounts pa c S micr cartri	n yable and pa n n o'S yable/receiv	
ENDITURES: 1-10-15101-0120-150700 FI k service charges  1-10-15101-0120-153005 FI ninistrative Charge to WMNR f  1-10-15101-0120-153385 FI forms elopes & checks t cartridges for checks er cartridges	NANCE BANK EXPENSE  NANCE WMNR ADMIN CHGBK for accounting services provided	24-25 Final Budget 900 24-25 Final Budget (36,050) (36,050) 24-25 Final Budget 500 1,300 800 600	25-26 Department 900 25-26 Department (36,050) (36,050) 25-26 Department 550 2,500 870 400	25-26 FS Adj 25-26	25-26 TC Adj 25-26 TC Adj	25-26 BOF Adj 25-26 BOF Adj 25-26	25,857 400,433 25-26 Total Budge 900 25-26 Total Budge (36,050 (36,050 25-26 Total Budge 550 2,500 870 400	t Explanation  t Explanation  t Explanation  t Explanation  c Explanation  d W-2'S & 109  d accounts pa  d S micr cartri  Trend	n yable and pa n n yable/receiv dges	vable/payr
ENDITURES: 1-10-15101-0120-150700 FI k service charges  1-10-15101-0120-153005 FI ninistrative Charge to WMNR f  1-10-15101-0120-153385 FI forms elopes & checks at cartridges for checks er cartridges fessional fees, continuing educ	NANCE BANK EXPENSE  NANCE WMNR ADMIN CHGBK for accounting services provided	24-25 Final Budget 900 24-25 Final Budget (36,050) (36,050) 24-25 Final Budget 500 1,300 800 600 1,650	25-26 Department 900 25-26 Department (36,050) (36,050) 25-26 Department 550 2,500 870 400 500	25-26 FS Adj 25-26	25-26 TC Adj 25-26 TC Adj	25-26 BOF Adj 25-26 BOF Adj 25-26	25,857 400,433 25-26 Total Budge 900 25-26 Total Budge (36,050 (36,050 25-26 Total Budge 550 2,500 870 400 500	t Explanation Trend  Explanation  Explanation  Comparison  Explanation  W-2's & 109  accounts pa  W-2's & 109  accounts pa  3 micr cartri Trend GFOA, CTCP	yable and pa 1 9'S yable/receiv dges	vable/payr
In 10-15101-0120-150700 FI Ik service charges  1-10-15101-0120-153005 FI Ininistrative Charge to WMNR f  1-10-15101-0120-153385 FI In 10-15101-0120-153385 FI In 10-15101-0120-15385 FI In 10-15101-0120-15385 FI In 10-15101-0120-15385 FI I	NANCE BANK EXPENSE  NANCE WMNR ADMIN CHGBK for accounting services provided	24-25 Final Budget 900 900 24-25 Final Budget (36,050) (36,050) 24-25 Final Budget 500 1,300 800 600 1,650 250	25-26 Department 900 25-26 Department (36,050) (36,050) 25-26 Department 550 2,500 870 400 500 500	25-26 FS Adj 25-26	25-26 TC Adj 25-26 TC Adj	25-26 BOF Adj 25-26 BOF Adj 25-26	25,857 400,433 25-26 Total Budge 900 25-26 Total Budge (36,050 25-26 Total Budge 550 2,500 870 400 500 500	t Explanation  t Explanation  Trend  t Explanation  w-2's & 109  accounts pa  w-2's & 109  accounts pa  micr cartri  Trend  GFOA, CTCP  binders, etc	yable and pa yable and pa 9'S yable/receiv dges 'A, CPA, ACF	vable/payr R
In 10-15101-0120-150700 FI Ik service charges  1-10-15101-0120-153005 FI Ininistrative Charge to WMNR f  1-10-15101-0120-153385 FI forms relopes & checks It cartridges for checks It cartridges It ca	NANCE BANK EXPENSE  NANCE WMNR ADMIN CHGBK for accounting services provided	24-25 Final Budget 900 24-25 Final Budget (36,050) 24-25 Final Budget 500 1,300 800 600 1,650 250 2,200	25-26 Department 900 900 25-26 Department (36,050) 25-26 Department 550 2,500 870 400 500 500 2,300	25-26 FS Adj 25-26	25-26 TC Adj 25-26 TC Adj	25-26 BOF Adj 25-26 BOF Adj 25-26	25,857 400,433 25-26 Total Budge 900 25-26 Total Budge (36,050 25-26 Total Budge 550 2,500 870 400 500 500 500 500 500 500 50	t Explanation Trend  t Explanation Trend  t Explanation Counts pa	yable and pa 19'S yable/receiv dges 'A, CPA, ACF :: ers, poly pak	vable/payro R ss, etc.
ENDITURES: 1-10-15101-0120-150700 FI k service charges  1-10-15101-0120-153005 FI ninistrative Charge to WMNR f  1-10-15101-0120-153385 FI forms elopes & checks tt cartridges for checks er cartridges fessional fees, continuing educe get supplies tes supplies tage	NANCE BANK EXPENSE  NANCE WMNR ADMIN CHGBK for accounting services provided	24-25 Final Budget 900 24-25 Final Budget (36,050) 24-25 Final Budget 500 1,300 800 600 1,650 250 2,200 2,600	25-26 Department 900 25-26 Department (36,050) (36,050) 25-26 Department 550 2,500 870 400 500 500 2,300 2,600	25-26 FS Adj 25-26	25-26 TC Adj 25-26 TC Adj	25-26 BOF Adj 25-26 BOF Adj 25-26	25,857 400,433 25-26 Total Budge 900 25-26 Total Budge (36,050 25-26 Total Budge 500 25-26 500 500 500 2,300 2,300 2,600	t Explanation  t Explanation  Trend  t Explanation  t Explanation  accounts pa  w-2's & 109  accounts pa  3 micr cartri  Trend  GPOA, CTCP  binders, etc  boxes, foldi  vendor cher	yable and pa 19'S yable/receiv dges 'A, CPA, ACF :: ers, poly pak	vable/payro R :s, etc.
ENDITURES: 1-10-15101-0120-150700 FI k service charges  1-10-15101-0120-153005 FI ninistrative Charge to WMNR f  1-10-15101-0120-153385 FI forms elopes & checks t cartridges for checks er cartridges fessional fees, continuing educe get supplies ce supplies	NANCE BANK EXPENSE  NANCE WMNR ADMIN CHGBK for accounting services provided	24-25 Final Budget 900 24-25 Final Budget (36,050) 24-25 Final Budget 500 1,300 800 600 1,650 250 2,200	25-26 Department 900 900 25-26 Department (36,050) 25-26 Department 550 2,500 870 400 500 500 2,300	25-26 FS Adj 25-26	25-26 TC Adj 25-26 TC Adj	25-26 BOF Adj 25-26 BOF Adj 25-26	25,857 400,433 25-26 Total Budge 900 25-26 Total Budge (36,050 25-26 Total Budge 550 2,500 870 400 500 500 500 500 500 500 50	t Explanation  t Explanation  Trend  t Explanation  c Explanation  c Explanation  c Explanation  d Counts pa  d Since cartri  Trend  GFOA, CTCP  binders, etc  boxes, foldor  vendor check  c CTCP  c	yable and pa 19'S yable/receiv dges 'A, CPA, ACF :: ers, poly pak	vable/payro R ss, etc.

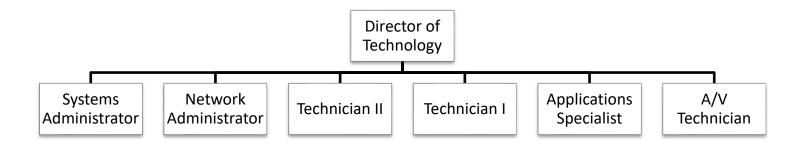
# TECHNOLOGY DEPARTMENT

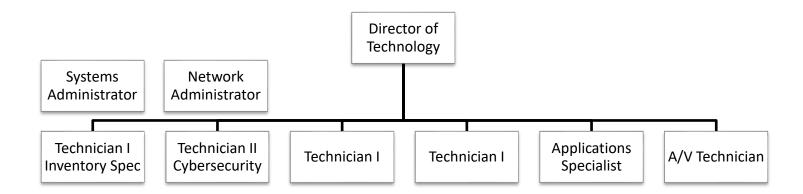
The Town of Monroe Technology Department's mission is to use information technology to increase the capabilities of the organization by improving service delivery, supporting policy development, and enabling information access. The IT Department is a shared service between the Town and Board of Education.

### **PRIMARY PROGRAMS & SERVICES**

- Technology infrastructure
- Cybersecurity
- Telephony systems, including VOIP
- Audio / Visual Support (AV)
- Systems Application support
- Desktop / laptop support and maintenance
- Printer systems
- Wireless technologies
- Town-wide cellular
- Email systems
- Websites and social media accounts
- Card access control systems
- Security camera systems
- Police Department body/vehicle camera systems
- Vendor management

# **ORGANIZATION CHART (CURRENT & PROPOSED)**





# **PERFORMANCE METRICS**

	FY21	FY22	FY23	FY24
Help Desk – Ticket Counts	5,475	5,810	6,624	6,733

FY 24 SERVICE TICKETS		
monroe.local	97	Master (Root) Domain
monroeboe.monroe.local	684	Monroe Board of Education
monroepsd.monroe.local	4,558	Monroe Public Schools
monroect.monroe.local	1,093	Town of Monroe
monroelib.monroe.local	166	Edith Wheeler Memo Library
monroepd.local	135	Monroe Police Department
Total	6,733	

CURRENT USER ACCOUNTS (Excludes generic, test and se	(Excludes generic, test and service accounts)										
monroe.local	11	Master (Root) Domain									
monroeboe.monroe.local	31	Monroe Board of Education									
monroepsd.monroe.local	4,675	Monroe Public Schools									
monroect.monroe.local	218	Town of Monroe									
monroelib.monroe.local	51	Edith Wheeler Memo Library									
monroepd.local	78	Monroe Police Department									
Total	5,064										

# SIGNIFICANT ACCOMPLISHMENTS

- Continuing replacement of aging municipal desktops at various locations.
- Setup and implemented Endpoint Detection & Response (EDR) solution for town-wide High Value Assets (HVAs).
- Converted Monroe Police email to .gov domain.
- Partnered with Cybersecurity and Infrastructure Security Agency (CISA) to conduct weekly vulnerability scans of our externally facing assets.
- Upgraded security access and cameras at town hall.
- Fully Implemented technology that supports the Center for Internet Security, Version 8, IG1 cybersecurity controls.

### **GOALS & OBJECTIVES**

- Continue implementing technology that audits compliance with Center for Internet Security, Version 8, IG1 cybersecurity controls.
- Additional staff to bolster our cybersecurity posture and support departmental cybersecurity initiatives.
- Upgrade bandwidth and improved connections for Wide Area Network.

# **BUDGET HIGHLIGHTS**

- As a shared service utilizing Board of Education staff, all taxes, benefits and healthcare costs are included within the Salary line in the department budget.
- Increase in Salary lines includes two additional split staff members and a 3% wage increase with 20.50% employee contribution for benefits.
- Increase costs in Contracted Services to accommodate OpenGov implementation for online permitting.
- Increased cost in Communications includes new circuit for public safety communications on new communications tower.
- Contractual cost increase for MUNIS financial system.

<b>BUDGET - INFORMATION TEC</b>	HNOLOGY DEPARTMENT	23-24	24-25	24-25	25-26	25-26	25-26	25-26	25-26	2024-2025 TO	2025-2026
EXPENDITURES:	Dept 0125	<u>Actual</u>	YTD 12/31/24	Final Budget	<u>Department</u>	FS Adj	TC Adj	BOF Adj	Total Budget	<u>\$ CHG</u>	% CHG
1001-10-15101-0125-150003	IT SALARY OTHER	395,479	181,865	415,328	506,054	-	-	-	506,054	90,726	21.84%
1001-10-15101-0125-150750	IT AUDIO/VISUAL	131	-	1,000	1,000	-	-	-	1,000	-	0.00%
1001-10-15101-0125-150752	IT REPAIRS	16,149	15,655	17,750	17,750	-	-	-	17,750	-	0.00%
1001-10-15101-0125-150753	IT MUNIS	72,774	-	68,900	76,000	-	-	-	76,000	7,100	10.30%
1001-10-15101-0125-150754	IT WIDE AREA NETWORK	32,969	2,694	46,000	46,000	-	-	-	46,000	-	0.00%
1001-10-15101-0125-153060	IT COMMUNICATIONS	118,823	84,764	114,897	139,600	-	-	-	139,600	24,703	21.50%
1001-10-15101-0125-153075	IT CONTRACTED SERVICES	77,491	50,145	87,186	164,327	-	-	-	164,327	77,141	88.48%
1001-10-15101-0125-153385	IT OFFICE EXPENSE	41	238	1,000	1,000	-	-	-	1,000	-	0.00%
1001-10-15101-0125-153594	IT CAPITAL	6,732	6,863	7,500	7,500	-	-	-	7,500	-	0.00%
	TOTAL IT:	720,590	342,223	759,561	959,231	-	-	-	959,231	199,670	26.29%

SALARY DETAIL - INFORMATION	ON TECHNOLOGY DEPARTMENT	Budget	Budget	
	Dept 0125	24-25	25-26	
1001-10-15101-0125-150001	<u>-</u>	-	-	_
	Total Admin:	-	-	
1001-10-15101-0125-150003	Technology Director (Town, BOE & Police)	89,576	91,984	
	Systems Administrator	58,324	60,882	
	Network Administrator	60,057	65,508	
	Technician I		36,564	<new position<="" td=""></new>
	Technician I		36,564	<new position<="" td=""></new>
	Inventory Spec / Technician I	28,809	30,411	
	Cybersecurity Analyst / Technician II	44,653	46,740	
	A/V Technician	67,593	69,443	
	Applications Specialist	62,366	64,008	
	Ancillary Costs, OT, on call & mileage	3,950	3,950	_
	Total Other:	415,328	506,054	-
1001-10-15101-0125-150005	IT Salary PT		-	_
	Total Part Time:	-	-	
	Total IT:	415,328	506,054	- -
	Headcount-FT	-	-	
	Headcount-PT	7	9	j

# BUDGET - INFORMATION TECHNOLOGY DEPARTMENT EXPENDITURES:

EXPENDITURES:								
		24-25	25-26	25-26	25-26	25-26	25-26	
1001-10-15101-0125-150750	IT AUDIO/VISUAL	Final Budget		FS Adj	TC Adj	BOF Adj	Total Budget	
Various A/V Support		1,000	1,000				1,000	Various A/V Support - Council Chambers, etc.
			4				-	
		1,000	1,000	-	-	-	1,000	
		24-25	25-26	25-26	25-26	25-26	25-26	
1001-10-15101-0125-150752	IT REPAIRS	Final Budget	Department	FS Adj	TC Adj	BOF Adj	Total Budget	Explanation
Various	Repairs - Town Hall	10,000	10,000	•			10,000	Town-wide computer parts/repairs - current trend
Watchguard	Firewall	7,750	7,750					Firewall Renewal
· ·							-	
		17,750	17,750	-	-	-	17,750	
		24-25	25-26	25-26	25-26	25-26	25-26	
1001-10-15101-0125-150753	IT MUNIS	Final Budget	Department	FS Adj	TC Adj	BOF Adj	Total Budget	Evaluation
Tyler Technologies	Financial System reoccurring	68,900	76,000	rs Auj	ic Adj	BOF Auj		As per trend & 3% increase
Tyler recinologies	Financial system reoccurring	68,900	76,000				76,000	As per trenu & 5% increase
		68,900	76,000				76,000	
		08,500	70,000				70,000	
		24-25	25-26	25-26	25-26	25-26	25-26	
1001-10-15101-0125-150754	IT WIDE AREA NETWORK	Final Budget	Department	FS Adj	TC Adj	BOF Adj	Total Budget	Evolunation
Charter	Internet Access	46,000	46,000	13 Auj	ICAUJ	DOI Auj		Internet / WAN Access & Upgrades
Charter	internet Access	40,000	40,000				40,000	internet / WAN Access & Opgrades
		46,000	46,000	_			46,000	
		10,000	.0,000				.0,000	
		24-25	25-26	25-26	25-26	25-26	25-26	
1001-10-15101-0125-153060	IT COMMUNICATIONS	Final Budget	Department	FS Adj	TC Adj	BOF Adj	Total Budget	Explanation
Frontier	Phone / Data Lines	70,000	90,000				90,000	Telephone / POTS Lines (Added EMS Lines)-price increase
Verizon	Town Cellular	29,000	32,000					Town Cellular Plan / Added Lines-price increase
Various	Telephone Repairs	600	600					Desktop phone repairs
Code RED	Code RED	15,297	17,000				17,000	Code RED - Vendor price increase
		114,897	139,600	-	-	-	139,600	
		24-25	25-26	25-26	25-26	25-26	25-26	
1001-10-15101-0125-153075	IT CONTRACTED SERVICES	Final Budget	Department	FS Adj	TC Adj	BOF Adj	Total Budget	Explanation
Wholesale Computer	Email Antivirus	7,500	7,500				7,500	Anti-spam / Anti-virus - increased costs from vendor
GoDaddy	Domain / SSL Registration	500	500				500	Town-wide Internet Domain Renewals
Vision	Assessor's Office	21,215	24,360				24,360	Contractual - Assessor Software & Hosting - Vendor increase of services
QDS	Assessor's Office	12,921	13,000				13,000	Contractual-Assessor Software - Vendor increase of services
QDS	Tax Collector	11,000	12,000				12,000	Contractual -Tax Collector Software-price increase
QSCEND	Website / Hosting	7,700	8,000				8,000	Contractual-Town website hosting-price increase
Wholesale	Monroe PD UPS Maintenance	-	-				-	PD UPS maintenance - included in purchase of new unit
MetroCOG	GIS Dev & Mapping	15,000	15,000				15,000	Maintenance, aerial pictometry, and allowance for parcel updates
Archive Social	Social Media Records Retention	3,000	3,000				3,000	Records retention and FOI compliance (Archive Social)
Zoom	Hybrid Meetings	800	800				800	No longer covered under COVID-19 funds
Appointment Plus	Online Appointment Calendar	800	800				800	No longer covered under COVID-19 funds
Google Licenses	GSuite Business Licenses (12)	1,750	1,750				1,750	Used for Monroect.net accounts
Constant Contact	Constant Contact		1,100				1,100	Moved from First Selectman/EDD budgets
Open.GOV	Open.GOV Online Permitting System		71,517				71,517	Open.GOV Online Permitting System (Building / Health, etc)-new software system
Crowd Strike Prevention	Endpoint Detection & Response	5,000	5,000				5,000	Cyber security upgrade through CIS
		87,186	164,327	-	-	-	164,327	
		24-25	25-26	25-26	25-26	25-26	25-26	
1001-10-15101-0125-153385	IT OFFICE EXPENSE	Final Budget		FS Adj	TC Adj	BOF Adj	Total Budget	
Various	Tech Office Expense	1,000	1,000					EOY Backup Drives
		1,000	1,000	-	-	-	1,000	
		24-25	25-26	25-26	25-26	25-26	25-26	
1001-10-15101-0125-153594	IT CAPITAL	Final Budget	Department	25-26 FS Adj	25-26 TC Adj	25-26 BOF Adj	Total Budget	Explanation
<b>1001-10-15101-0125-153594</b> CDWG	MDT Replacement						Total Budget	Explanation  Continue planned replacement
		Final Budget	Department				Total Budget	•

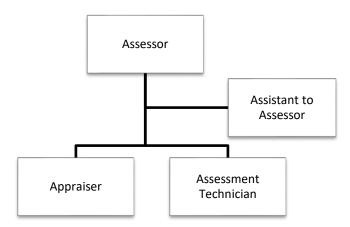
# OFFICE OF THE ASSESSOR

The Assessor's Office ensures Monroe property owners share the tax burden through the discovery, listing, and equitable valuation of all real estate, business personal property, and motor vehicles in accordance with governing state statutes and the Uniform Standards of Professional Appraisal Practice. The overwhelming majority of the town's revenue is generated through the assessment process.

### **PRIMARY PROGRAMS & SERVICES**

- The primary function of the department is the development, oversight, and management of the Town's annual Grand List.
- Implements state mandated town-wide property revaluations every 5 years.
- Updates and maintains accurate property record and assessment information.
- Generates and files mandatory reports for the State of Connecticut as prescribed by state statute.
- Administers various town and state mandated exemption programs.
- Generates valuation estimates for prospective real estate projects.
- Provides property valuation, exemption information, mapping, and ownership records to the general public.

# **ORGANIZATION CHART**



### PERFORMANCE METRICS

Grand List Account Totals	2021 GL FY 22	<u>2022 GL</u> FY 23	2023 GL FY 24
Real Estate Parcels	7,815	7,847	7,853
Motor Vehicles	21,551	21,303	21,547
Personal Property	1,516	1,632	1,715
Senior Tax Relief	362	341	300
Program Applicants			
Total Board of	28	37	30
Assessment Appeals			

<sup>\*</sup>Motor vehicle total includes supplemental accounts.

### SIGNIFICANT ACCOMPLISHMENTS

- The Assessor's Office successfully completed the state-mandated 2024 Grand List Revaluation project in accordance with all statutory deadlines and the Connecticut Office of Policy and Management's (OPM) revaluation performance standards.
- Completed specialized trainings from both the Office of Policy and Management (OPM) and the Connecticut Association of Assessing Officers (CAAO) to properly implement the legislative changes affecting the assessment of motor vehicles and the application of a new veteran's exemption program for the 2024 Grand List year.
- Resolved all appeals stemming from the 2019 Revaluation well within contingency allocations.
- Coordinated with Building, Planning and Zoning, and other town departments to support the migration of the permitting system to OpenGov, including data mapping and automation of the master address table.
- Met all assessment deadlines on time and in accordance with Connecticut General Statutes.

# **GOALS & OBJECTIVES**

- Adapt the OpenGov online permitting system into the Assessor's Office workflow for tracking permit status and updating property record information.
- Enhance the online personal property declaration filing system by offering online fillable declaration forms which are vendor integrated into the personal property computer assisted mass appraisal software module.
- Implement an updated billing cycle for future supplemental motor vehicle tax bills as required by recently enacted legislation.
- Work with the Town Attorney to resolve any appeals stemming from the 2024 revaluation in an equitable and cost-effective manner.
- Continue working to enhance efficiency and customer service through communication with residents, website/software integration, and remote service opportunities.

- Continue building on interdepartmental collaborations by providing useful data and input for consideration in potential service enhancements, functional efficiencies, and broader strategic planning.
- Continue professional training to remain current with state certifications, legislative changes, software/technological upgrades, and market trends.

# **BUDGET HIGHLIGHTS**

- Salary increases as per union contracts.
- Slight decrease in "Office Expenses" due to no longer needing CAVS Personal Property Valuation Database License.

<b>BUDGET - OFFICE OF THE ASS</b>	SESSOR .	23-24	24-25	24-25	25-26	25-26	25-26	25-26	25-26	2024-2025 TO	2025-2026
EXPENDITURES:	<u>Dept 0130</u>	<u>Actual</u>	YTD 12/31/24	Final Budget	<u>Department</u>	FS Adj	TC Adj	BOF Adj	Total Budget	\$ CHG	<u>% CHG</u>
1001-10-15101-0130-150001	ASSESSOR SALARY ADMIN	87,419	54,114	108,250	111,620	-	-	-	111,620	3,370	3.11%
1001-10-15101-0130-150003	ASSESSOR SALARY OTHER	154,295	75,409	159,531	159,532	-	-	-	159,532	1	0.00%
1001-10-15101-0130-153065	ASSSSOR CONSULTANT FEES	-	-	5,000	5,000	-	-	-	5,000	-	0.00%
1001-10-15101-0130-153385	ASSESSOR OFFICE EXPENSE	14,612	4,977	15,980	14,195	(1,065)	-	-	13,130	(2,850)	-17.83%
1001-10-15101-0130-153579	ASSESSOR VEHICLE FUEL	43	-	200	200	-	-	-	200	-	0.00%
1001-10-15101-0130-153580	ASSESSOR VEHICLE EXPENSE	-	-	500	500	-	-	-	500	-	0.00%
	TOTAL ASSESSORS:	256,369	134,500	289,461	291,046	(1,065)	-	-	289,981	520	0.18%

SALARY DETAIL - OFFICE OF 1	THE ASSESSOR	Budget	Budget	
	Dept 0130	<u>24-25</u>	<u>25-26</u>	
1001-10-15101-0130-150001	Assessor-Administrations	108,250	111,395	*union contractual increase
	Longevity	100	225	_
	Total Administration:	108,350	111,620	
1001-10-15101-0130-150003	Assessor's Assistant	47,479	47,479	
	Longevity	-	-	
	Assessor's Technician	45,074	45,075	*union contractual step increase
	Longevity	-	-	
	Appraiser	64,164	64,164	
	Longevity	100	100	
	Overtime	2,000	2,000	
	Perfect Attendance	715	715	
	Total Other:	159,531	159,532	
				SALARY SUMMARY
	Total Assessors:	267,881	271,151	ASSESSOR SALARY
	Headcount-FT	4	4	ASSESSOR SALARY

Headcount-PT

SALARY SUMMARY	24-25	25-26
ASSESSOR SALARY ADMIN	108,350	111,620
ASSESSOR SALARY OTHER	159,531	159,532
	\$ 267,881	\$ 271,151

BUDGFT -	OFFICE OF THE AS	SSESSOR

BUDGET - OFFICE OF THE ASSESSOR							
EXPENDITURES:	24-25	25-26	25-26	25-26	25-26	25-26	
1001-10-15101-0130-153065 ASSSSOR CONSULTANT FEES	Final Budget	Department	FS Adj	TC Adj	BOF Adj	Total Budget	Explanation
Personal Property Audits & Consulting	5,000	5,000				5,000	Funding for experts for assessment appeals & PP
						-	audits to ensure equity and improve compliance.
						-	Revenue recovery. Funding appropriate based on
						-	prior years cost and current trend.
	5,000	5,000	-			5,000	
	24-25	25-26	25-26	25-26	25-26	25-26	
1001-10-15101-0130-153385 ASSESSOR OFFICE EXPENSE	Final Budget		FS Adj	TC Adj	BOF Adj	Total Budget	Explanation
Office Supplies	1,150	•			20.7.0,		Office supplies
Postage	2,750					3,000	Required mailings - postage
Legal Notices	500	*				1,000	Statutorily required legal notices - Increase CT Post
JD Powers MV Pricing & Books-expense incurred second half of the FY	2,800		(400)			2,400	State-wide MV pricing vendor
Assessor Association Dues & Meetings	550	*	(/			550	Assessor's organizations dues and meetings costs
Education-expense incurred second half of the FY	2,500					2,850	Education/recertification courses, workshops, seminars
CAVS Liscense-expense incurred second half of the FY	3,000					-	Personal property valuation software - No longer needed
Printing, indexing and binding of Grand List-QDS-expense	1,980	1,995	(665)			1,330	Printing & Binding Grand list books per vendor
incurred second half of the FY	,	ŕ	, ,			· -	
Toner Cartridges	750	750				750	Allocation per current trend
•	15,980	14,195	(1,065)			13,130	,
	24-25	25-26	25-26	25-26	25-26	25-26	
1001-10-15101-0130-153579 ASSESSOR VEHICLE FUEL		Department	FS Adj	TC Adj	BOF Adj	Total Budget	Explanation
Fuel Town Car	200		•	•	•		Trend-Chris's number
	200	200	-			200	
	24-25	25-26	25-26	25-26	25-26	25-26	
1001-10-15101-0130-153580 ASSESSOR VEHICLE EXPENSE	Final Budget		FS Adj	TC Adj	BOF Adj	Total Budget	Explanation
Vehicle Expense	500	500	,			500	
· ········	500		_			500	

# BUILDING DEPARTMENT

The mission of the Building Department is to maximize building safety for the general public, to enforce the Connecticut State Building Code, to provide efficient record retention, and to maintain positive public relations.

### **PRIMARY PROGRAMS & SERVICES**

- The Building Department enforces The Connecticut State Building Code for building, electrical, mechanical, plumbing and energy code requirements necessary to promote the health and life safety for the people of Monroe by reviewing, developing, adopting and administering the State Building Code. (Connecticut General Statutes Chapter 541 including but not limited to Sections 29-262-1a through 29-262-11a.)
- Conduct plan reviews; issue permits; perform inspections and testing; issues Certificates of Occupancies or Certificates of Completion for each form of new, repaired, or altered structures throughout the town.
- Researches state statutes and building codes, and coordinates town department approvals to maximize building safety conditions for the general public involving public, commercial, and residential buildings.
- Investigates complaints, fire and demolition activities; responds to emergencies; issues abatements, cease and desist orders, investigates and processes violations, request orders for condemnation, injunctions, and fines.
- Maintain the high ISO insurance rating for the Town.

# **ORGANIZATION CHART**



### PERFORMANCE METRICS

Permit Processed Includes both new and alterations	<u>2022</u>	<u>2023</u>	2024
Residential (1)	125	155	139
Commercial	30	53	36
Public Buildings	1	0	1
Other (e.g., pools, sheds)	471	326	419
Mechanical (e.g., electric, HVAC)	1,274	799	1,062
Totals	1,901	1,333	1,651

<sup>(1)</sup> Residential numbers include accessory apartments, additions, new construction and renovation / remodel

### **SIGNIFICANT ACCOMPLISHMENTS**

- Continued to process increased permitting activity in the residential and commercial spaces as compared to prior years. Complexity of projects has also increased, requiring more thorough review and potential for additional comments.
- Refreshed the Building Department pages on the Town website.
- Improved scheduling process for ease of tracking and improved customer service. Implemented greater flexibility in inspection scheduling request process, half-hour windows, and accommodations for urgent inspections. Authorized image submissions in specific, limited projects.
- Greatly improved permit issuance procedures, with average turnaround reduced to less than 2 weeks for smaller projects. Implemented same-day issuance of permits for roofing, siding, window/door replacement and signs. Began electronic (email) delivery of permits.
- Hired full time Assistant Building Official to assist in expediting inspection requests.
- Partnered with Zoning and Health to set parameters on permit reviews to further expedite delivery of approvals and balance review time.

# **GOALS & OBJECTIVES**

• Full implementation of the online permitting system, OpenGov, to be all inclusive with the all the other departments in issuing permits.

# **BUDGET HIGHLIGHTS**

- Increases in salary per union contracts (approx. 3.7%).
- Slight decrease in building revenue expected in FY 24-25 (approx. 4.75%).
- Decrease in fuel costs based upon current usage and a reduction in gasoline prices (approx. 11.3%).

BUDGET - BUILDING DEPARTMENT		23-24	24-25	24-25	25-26	25-26	25-26	25-26	25-26	2024-2025 TO	2025-2026
EXPENDITURES:	Dept 0150	<u>Actual</u>	YTD 12/31/24	Final Budget	Department	FS Adj	TC Adj	BOF Adj	Total Budget	<u>\$ CHG</u>	% CHG
1001-10-15101-0150-150001	BUILDING SALARY ADMIN	97,563	50,214	100,541	103,557	-	-	-	103,557	3,016	3.00%
1001-10-15101-0150-150003	BUILDING SALARY OTHER	92,922	54,745	117,345	117,349	-	-	-	117,349	4	0.00%
1001-10-15101-0150-153385	BUILDING OFFICE EXPENSE	1,991	259	3,300	3,300	-	-	-	3,300	-	0.00%
1001-10-15101-0150-153579	BUILDING VEHICLE FUEL	1,284	657	1,241	1,134	-	-	-	1,134	(107)	-8.62%
1001-10-15101-0150-153580	BUILDING VEHICLE EXPENSE	67	322	900	900	_	-	-	900	-	0.00%
	TOTAL BUILDING EXPENDITURES:	193,827	106,197	223,327	226,241	-	-	-	226,241	2,914	1.30%

<b>BUDGET - BUILDING DEPA</b>	<u>RTMENT</u>	23-24	24-25	24-25	25-26	25-26	25-26	25-26	25-26	2024-2025 TO	2025-2026
REVENUES:		<u>Actual</u>	YTD 12/31/24	Final Budget	Department	FS Adj	TC Adj	BOF Adj	Total Budget	<u>\$ CHG</u>	<u>% CHG</u>
1001-10-14003-140115	BUILDING PERMITS REVENUE	374,847	209,769	500,000	445,000	-	-	-	445,000	(55,000)	-11.00%
	TOTAL BUILDING REVENUE:	374,847	209,769	500,000	445,000	-	-	-	445,000	(55,000)	-11.00%

SALARY DETAIL - BUILDING D		Budget	Budget	
	Dept 0150	<u>24-25</u>	<u>25-26</u>	
1001-10-15101-0150-150001	Chief Building Official	100,541	103,557	*union contractual increase
	Longevity	-	-	
	Total Administration:	100,541	103,557	-
1001-10-15101-0150-150003	Assistant Building Official	69,135	69,135	
	Longevity	-	-	
	Administrative Assistant I	46,314	46,314	
	Longevity	-	-	
	Paid Time Off Coverage	1,896	1,900	_
	Total Other:	117,345	117,349	
	Total Building:	217,886	220,907	-
	Headcount-FT	3	3	
	Headcount-PT	-	-	

SALARY SUMMARY	24-25	25-26
BUILDING SALARY ADMIN	100,541	103,557
BUILDING SALARY OTHER	117,345	117,349
BUILDING SALARY PT	-	-
	217,886	220,907

### **BUDGET - BUILDING DEPT**

EXPENDITURES:	24-25	25-26	25-26	25-26	25-26	25-26	
1001-10-15101-0150-153385 BUILDING OFFICE EXPENSE	Final Budget	Department	FS Adj	TC Adj	BOF Adj	Total Budget	Explanation
Professional Develop /License Maint	1,600	1,600				1,600	
Office Supplies	1,000	1,000				1,000	
Postal Expenses	700	700				700	
	3,300	3,300	-	-	-	3,300	
	24-25	25-26	25-26	25-26	25-26	25-26	
1001-10-15101-0150-153579 BUILDING VEHICLE FUEL	Final Budget	Department	FS Adj	TC Adj	BOF Adj	Total Budget	Explanation
Fuel For Two Vehicles	1,241	1,134				1,134	Trend
						-	
	1,241	1,134	-	-	-	1,134	
	24-25	25-26	25-26	25-26	25-26	25-26	
1001-10-15101-0150-153580 BUILDING VEHICLE EXPENSE	Final Budget	Department	FS Adj	TC Adj	BOF Adj	Total Budget	Explanation
Repair Cost For Two Vehicles	900	900				900	
						-	
	900	900	-	-	-	900	
BUDGET - BUILDING DEPARTMENT							
REVENUE:	24-25	25-26	25-26	25-26	25-26	25-26	
1001-10-14003-0000-140115 BUILDING PERMITS REVENUE	Final Budget	Department	FS Adj	TC Adj	BOF Adj	Total Budget	Explanation
Building permits revenue	500,000	445,000				445,000	
	500,000	445,000	-	-	-	445,000	

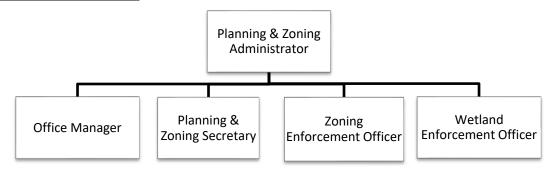
# PLANNING & ZONING DEPARTMENT

To protect the public health, safety and general welfare of the community by providing administrative and professional technical services to the Planning and Zoning Commission, Inland Wetlands Commission, Zoning Board of Appeals, associated local boards and commissions, federal agencies, state agencies, and the general public, in order to assist the Town in guiding the orderly development and use of land to provide housing and employment opportunities; to stabilize the property tax base; to foster and enhance the visual image and vernacular character of the Town; and to protect wetlands and watercourses, open space and areas of sensitive and unique natural resources within the Town.

### **PRIMARY PROGRAMS & SERVICES**

- Administrative and professional technical services to the Planning and Zoning Commission, Inland Wetlands Commission, Zoning Board of Appeals,
  Architecture Review Board, Zoning Regulation Subcommittee and related enforcement capacities under the combined Zoning & Wetlands Enforcement
  Officer, and Zoning & Wetlands Citation Hearing Officers.
- Land use development application review and processing, and enforcement/permitting inspections, compliance assessment, reports and coordination with legal counsel as necessary.
- Provides support services to Town residents and property owners, developers and institutional/civic organizations, as well as in regard to Planning and Zoning Commission, Inland Wetlands Commission, Zoning Board of Appeals, Architecture Review Board, Zoning Regulation Subcommittee and Town initiatives and projects.
- Study and administration of matters relating to the physical, social and economic planning and coordinated development of the Town in accordance with the Town Charter, Plan of Conservation and Development, Inland Wetlands and Watercourses Regulations, Zoning Regulations and Subdivision Regulations.
- Preparation of draft amendments to Inland Wetlands and Watercourses Regulations, Zoning Regulations and Subdivision Regulations, as well as other Town Ordinances.
- Maintenance of the official Town Plan of Conservation and Development (POCD), Official Zoning Map, Zoning Regulations, Subdivision Regulations and Street Index.
- Public and intra-agency government assistance and referral consideration.

# **ORGANIZATION CHART**



Note: Above incorporates the separation of the Zoning and Wetland Enforcement Officer Position. The Town Planner and P&Z Administrator roles continue to be consolidated.

# **PERFORMANCE METRICS**

SUMMARY OF PLAI ACTIVITY	NNING AND ZONING PERMI	Γ / DEV	ELOPM	ENT	
COMMISSION ACTIVITY		2021	2022	2023	2024
<b>Approved Commercial Project</b>	ets	7	5	5	6
<b>Approved Residential Develo</b>	pment Projects	-	-	-	3
Approved Commercial Project	ts Staff – Minor Site Plan	6	5	5	5
Approved Subdivision Lots	Residential Lots	2	3	2	3
	Commercial Lots	0	0	1	0
New House Construction App	proved	12	7	14	20

INLAND WETLANDS	2021	2022	2023	2024
Service/Category				
Inland Wetlands Commission (IWC) Applications	15	11	11	11
Agent Approval application	31	14	17	29
Permitted Uses	7	2	3	1
Remediation Submissions	6	0	2	0
Citations	0	0	0	0
Violations (new)	2	3	8	5
* Requests for Voluntary Compliance	-	-	-	10
Violations (active)	4	3	3	4
Violations (resolved)	29	12	5	3

<sup>\*</sup>Requests for voluntary compliance were pursued in 2024 as a precursor to issuing violations

ZONING ENFORCEMENT ACTIVITY	2021	2022	2023	2024
Zoning Approvals Issued	279	236	186	198
Accessory Dwelling Units	1	0	2	6
Home Occupation Permits	8	11	5	4
Sign Permits	29	22	24	27
Other Building Permit Signoffs	234	252	145	130
Floodplain Permits	1	3	0	2
Zoning Compliance Letters	16	17	2	8
Zoning Notice of Violation	16	5	12	14
* Requests for Voluntary Compliance	-	-	22	51
Zoning Citations	0	15	0	1
Blight Investigations	8	2	10	22
ZEO Decision Appeals to ZBA	0	0	0	0
ZEO Decision Appeals to Court	0	0	0	0
Cease and Desist Order	3	2	2	5
New Business Occupancy	24	41	34	36

<sup>\*</sup>Requests for voluntary compliance were pursued in 2023 as a precursor to issuing violations

PLANNING & ZONING and ZONING BOARD OF APPEALS ACTIVE APPLICATIONS and ACTIONS (1)																	
ACTION / PERMIT		202	21				202	22			20	23			202	24	
	PYP	NEW	DET	EYP		PYP	NEW	DET	EYP	PYP	NEW	DET	EYP	PYP	NEW	DET	EYP
Special Exception Permits	1	15	15	0		0	5	5	1	2	13	12	1	1	5	6	0
Site Development Plan	0	2	2	0		0	1	1	0	0	6	3	3	3	1	4	0
Minor Site Plan (Staff)	0	3	3	0		0	2	2	0	0	5	5	0	0	5	5	0
Permit Amendment Modification	0	2	2	0		0	6	5	1	0	3	3	0	0	3	3	0
Excavation /Filling Permit	0	2	2	1		0	0	1	0	1	3	3	0	0	0	0	0
Subdivision	0	3	3	1		0	0	1	0	0	3	2	1	1	2	3	0
Zone Boundary Change	1	2	2	0		0	1	1	0	0	1	1	0	0	4	3	1
Scenic Road	0	0	0	0		0	0	0	0	0	0	0	0	0	0	0	0
Development Permit																	
Zoning Text	0	10	10	0		0	4	4	0	0	6	5	1	1	1	2	0
Amendment			_	_					_		_	_	_	-	-	-	_
Subdivision Text Amendment5	0	0	0	0		0	1	1	0	0	0	0	0	0	0	0	0
CGS §8-24 Municipal Referral	2	5	5	0		0	2	2	0	0	1	1	0	0	0	0	0
Bond Reduction/Release/ Hold	0	6	6	0		0	1	1	0	0	11	11	0	0	7	7	0
Time Extensions	0	8	8	0		0	1	1	0	0	7	7	0	0	11	11	0
ZBA Variance Applications	0	3	2	1		0	0	0	0	0	8	8	0	0	8	8	0
ZBA Zoning Appeals	0	0	0	0		0	0	0	0	0	1	0	1	0	0	0	0
ZBA Court Appeals	0	0	0	0		0	0	0	0	0	1	0	1	0	0	0	0
P&Z Court Appeals	0	0	0	0		0	0	0	0	0	2	0	2	0	1	0	1

INDEX: PYP – Past Year Pending NEW – New Submission DET – Determination Issued EYP – End of Year Pending # – Number Issued

<sup>(1)</sup> The above data is purely quantitative and does not distinguish variable complexity, site or applicant specific considerations.

### SIGNIFICANT ACCOMPLISHMENTS

- Installed a Television Screen, Camera and Audio equipment at southern conference table to provide technological support to meetings.
- Created more customer service focused seating outside the Planning and Zoning Department.
- Adoption of revised Excavation and Filling Permits Zoning Regulation amendments.
- Separated Zoning Enforcement Officer and Wetland Enforcement Officer position.
- Built out the following Open Gov forms with an anticipated "live" date of the beginning of the year:
  - Residential Zoning Compliance Certificate (as part of Building Permit Application)
  - Commercial Zoning Compliance Certificate (as part of Building Permit Application)
  - Change of Tenant
  - o Zoning Complaint Form
  - Internal Zoning Complaint Follow Up
  - Sign Permit
  - Agent Approval

### **GOALS & OBJECTIVES**

- Continued review of regulations with Planning & Zoning and Inland Wetlands Commissions to recommend updates as appropriate.
- Continued assistance with Zoning Regulations Subcommittee on regulation amendments.
- Prioritize recommendations in the 2021 Plan of Conservation and Development and develop implementation plan.
- Continue to develop permits to transition administrative permits to OpenGov.

# **BUDGET HIGHLIGHTS**

- Increase in overall Office Expenses due primarily to the anticipated increase in legal notices (with legal notice moving to CT Post).
- Decrease in fuel based upon current usage at lower prices per gallon for gasoline.

<b>BUDGET - PLANNING &amp; ZONING DEPT</b>											
EXPENDITURES:		23-24	24-25	24-25	25-26	25-26	25-26	25-26	25-26	2024-2025 TC	2025-2026
PLANNING AND ZONING:	Dept 0155	<u>Actual</u>	YTD 12/31/24	Final Budget	Department	FS Adj	TC Adj	BOF Adj	Total Budget	\$ CHG	% CHG
1001-10-15101-0155-150001	P&Z SALARY ADMIN	85,901	48,870	97,850	100,786	-	-	-	100,786	2,936	3.00%
1001-10-15101-0155-150003	P&Z SALARY OTHER	184,482	122,586	258,416	259,011	-	-	-	259,011	595	0.23%
1001-10-15101-0155-153385	P&Z OFFICE EXPENSE	15,687	7,355	16,800	43,950	(20,000)	-	-	23,950	7,150	42.56%
1001-10-15101-0155-153579	P&Z VEHICLE FUEL	-	-	928	857	-	-	-	857	(71)	-7.65%
1001-10-15101-0155-153580	P&Z VEHICLE EXP	632	-	1,000	1,000	-	-	-	1,000	-	0.00%
	PLANNING & ZONING	286,703	178,811	374,994	405,604	(20,000)	-	-	385,604	10,610	2.83%
BUDGET - PLANNING & ZONING DEPT		23-24	24-25	24-25	25-26	25-26	25-26	25-26	25-26	2024-2025 TC	2025-2026
REVENUES:	Dept 0155	<u>Actual</u>	YTD 12/31/24	Final Budget	<u>Department</u>	FS Adj	TC Adj	BOF Adj	Total Budget	<u>\$ CHG</u>	<u>% CHG</u>
1001-10-14003-140135	P&Z PERMITS REVENUE	33,811	13,540	38,500	30,300	-	-	-	30,300	(8,200)	-21.30%
1001-10-14007-140740	I/W REVENUE	6,943	2,708	6,500	8,500	-	-	-	8,500	2,000	30.77%
	TOTAL P & Z REVENUE:	40,754	16,248	45,000	38,800	-	-	-	38,800	(6,200)	-13.78%

SALARY DETAIL - PLANNING & ZONING		Budget	Budget			
PLANNING & ZONING	<u>Dept 0155</u>	<u>24-25</u>	<u>25-26</u>			
1001-10-15101-0155-150001	P&Z Administrator	97,850	100,786	*union contractual increase		
	Longevity	-	-	_		
	Total Administration:	97,850	100,786			
1001-10-15101-0155-150003	Zoning Enforcement Officer	79,981	73,435	new hire		
	Longevity	-	-			
	Inland & Wetlands Enforcement Officer	72,836	72,836			
	Longevity	-	-			
	Secretary	46,081	46,081			
	Longevity	-	-			
	Office Manager	59,518	66,660	*union contractual increase		
	Longevity	-	-	_		
	Total Other:	258,416	259,011			
				SALARY SUMMARY	<u>24-25</u>	<u>25-26</u>
	Total P&Z	356,266	359,797	P&Z SALARY ADMIN	97,850	100,786
	Headcount-FT	4	5	P&Z SALARY OTHER	258,416	259,011
	Headcount-PT	-	-	TOTAL PLANNING & ZONING:	356,266	359,797
	_					

BUDGET - PLANNING & ZONING DEF	РТ							
EXPENDITURES:		24-25	25-26	25-26	25-26	25-26	25-26	
1001-10-15101-0155-153385	P&Z OFFICE EXPENSE	Final Budget	Department	FS Adj	TC Adj	BOF Adj	<b>Total Budget</b>	Explanation
Postage		800	2,000				2,000	New WEO position increase mail cost
Office Supplies		2,500	2,500				2,500	
Prof Development/Certification Mai	intenance	1,500	2,250				2,250	KG $\&$ TM Pursuing CAZEO, NEW WEO
Toner Cartridges		1,200	1,200				1,200	
Map printer and printer supplies		1,000	1,000				1,000	
Legal Notices		9,800	35,000	(20,000)			15,000	Moving Notices to CT Post
Nondiscrestionary expense genera	ted by permit application public	-	-				-	
hearings and decision notices			-				-	
		16,800	43,950	(20,000)	-	-	23,950	
		24-25	25-26	25-26	25-26	25-26	25-26	
1001-10-15101-0155-153579	P&Z VEHICLE FUEL	Final Budget	Department	FS Adj	TC Adj	BOF Adj	Total Budget	Explanation
2 Vehicles - Zoning & Wetlands		928	857				857	Trend
		928	857	-	-	-	857	
		24-25	25-26	25-26	25-26	25-26	25-26	
1001-10-15101-0155-153580	P&Z VEHICLE EXP	Final Budget	Department	FS Adj	TC Adj	BOF Adj	Total Budget	Explanation
Annual and Unknown vehicle maint	tenance/repair	1,000	1,000				1,000	
		1,000	1,000	-	-	-	1,000	
BUDGET - PLANNING & ZONING DEF	<u>ਾ</u>							
REVENUE:		24-25	25-26	25-26	25-26	25-26	25-26	
1001-10-14003-0000-140135	P&Z PERMITS REVENUE	Final Budget	Department	FS Adj	TC Adj	BOF Adj	Total Budget	Explanation
P&Z Application Fees		16,500	11,000				11,000	
ZBA Application Fees		2,800	5,400				5,400	
Zoning Permit Fees		18,700	13,500				13,500	
Copies/Maps/Doc Fees		500	400				400	
State Surcharge Fee Hold-Back			-				-	
		38,500	30,300	-	-	-	30,300	
		24-25	25-26	25-26	25-26	25-26	25-26	
1001-10-14007-140740	I/W REVENUE	Final Budget	Department	FS Adj	TC Adj	BOF Adj	Total Budget	Explanation
Application Fees, Agent Approval		6,500	2,900				2,900	
Application Fees, Public Hearing			5,500				5,500	
Fees, IW Citation Program Fines,			-				-	
Copies, Maps, Publications, Misc			100				100	
and State Surcharge			\$ -				-	
		6,500	8,500	-	-	-	8,500	

# FACILITY MAINTENANCE

<b>BUDGET - FACILITY MAINTEN</b>	ANCE (PUBLIC WORKS)	23-24	24-25	24-25	25-26	25-26	25-26	25-26	25-26	2024-2025 TO 20	025-2026
EXPENDITURES:	<u>Dept 0160</u>	<u>Actual</u>	YTD 12/31/24	Final Budget	Department	FS Adj	TC Adj	BOF Adj	Total Budget	<u>\$ CHG</u>	% CHG
1001-10-15101-0160-150003	FACILITY MAINT SALARY OTHER	72,788	49,756	104,144	103,919	-	-	-	103,919	(225)	-0.22%
1001-10-15101-0160-150015	FACILITY MAINT SALARY OVERTIME	5,261	2,791	10,622	10,622	-	-	-	10,622	-	0.00%
1001-10-15101-0160-151040	FACILITY MAINT WATER	2,822	1,328	4,700	4,700	-	-	-	4,700	-	0.00%
1001-10-15101-0160-153075	FACILITY MAINT CONTRACTED SVCS	167,804	61,197	175,475	153,346	-	-	-	153,346	(22,129)	-12.61%
1001-10-15101-0160-153145	FACILITY MAINT EQUIPMENT	-	-	500	500	-	-	-	500	-	0.00%
1001-10-15101-0160-153390	FACILITY MAINT OPERATING EXPENSE	51,769	14,944	43,020	44,206	2,200	-	-	46,406	3,386	7.87%
1001-10-15101-0160-153563	FACILITY MAINT ELECTRIC	108,215	73,195	110,059	118,000	-	-	-	118,000	7,941	7.22%
1001-10-15101-0160-153564	FACILITY MAINT HEAT	44,994	20,572	63,160	56,670	-	-	-	56,670	(6,490)	-10.28%
1001-10-15101-0160-153594	FACILITY MAINT CAPITAL	93,912	68,499	69,915	-	-	-	-	-	(69,915)	-100.00%
	TOTAL FACILITY MAINTENANCE:	547,566	292,282	581,595	491,963	2,200	-	-	494,163	(87,432)	-15.03%

SALARY DETAIL - FACILITY MA	AINTENANCE (PUBLIC WORKS)	Budget	Budget
	<u>Dept 0160</u>	<u>24-25</u>	<u>25-26</u>
1001-10-15101-0160-150003	Custodian	44,776	44,776
	Longevity	225	-
	Building Maintainer/Custodian	58,125	58,125
	Longevity	350	350
	Perfect Attendance	668	668
	Overtime/Replacement Personnel		-
	Total Facility Maintenance Salary Other:	104,144	103,919
1001-10-15101-0160-150015	Overtime/Replacement Personnel	10,622	10,622
		10,622	10,622
	Total Facility Maintenance:	114,766	114,541
	Headcount-FT	2	2
	Headcount-PT	-	-

SALARY SUMMARY	<u>24-25</u>	<u>25-26</u>
FACILITY MAINT SALARY OTHER	114,766	114,541

### **BUDGET - FACILITY MAINTENANCE (PUBLIC WORKS)**

EXPENDITURES:	24-25	25-26	25-26	25-26	25-26	25-26	
1001-10-15101-0160-151040 FACILITY MAINT WATER	Final Budget	Department	FS Adj	TC Adi	BOF Adj	Total Budget	Explanation
23,000 cf	4,000	4,000		·c/taj	2017.03	4,000	Stable consumption
Land Lease Rental	150	150				150	Stable consumption
7 Device backflow preventer testing	550	550				550	
period addition preventer testing	4,700	4,700	_	_	-	4,700	
	,,	7.55				,,,,,	
	24-25	25-26	25-26	25-26	25-26	25-26	
1001-10-15101-0160-153075 FACILITY MAINT CONTRACTED SVCS	Final Budget	Department	FS Adj	TC Adj	BOF Adj	Total Budget	Explanation
HVAC Maintenance Contract (Edgerton - All Buildings)	19,311	18,840	-		-	18,840	Contract through 6/30/2029
Town Hall - Heating & Cooling deteriorated pipe replacement	25,000					-	Updated Proposal
Emergency Generator Service (Sr. Center)	900	900				900	Multi year contract-2027
Emergency Generator Service (Data Center)	900	900				900	Multi year contract-2027
Emergency Generator Service (Town Hall)	1,200	1,350				1,350	Multi year contract-2027
Emergency Generator Service (Library)	950	950				950	Multi year contract-2027
Emergency Generator Service (EMS)	1,780	1,800				1,800	Multi year contract-2027
Emergency Generator Service (Stepney FD#2)	850	950				950	Multi year contract-2027
Emergency Generator Service (Stevenson FD #2)	1,000	1,200				1,200	Multi year contract-2027
Emergency Generator Service (ARX Radio Tower Generator)	800	1,500				1,500	Multi year contract-2027
PD/Town HVAC controls contract - SNE building systems	4,457	4,614				4,614	Updated proposal
Library HVAC controls contract - SNE building systems	3,175	3,290				3,290	Updated proposal
Custodial Services for Police Station/Town Hall	34,944	34,944				34,944	Multi year contract-2027
Custodial Services for cleaning Town Hall - vacation coverage	4,000	4,000				4,000	Anticipated increase
Custodial Cleaning Library	41,509	41,509				41,509	Multi year contract-2027
Town Hall Elevator Maintenance & Inspection Agreement	6,000	7,000				7,000	Anticipated increase
Above ground storage tank & ATG Maintenance & Service (Highway, Town Hall						-	
& Stevenson Sta. #2)	6,500	7,000				7,000	Anticipated increase
Annual Employee Training (SWPPP & SPCC Plans)	1,800	1,800				1,800	
Industrial Stormwater Sampling Collection & DEEP Reporting	3,265	3,265				3,265	
Quarterly Inspection Reports required by SWPPP	2,900	2,900				2,900	
Semi-Annual Inspection reports and plan update required by SWPPP	1,300	1,300				1,300	
Quarterly Stormwater Visual Analysis and quarterly inspections required	2,500	2,500				2,500	
Town Hall /PD Sprinkler System testing & inspection	1,300	1,500				1,500	Updated proposal
Fire Alarm Monitoring - Library - United Alarm Services	451	451				451	Stable Pricing
Fire Alarm Service Contract - Library - UAS Systems	1,050	1,050				1,050	Stable Pricing
Fire Alarm Monitoring - Data Center - United Alarm Services	451	451					Stable Pricing
Fire Alarm Test & Inspect - Town Hall/PD - United Alarm Services	1,482	1,482				-	Stable Pricing
Septic Pump Out - Town Hall & Library - Wind River	3,700	3,900				3,900	Trend
Overhead Doors Service	2,000	2,000				2,000	Trend
	175,475	153,346	-	-	-	153,346	

	24-25	25-26	25-26	25-26	25-26	25-26	
1001-10-15101-0160-153145 FACILITY MAINT EQUIPMENT	Final Budget	Department	FS Adj	TC Adj	BOF Adj	Total Budget	Explanation
Oil / Air Filter Change (Oil Change 4, Air Filter 4)	100	100				100	Trend
Vehicle R&M (Tune-up, Brakes, Battery, Belts, Hoses, Fluids, ETC)	400	400				400	Trend
	500	500	-	-	-	500	
	24-25	25-26	25-26	25-26	25-26	25-26	
1001-10-15101-0160-153390 FACILITY MAINT OPERATING EXPENSE	Final Budget	Department	FS Adj	TC Adj	BOF Adj	Total Budget	Explanation
Cleaning/Maintenance supplies (bulbs, paper goods)	8,550	8,550					Trend
Building, Equipment & Generator Maintenance	10,750	10,750				10,750	Trend
Town Hall Garbage Service	4,200	4,536				4,536	Anticipated increase
Town Hall Entryway Carpet Service	3,080	3,080	2,200			5,280	\$500 moved from Library and \$1700 moved from P&R
Town Hall Fire Extinguisher testing & maintenance	650	750				750	
Town Hall Dumb Waiter 2 yr. Registration Renewal	400					-	300 Renewal 2024
Town Hall Passenger Elevator 2 yr. Registration Renewal		500				500	
Maintenance of Stepney #2, Monroe #2 & Stevenson #2 Firehouses	14,350	14,500				14,500	Trend
State of CT 2 yr. Boiler inspection/Certification (Town Hall, Stevenson Fire x 3ct		400				400	
Monroe Fire #1)						-	
Clerical Union Contract - Building Maintainer & Custodian Boots @ \$225/EA	1,040	1,140				1,140	Union Contract
& Clothing @ \$225/EA X 2ct & Tee shirts/Sweatshirts @ \$120/EA X 2ct						-	
	43,020	44,206	2,200	-	-	46,406	
	24-25	25-26	25-26	25-26	25-26	25-26	
1001-10-15101-0160-153563 FACILITY MAINT ELECTRIC	Final Budget	Department	FS Adj	TC Adj	BOF Adj	Total Budget	· · · · · · · · · · · · · · · · · · ·
~662,738 kwh @ blended rate based on rate classification	105,862	114,000				114,000	
Chalk Hill	4,197	4,000				4,000	Trend
	110,059	118,000	-	-	-	118,000	
	24-25	25-26	25-26	25-26	25-26	25-26	
1001-10-15101-0160-153564 FACILITY MAINT HEAT	Final Budget	Department	FS Adj	TC Adj	BOF Adj	Total Budget	· · · · · · · · · · · · · · · · · · ·
#2 Heating Fuel (21,000 Gallons @ \$3.007625/Gal)	63,160	56,670				56,670	Improved contract rate
NEW - COMMUNITY CENTER SITE							
	63,160	56,670	-	-	-	56,670	
	24.25	25.25	25.26	25.26	25.26	25.20	
4004 40 45404 0450 450504 - 54 CHUTY ARABIT CADITAL	24-25	25-26	25-26	25-26	25-26	25-26	E desire.
1001-10-15101-0160-153594 FACILITY MAINT CAPITAL	Final Budget	Department	FS Adj	TC Adj	BOF Adj	Total Budget	
Town Hall Chiller and Lighting Upgrades	69,915					-	Term payoff
	69,915	-	-	-	-	-	

# COMMUNITY CENTER SITE

<b>BUDGET - COMMUNITY CENTER SITE</b>	(PUBLIC WORKS)	23-24	24-25	24-25	25-26	25-26	25-26	25-26	25-26	2024-2025 T	O 2025-2026
EXPENDITURES:	Dept 0161	Actual	YTD 12/31/24	Final Budget	Department	FS Adj	TC Adj	BOF Adj	<b>Total Budget</b>	\$ CHG	% CHG
1001-10-15101-0161-150003	COMMUNITY CTR SITE SALARY OTHER	-	-	-	-	-	-	-	-	-	0.00%
1001-10-15101-0161-151040	COMMUNITY CTR SITE WATER	-	-	7,000	7,500	-	-	-	7,500	500	7.14%
1001-10-15101-0161-151075	COMMUNITY CTR SITE CONTRACTED SERVICES	-	1,100	55,000	55,534	-	-	-	55,534	534	0.97%
1001-10-15101-0161-153145	COMMUNITY CTR SITE EQUIPMENT	-	-	4,000	3,500	-	-	-	3,500	(500)	-12.50%
1001-10-15101-0161-153390	COMMUNITY CENTER SITE OPERATING EXPENSE	-	-	6,000	6,200	-	-	-	6,200	200	3.33%
1001-10-15101-0161-153563	COMMUNITY CTR SITE ELECTRIC	-	-	7,000	7,000	-	-	-	7,000	-	0.00%
1001-10-15101-0161-153564	COMMUNITY CENTER SITE HEAT	-	-	46,000	49,114	-	-	-	49,114	3,114	6.77%
1001-10-15101-0161-153579	COMMUNITY CENTER SITE VEHICLE FUEL	-	-	-	-	-	-	-	-	-	0.00%
1001-10-15101-0161-153594	COMMUNITY CENTER SITE CAPITAL	-	-	-	-	-	-	-	-	-	0.00%
	TOTAL COMMUNITY CENTER SITE:	-	1,100	125,000	128,848	-	-	-	128,848	3,848	3.08%

<b>BUDGET - COMMUNITY CENTER S</b>	ITE (PUBLIC WORKS)							
		24-25	25-26	25-26	25-26	25-26	25-26	
1001-10-15101-0161-151040	COMMUNITY CTR SITE WATER	Final Budget	Department	FS Adj	TC Adj	BOF Adj	Total Budget	Explanation
Water Service		5,000	5,000				5,000	Based upon prior info
5 ct Backflow preventer testing/repa	ir & replacement	2,000	2,500				2,500	New Facility & Need more information
		7,000	7,500	-	-	-	7,500	
		24-25	25-26	25-26	25-26	25-26	25-26	
1001-10-15101-0161-151075	COMMUNITY CTR SITE CONTRACTED SERVICES	Final Budget	Department	FS Adj	TC Adj	BOF Adj	Total Budget	Explanation
Garbage Disposal		1,900	1,900				1,900	New Facility & Need more information
HVAC PM Maint		8,000	8,000				8,000	New Facility & Need more information P/U every 2 weeks
UAS Fire Alarm Monitoring		675	675				675	New Facility & Need more information
UAS Service Contract		1,050	1,050				1,050	New Facility & Need more information
Fire Alarm Test & Inspect		1,400	1,400				1,400	New Facility & Need more information
Septic Pump Out		1,000	1,000				1,000	New Facility & Need more information
Custodial Cleaning		40,975	41,509				41,509	Used Library Costing as Estimate
		55,000	55,534	-	-	-	55,534	
		24-25	25-26	25-26	25-26	25-26	25-26	
1001-10-15101-0161-153145	COMMUNITY CTR SITE EQUIPMENT	Final Budget	Department	FS Adj	TC Adj	BOF Adj	Total Budget	Explanation
Anticipated expenses		4,000	3,500				3,500	
		4.000	3 500				2 500	
		4,000	3,500	-	•	-	3,500	
		24-25	25-26	25-26	25-26	25-26	25-26	
1001-10-15101-0161-153390	COMMUNITY CENTER SITE OPERATING EXPENSE	Final Budget	Department	FS Adj	TC Adj	BOF Adj	Total Budget	Explanation
Boiler Certification			200				200	
Cleaning/Maintenance supplies (bul	lbs, paper goods)	6,000	6,000				6,000	
		6,000	6,200	-	-	-	6,200	
		24-25	25-26	25-26	25-26	25-26	25-26	
1001 10 15101 0151 153553	COMMUNITY CTR SITE ELECTRIC							Findenskin.
1001-10-15101-0161-153563	COMMONITY CIRSITE ELECTRIC	Final Budget	Department	FS Adj	TC Adj	BOF Adj	Total Budget	
2023 14,000 KW		7,000	7,000 <b>7.000</b>				7,000	· ·
		7,000	7,000	-	-	-	7,000	by Traditions with anticipated increase on 64% for construction and light use.
		24-25	25-26	25-26	25-26	25-26	25-26	
1001-10-15101-0161-153564	COMMUNITY CENTER SITE HEAT	Final Budget	Department	FS Adj	TC Adj	BOF Adj	Total Budget	Explanation
#2 Heating Oil ((est. 18,200 gallons @	\$2.698551/Gal - (700 gal/wk x 26 weeks))	46,000	49,114				49,114	Projected consumption Contract Committed 12,000 Gallons
		46,000	49,114	-	-	-	49,114	
		24-25	25-26	25-26	25-26	25-26	25-26	
1001-10-15101-0161-153579	COMMUNITY CENTER SITE VEHICLE FUEL	Final Budget	Department	FS Adj	TC Adi	BOF Adj	Total Budget	Explanation
	The second secon	Dauget	_ spartment			20uj	-	
		-	-	-	-	-	-	
		24-25	25-26	25-26	25-26	25-26	25-26	
1001-10-15101-0161-153594	COMMUNITY CENTER SITE CAPITAL	Final Budget	Department	FS Adj	TC Adj	BOF Adj	Total Budget	Evalenation
1001-10-13101-0101-133334	COMMONITY CENTER SITE CAPITAL	i illai buuget	Department	ra Auj	i C Auj	DOF AUJ	Total Buuget	Explanation

# SPECIAL & REGIONAL PROGRAMS

BUDGET - SPECIAL PROGRAMS		23-24	24-25	24-25	25-26	25-26	25-26	25-26	25-26	2024-2025 TO	2025-2026
EXPENDITURES:	<u>Dept 0200</u>	<u>Actual</u>	YTD 12/31/24	Final Budget	Department	FS Adj	TC Adj	BOF Adj	Total Budget	<u>\$ CHG</u>	% CHG
1001-10-15101-0200-151210	SP C-MED COMMUN CONT	94,122	99,036	98,536	104,600	-	-	-	104,600	6,064	6.15%
1001-10-15101-0200-151240	S P MEMORIAL DAY PARADE	-	-	3,000	3,000	-	-	-	3,000	-	0.00%
1001-10-15101-0200-151270	SP VOL FIRE TAX INCENTIVE	49,924	49,418	55,000	55,000	(5,000)	-	-	50,000	(5,000)	-9.09%
1001-10-15101-0200-151280	SP CENTER FOR FAMILY JUSTICE	-	-	10,000	10,000	-	-	-	10,000	-	0.00%
	TOTAL SPECIAL PROGRAMS	144,045	148,454	166,536	172,600	(5,000)	-	-	167,600	1,064	0.64%

BUDGET - REGIONAL PROGRAMS		23-24	24-25	24-25	25-26	25-26	25-26	25-26	25-26	2024-2025 TO	2025-2026
EXPENDITURES:	Dept 0250	<u>Actual</u>	YTD 12/31/24	Final Budget	Department	FS Adj	TC Adj	BOF Adj	Total Budget	\$ CHG	% CHG
1001-10-15101-0250-151300	RP CT CONF OF MUNICIPALITIES	12,053	12,053	12,053	12,053	-	-	-	12,053	-	0.00%
1001-10-15101-0250-151310	RP CT SMALL TOWN	1,275	-	1,275	1,275	-	-	-	1,275	-	0.00%
1001-10-15101-0250-151320	RP LAKE ZOAR AUTHORITY	28,327	28,327	28,327	35,200	(6,200)	-	-	29,000	673	2.38%
1001-10-15101-0250-151330	RP REGIONAL COUNCIL OF GOVERNMENT	8,876	8,876	8,876	8,876	-	-	-	8,876	-	0.00%
1001-10-15101-0250-151340	RP SOUTHWEST CONSERVATION DISTRICT	1,500	1,500	1,500	1,500	-	-	-	1,500	-	0.00%
1001-10-15101-0250-151350	RP PROBATE COURT	5,682	6,021	6,021	6,533	-	-	-	6,533	512	8.50%
	TOTAL REGIONAL PROGRAMS	57,713	56,777	58,052	65,437	(6,200)	-	-	59,237	1,185	2.04%

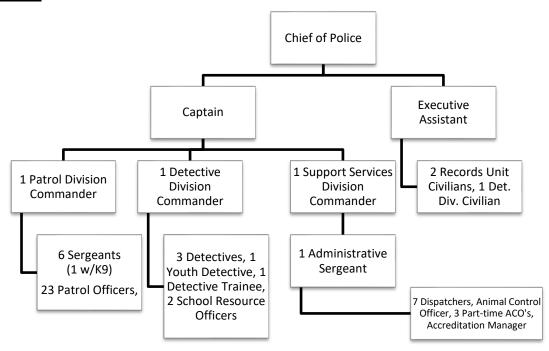
# POLICE DEPARTMENT

The Monroe Police Department provides a safe and orderly environment in the town through professional services, dedication and partnership with the community to enhance the quality of life, while maintaining the highest moral and ethical standards.

### **PRIMARY PROGRAMS & SERVICES**

- Responsible for all Law Enforcement activity within the Town of Monroe.
- Investigate all criminal offenses, vehicular collisions and serious injury events within this jurisdiction.
- Provide community-oriented, crime prevention strategies to residents and businesses to deter or prevent criminal behavior or anti-social conduct.
- First Responders for Emergency Medical Services.
- Proactive traffic safety initiatives.
- Active partnership with the community, focused on programs, activities and events with our youth and other community members and organizations.

### **ORGANIZATION CHART**



# **PERFORMANCE METRICS**

	2021-2022	2022-2023	2023-2024
ASSAULTS	5	3	6
BURGLARY	19	21	22
LARCENY	99	95	61
ROBBERY	1	2	1
SEX CRIMES	8	13	7
DOMESTIC VIOLENCE	112	130	106
STOLEN VEHICLE	17	12	13
MOTOR VEHICLE ACCIDENTS	405	386	394
EVADING ACCIDENTS	52	49	42
TRAFFIC STOPS	2406	1956	1985
DUI	31	26	26
DRUG/NARCOTICS	6	13	5
WEAPONS VIOLATIONS	10	11	12
PSYCHIATRIC	78	71	57

## SIGNIFICANT ACCOMPLISHMENTS

- Community Resource Officers ran, attended or sponsored more events/programs than ever before, promoting the strong commitment to the community, highlighted by the most well attended Night at the Park yet.
- Proactively sought grant-funding, receiving almost \$120,000.00, to provide services and resources without impacting our budget; e.g., a rural-road, speed-enforcement grant to proactively run radar on non-primary roadways, and a grant to replace e-ticket printers in all patrol vehicles allowing our officers to be more efficient.
- Continued to run at nearly full-staffing, while utilizing strong recruitment efforts to fill vacancies as quickly as possible with qualified candidates.

### **GOALS & OBJECTIVES**

- Increase Department staffing level by two new officers to increase evening patrol shift minimum staffing, which is currently the same as it was in the 1980's. This is the first step in a much-needed department expansion to address oversaturation of patrol with Calls for Service and inability of the Department to meet all of the community needs within the constraints of our current staffing.
- Continue to recruit the best candidates to become Monroe Police Officers, hiring both entry level and lateral transfer officers, providing a diverse workforce representative of our community.
- Engage in policing strategies to continually improve the effectiveness, efficiency and legitimacy of the department, with a focus on improving traffic safety and addressing chronic societal concerns.
- Continue to promote employee's physical and emotional wellness by adopting a standardized program, celebrating the tradition of our department and establishing partnerships to provide wellness options to our officers.
- Promote Leadership and Officer Development through higher learning to ensure officers attain their career goals and allow us to present the most professional department to our community.
- Strengthen our community relationships, especially with our youth, through continued community engagement.

### **BUDGET HIGHLIGHTS**

- Increase in all Salary lines due to wage adjustments for Patrol and Dispatch.
- Decrease in fuel line due to price drop and three-year usage trending downward.
- Increase in traffic control line due to three-year upfront payment for FARO scanner.
- Slight increase in most other lines due to increases to all other existing service contracts and user fees.
- Slight increases on most equipment lines due to universal inflationary impact.
- Substantial increase in Radio line due to radio service contract with NORCOM covering Police, Fire, EMS and Public Works radios.

BUDGET - POLICE DEPARTMEN	NT										
EXPENDITURES:	_	23-24	24-25	24-25	25-26	25-26	25-26	25-26	25-26	2024-2025 TO 20	25-2026
POLICE ADMIN:	Dept 0300	<u>Actual</u>	YTD 12/31/24	Final Budget	Department	FS Adj	TC Adj	BOF Adj	Total Budget	\$ CHG	% CHG
1001-10-15103-0300-150001	POL SALARY ADMIN	136,187	72,767	146,515	146,515	-	-	-	146,515	-	0.00%
1001-10-15103-0300-150003	POL SALARY OTHER	300,063	152,731	329,251	330,474	-	-	-	330,474	1,223	0.37%
1001-10-15103-0300-153385	POL OFFICE-EXPENSE	11,488	2,178	11,700	11,800	_	_	-	11,800	100	0.85%
	TOTAL POLICE ADMIN:	447,739	227,676	487,466	488,789	-	-	-	488,789	1,323	0.27%
		23-24	24-25	24-25	25-26	25-26	25-26	25-26	25-26	2024-2025 TO 20	25-2026
POLICE PERSONNEL:	Dept 0305	<u>Actual</u>	YTD 12/31/24	Final Budget	<u>Department</u>	FS Adj	TC Adj	BOF Adj	Total Budget	<u>\$ CHG</u>	% CHG
1001-10-15103-0305-150007	POL SALARY UNIFORM	3,490,502	1,711,618	3,750,176	3,759,291	-	-	-	3,759,291	9,115	0.24%
1001-10-15103-0305-150009	POL SALARY DISPATCHER	428,073	223,791	558,413	554,985	-	-	-	554,985	(3,428)	-0.61%
1001-10-15103-0305-150011	POL SALARY AUXILLARY STAFF	28,874	12,634	35,754	33,202	-	-	-	33,202	(2,552)	-7.14%
1001-10-15103-0305-150013	POL SALARY HOLIDAY	176,766	83,894	189,776	211,637	-	-	-	211,637	21,861	11.52%
1001-10-15103-0305-150015	POL SALARY OVERTIME	275,984	132,483	358,129	415,848	(15,848)	-	-	400,000	41,871	11.69%
1001-10-15103-0305-150017	POL SALARY O/T TACTICAL	43,578	26,190	52,796	56,096	-	-	-	56,096	3,300	6.25%
1001-10-15103-0305-151500	POL UNIFORM ALLOWANCE	66,185	17,300	69,518	78,014	-	-	-	78,014	8,496	12.22%
1001-10-15103-0305-153410	POL PENSION	964,619	530,577	1,113,085	1,191,503	-	-	-	1,191,503	78,418	7.05%
	TOTAL POLICE PERSONNEL:	5,474,582	2,738,486	6,127,647	6,300,577	(15,848)	-	-	6,284,729	157,082	2.56%
		23-24	24-25	24-25	25-26	25-26	25-26	25-26	25-26	2024-2025 TO 20	
POLICE OPERATIONS:	<u>Dept 0310</u>	<u>Actual</u>	YTD 12/31/24	Final Budget	Department	FS Adj	TC Adj	BOF Adj	Total Budget	<u>\$ CHG</u>	% CHG
1001-10-15103-0310-151505	POL SAFETY EQUIPMENT	41,684	8,689	38,813	39,213		-	-	39,213	400	1.03%
1001-10-15103-0310-151510	POL NEW POLICE CARS	93,044	-	93,763	193,350	(193,350)	-	-	-	(93,763)	-100.00%
1001-10-15103-0310-151516	POLTRAINING	33,586	14,946	32,500	38,900	-	-	-	38,900	6,400	19.69%
1001-10-15103-0310-151520	POL AUDIO/VISUAL	2,428	307	2,200	2,200	-	-	-	2,200	-	0.00%
1001-10-15103-0310-151525	POL DETECTIVE BUREAU	7,660	4,816	10,550	10,150	-	-	-	10,150	(400)	-3.79%
1001-10-15103-0310-151530	POL TRAFFIC CONTROL	3,917	2,032	3,980	20,420	-	-	-	20,420	16,440	413.07%
1001-10-15103-0310-151535	POL RADIO	5,039	4,076	4,400	138,042	(132,842)	-	-	5,200	800	18.18%
1001-10-15103-0310-151540	POL RECORD ROOM	31,964	29,067	34,158	36,145	-	-	-	36,145	1,987	5.82%
1001-10-15103-0310-151545	POL RANGE MAINTENANCE	991	348	1,350	1,350	-	-	-	1,350	-	0.00%
1001-10-15103-0310-151550	POL YOUTH BUREAU	2,280	765	3,100	6,400	-	-	-	6,400	3,300	106.45%
1001-10-15103-0310-151555	POL CRIME PREVENTION	6,022	1,536	29,879	25,900	-	-	-	25,900	(3,979)	-13.32%
1001-10-15103-0310-151560	POL ABANDON VEH EXP	436	-	500	500	-	-	-	500	-	0.00%
1001-10-15103-0310-153060	POL COMMUNICATIONS	10,753	3,814	9,035	7,595	-	-	-	7,595	(1,440)	-15.94%
1001-10-15103-0310-153145	POL EQUIPMENT	28,924	5,315	23,750	12,360	-	-	-	12,360	(11,390)	-47.96%
1001-10-15103-0310-153390	POL OPERATING EXPENSE	66,630	40,358	77,483	75,962	-	-	-	75,962	(1,521)	-1.96%
1001-10-15103-0310-153579	POL VEHICLE FUEL	100,631	44,219	92,800	80,100	-	-	-	80,100	(12,700)	-13.69%
1001-10-15103-0310-153580	POLVEHICLE-EXPENSE	46,250	23,577	50,000	52,150	-	-	-	52,150	2,150	4.30%
1001-10-15103-0310-153594	POL CAPITAL		-	-	-	-	-	_	-	-	0.00%
	TOTAL POLICE OPERATIONS:	482,238	183,866	508,261	740,737	(326,192)	-	-	414,545	(93,716)	-18.44%
	SUBTOTAL - POLICE	6,404,559	3,150,028	7,123,374	7,530,102	(342,040)	-	-	7,188,062	64,688	0.91%
		23-24	24-25	24-25	25-26	25-26	25-26	25-26	25-26	2024-2025 TO 20	
ANIMAL CONTROL:	Dept 0315	<u>Actual</u>	YTD 12/31/24	Final Budget	<u>Department</u>	<u>FS Adj</u>	TC Adj	BOF Adj	Total Budget	<u>\$ CHG</u>	% CHG
1001-10-15103-0315-150003	AC SALARY OTHER	54,560	26,746	56,946	56,946	-	-	-	56,946	0	0.00%
1001-10-15103-0315-150005	AC SALARY PT	20,373	13,427	52,780	56,614	-	-	-	56,614	3,834	7.26%
1001-10-15103-0315-150015	AC OVERTIME	3,445	1,464	4,197	4,280	-	-	-	4,280	83	1.98%
1001-10-15103-0315-153045	AC BUILDING & GROUND MAINTENANCE	2,846	566	2,400	2,420	-	-	-	2,420	20	0.83%
1001-10-15103-0315-153145	AC EQUIPMENT	-	-	-	-	-	-	-	-	-	0.00%
1001-10-15103-0315-153390	AC OPERATING EXPENSE	6,083	2,982	8,600	9,550	-	-	-	9,550	950	11.05%
1001-10-15103-0315-153563	AC ELECTRIC	2,078	1,086	3,750	3,950	-	-	-	3,950	200	5.33%
1001-10-15103-0315-153564	AC HEAT	3,982	419	4,750	4,750	-	-	-	4,750	-	0.00%
1001-10-15103-0315-153579	AC VEHICLE FUEL	1,723	1,000	2,500	2,500	-	-	-	2,500	-	0.00%
1001-10-15103-0315-153580	AC VEHICLE EXPENSE	844	-	900	900	-	<u> </u>	<u>-</u> -	900	<u>-</u>	0.00%
	TOTAL ANIMAL CONTROL:	95,935	47,692	136,823	141,910	-	-	-	141,910	5,087	3.72%
	TOTAL POLICE EXPENDITURES:	6,500,494	3,197,720	7,260,197	7,672,012	(342,040)			7,329,972	69,775	0.96%
	IO IAL FOLICE LAFLINDITURES.	0,300,434	3,131,120	1,200,13/	7,072,012	(372,040)			1,343,314	03,773	0.50%

BUDGET - POLICE DEPARTMENT		23-24	24-25	24-25	25-26	25-26	25-26	25-26	25-26	2024-2025 TO	2025-2026
REVENUES:		<u>Actual</u>	YTD 12/31/24	Final Budget	<u>Department</u>	FS Adj	TC Adj	BOF Adj	Total Budget	<u>\$ CHG</u>	<u>% CHG</u>
1001-10-14003-140105	POLICE PERMITS REVENUE	17,874	7,655	17,000	17,000	-	-	-	17,000	-	0.00%
	TOTAL POLICE REVENUES:	17,874	7,655	17,000	17,000	-	-	-	17,000	-	0.00%

TOTAL POLICE REVENUES	: 17,874 7	,655 17,0	17	7,000
SALARY DETAIL - POLICE DEPA	RTMENT	Budget	Budget	
ADMINISTRATION	Dept 0300	24-25	<b>25-26</b>	
1001-10-15103-0300-150001	Police Chief	144,265	144,265	
	Longevity	450	450	
	Education	500	500	
	Uniform Allowance	1,300	1,300	
	Total Admin:	146,515	146,515	_
		.,-	,,,,,,,,,,,,,,,,,,,,,,,,,,,,,,,,,,,,,,,	
1001-10-15103-0300-150003	Police Captain	128,785	128,785	
	Longevity	450	450	
	Education	750	750	
	Uniform Allowance	1,000	1,000	
	Executive Assistant	60,600	67,980	*union contractual increase
	Longevity	225	225	
	Detective Division Assistant	44,531		new hire
	Longevity	450	-	
	Records Clerk	41,151	40.218	new hire
	Longevity	-	-	
	Support Services Assistant	50,859	50,859	
	Longevity	450	450	
	Leap Day		-	
	Total Other:	329,251	330,474	<del>-</del>
		5_5,_5_	,	
	Total Police Administration:	475.766	476.000	=
	rotal Police Administration:	475,766	476,989	
	Total Police Administration:	4/5,/66	476,989 Department	
PERSONNEL		,	Department	
PERSONNEL 1001-10-15103-0305-150007	Dept 0305 Lieutenants Step 2 - 3 officers	<b>24-25</b> 332,950	•	
	<u>Dept 0305</u> Lieutenants Step 2 - 3 officers	<b>24-25</b> 332,950	Department <u>25-26</u> 332,950	
	<u>Dept 0305</u> Lieutenants Step 2 - 3 officers Sergeants Step 2 - 6 officers	<u>24-25</u>	Department <u>25-26</u>	
	<u>Dept 0305</u> Lieutenants Step 2 - 3 officers Sergeants Step 2 - 6 officers Sergeants Step 1 to 2 - 2 officers	24-25 332,950 600,530	Department <u>25-26</u> 332,950 599,911	
	<u>Dept 0305</u> Lieutenants Step 2 - 3 officers Sergeants Step 2 - 6 officers Sergeants Step 1 to 2 - 2 officers Administrative Sergeants Step 1 -1 officer	24-25 332,950 600,530 - 99,985	Department 25-26 332,950 599,911 - 99,985	
	Dept 0305 Lieutenants Step 2 - 3 officers Sergeants Step 2 - 6 officers Sergeants Step 1 to 2 - 2 officers Administrative Sergeants Step 1 -1 officer Detectives Step 6 - 3 officers	<b>24-25</b> 332,950 600,530	Department <u>25-26</u> 332,950 599,911	
	Dept 0305 Lieutenants Step 2 - 3 officers Sergeants Step 2 - 6 officers Sergeants Step 1 to 2 - 2 officers Administrative Sergeants Step 1 -1 officer Detectives Step 6 - 3 officers Detectives Step 5 to 6 - 0 officers	24-25 332,950 600,530 - 99,985 270,229	<b>Department</b> 25-26 332,950 599,911 - 99,985 270,230	
	Dept 0305 Lieutenants Step 2 - 3 officers Sergeants Step 2 - 6 officers Sergeants Step 1 to 2 - 2 officers Administrative Sergeants Step 1 -1 officer Detectives Step 6 - 3 officers Detectives Step 5 to 6 - 0 officers Youth Officer Step 6 - 1 officer	24-25 332,950 600,530 - 99,985 270,229 - 90,076	<b>Department</b> 25-26 332,950 599,911 - 99,985 270,230	Moved to Officer 6
	Dept 0305 Lieutenants Step 2 - 3 officers Sergeants Step 2 - 6 officers Sergeants Step 1 to 2 - 2 officers Administrative Sergeants Step 1 -1 officer Detectives Step 6 - 3 officers Detectives Step 5 to 6 - 0 officers Youth Officer Step 6 - 1 officer Computer Forensics Examiner Step 6 - 1 officer	24-25 332,950 600,530 - 99,985 270,229 - 90,076 90,076	<b>Department</b> 25-26 332,950 599,911 - 99,985 270,230 - 90,077	Moved to Officer 6
	Dept 0305 Lieutenants Step 2 - 3 officers Sergeants Step 2 - 6 officers Sergeants Step 1 to 2 - 2 officers Administrative Sergeants Step 1 -1 officer Detectives Step 6 - 3 officers Detectives Step 5 to 6 - 0 officers Youth Officer Step 6 - 1 officer Computer Forensics Examiner Step 6 - 1 office SRO Step 6 - 2 officers	24-25 332,950 600,530 - 99,985 270,229 - 90,076	<b>Department</b> 25-26 332,950 599,911 - 99,985 270,230	Moved to Officer 6
	Dept 0305 Lieutenants Step 2 - 3 officers Sergeants Step 2 - 6 officers Sergeants Step 1 to 2 - 2 officers Administrative Sergeants Step 1 -1 officer Detectives Step 6 - 3 officers Detectives Step 5 to 6 - 0 officers Youth Officer Step 6 - 1 officer Computer Forensics Examiner Step 6 - 1 office SRO Step 6 - 2 officers SRO Step 5 to 6 - 0 officers	24-25 332,950 600,530 - 99,985 270,229 - 90,076 90,076 180,153	Department 25-26 332,950 599,911 - 99,985 270,230 - 90,077 - 180,153	Moved to Officer 6
	Dept 0305 Lieutenants Step 2 - 3 officers Sergeants Step 2 - 6 officers Sergeants Step 1 to 2 - 2 officers Administrative Sergeants Step 1 -1 officer Detectives Step 6 - 3 officers Detectives Step 5 to 6 - 0 officers Youth Officer Step 6 - 1 officer Computer Forensics Examiner Step 6 - 1 offices SRO Step 6 - 2 officers SRO Step 5 to 6 - 0 officers Allowance for Detective Bureau - 7 officers	24-25 332,950 600,530 - 99,985 270,229 - 90,076 90,076 180,153 - 8,050	Department 25-26 332,950 599,911 - 99,985 270,230 - 90,077 - 180,153 - 6,900	Moved to Officer 6
	Dept 0305 Lieutenants Step 2 - 3 officers Sergeants Step 2 - 6 officers Sergeants Step 1 to 2 - 2 officers Administrative Sergeants Step 1 -1 officer Detectives Step 6 - 3 officers Detectives Step 5 to 6 - 0 officers Youth Officer Step 6 - 1 officer Computer Forensics Examiner Step 6 - 1 offic SRO Step 6 - 2 officers SRO Step 5 to 6 - 0 officers Allowance for Detective Bureau - 7 officers Patrol Officers Step 6 - 20 officers	24-25 332,950 600,530 - 99,985 270,229 - 90,076 90,076 180,153 - 8,050 1,621,426	Department 25-26 332,950 599,911 - 99,985 270,230 - 90,077 - 180,153 - 6,900 1,801,532	Moved to Officer 6
	Dept 0305 Lieutenants Step 2 - 3 officers Sergeants Step 2 - 6 officers Sergeants Step 1 to 2 - 2 officers Administrative Sergeants Step 1 - 1 officer Detectives Step 6 - 3 officers Detectives Step 5 to 6 - 0 officers Youth Officer Step 6 - 1 officer Computer Forensics Examiner Step 6 - 1 offic SRO Step 6 - 2 officers SRO Step 5 to 6 - 0 officers Allowance for Detective Bureau - 7 officers Patrol Officers Step 6 - 20 officers Patrol Officers Step 5 to 6 - officer	24-25 332,950 600,530 - 99,985 270,229 - 90,076 180,153 - 8,050 1,621,426 178,934	Department 25-26 332,950 599,911 - 99,985 270,230 - 90,077 - 180,153 - 6,900	Moved to Officer 6
	Dept 0305 Lieutenants Step 2 - 3 officers Sergeants Step 2 - 6 officers Sergeants Step 1 to 2 - 2 officers Administrative Sergeants Step 1 - 1 officer Detectives Step 6 - 3 officers Detectives Step 5 to 6 - 0 officers Youth Officer Step 6 - 1 officer Computer Forensics Examiner Step 6 - 1 officer SRO Step 6 - 2 officers SRO Step 5 to 6 - 0 officers Allowance for Detective Bureau - 7 officers Patrol Officers Step 6 - 20 officers Patrol Officers Step 5 to 6 - officer Patrol Officers Step 5 to 6 - officer	24-25 332,950 600,530 - 99,985 270,229 - 90,076 90,076 180,153 - 8,050 1,621,426	Department 25-26 332,950 599,911 - 99,985 270,230 - 90,077 - 180,153 - 6,900 1,801,532	Moved to Officer 6
	Dept 0305 Lieutenants Step 2 - 3 officers Sergeants Step 2 - 6 officers Sergeants Step 1 to 2 - 2 officers Administrative Sergeants Step 1 -1 officer Detectives Step 6 - 3 officers Detectives Step 5 to 6 - 0 officers Youth Officer Step 6 - 1 officer Computer Forensics Examiner Step 6 - 1 officer SRO Step 6 - 2 officers SRO Step 5 to 6 - 0 officers Allowance for Detective Bureau - 7 officers Patrol Officers Step 6 - 20 officer Patrol Officers Step 5 to 6 - officer Patrol Officers Step 4 to 5 - 3 officers Patrol Officers Step 3 to 4 - 1 officer	24-25 332,950 600,530 - 99,985 270,229 - 90,076 180,153 - 8,050 1,621,426 178,934	Department 25-26 332,950 599,911 - 99,985 270,230 - 90,077 - 180,153 - 6,900 1,801,532 177,415	Moved to Officer 6
	Dept 0305 Lieutenants Step 2 - 3 officers Sergeants Step 2 - 6 officers Sergeants Step 1 to 2 - 2 officers Administrative Sergeants Step 1 -1 officer Detectives Step 6 - 3 officers Detectives Step 5 to 6 - 0 officers Youth Officer Step 6 - 1 officer Computer Forensics Examiner Step 6 - 1 officer SRO Step 6 - 2 officers Allowance for Detective Bureau - 7 officers Patrol Officers Step 6 - 20 officers Patrol Officers Step 5 to 6 - officer Patrol Officers Step 5 to 6 - officer Patrol Officers Step 3 to 4 - 1 officer Patrol Officers Step 2 to 3 - 0 officers	24-25 332,950 600,530 - 99,985 270,229 - 90,076 180,153 - 8,050 1,621,426 178,934 83,426	Department 25-26 332,950 599,911 - 99,985 270,230 - 90,077 - 180,153 - 6,900 1,801,532	Moved to Officer 6
	Dept 0305 Lieutenants Step 2 - 3 officers Sergeants Step 2 - 6 officers Sergeants Step 1 to 2 - 2 officers Administrative Sergeants Step 1 -1 officer Detectives Step 6 - 3 officers Detectives Step 5 to 6 - 0 officers Youth Officer Step 6 - 1 officer Computer Forensics Examiner Step 6 - 1 office SRO Step 6 - 2 officers SRO Step 6 - 0 officers Allowance for Detective Bureau - 7 officers Patrol Officers Step 6 - 20 officers Patrol Officers Step 5 to 6 - officer Patrol Officers Step 3 to 4 - 1 officer Patrol Officers Step 2 to 3 - 0 officers Patrol Officers Step 5 to 6 - 2 officers	24-25 332,950 600,530 - 99,985 270,229 - 90,076 180,153 - 8,050 1,621,426 178,934 83,426	Department 25-26 332,950 599,911 - 99,985 270,230 - 90,077 - 180,153 - 6,900 1,801,532 177,415 140,525	
	Dept 0305 Lieutenants Step 2 - 3 officers Sergeants Step 2 - 6 officers Sergeants Step 1 to 2 - 2 officers Administrative Sergeants Step 1 -1 officer Detectives Step 6 - 3 officers Detectives Step 5 to 6 - 0 officers Youth Officer Step 6 - 1 officer Computer Forensics Examiner Step 6 - 1 office SRO Step 6 - 2 officers SRO Step 6 - 0 officers Allowance for Detective Bureau - 7 officers Patrol Officers Step 6 - 20 officers Patrol Officers Step 5 to 6 - officer Patrol Officers Step 4 to 5 - 3 officers Patrol Officers Step 3 to 4 - 1 officer Patrol Officers Step 2 to 3 - 0 officers Patrol Officers Step 5 to 6 - 2 officers Patrol Officers Step 5 to 6 - 2 officers	24-25 332,950 600,530 - 99,985 270,229 - 90,076 180,153 - 8,050 1,621,426 178,934 83,426	Department 25-26 332,950 599,911 - 99,985 270,230 - 90,077 - 180,153 - 6,900 1,801,532 177,415 - 140,525	new hire 4/1/26
	Dept 0305 Lieutenants Step 2 - 3 officers Sergeants Step 2 - 6 officers Sergeants Step 1 to 2 - 2 officers Administrative Sergeants Step 1 -1 officer Detectives Step 6 - 3 officers Detectives Step 5 to 6 - 0 officers Youth Officer Step 6 - 1 officer Computer Forensics Examiner Step 6 - 1 office SRO Step 6 - 2 officers SRO Step 6 - 0 officers Allowance for Detective Bureau - 7 officers Patrol Officers Step 6 - 20 officers Patrol Officers Step 5 to 6 - officer Patrol Officers Step 4 to 5 - 3 officers Patrol Officers Step 2 to 3 - 0 officers Patrol Officers Step 5 to 6 - 2 officers Patrol Officers Step 5 to 6 - 2 officers Patrol Officers Step 5 to 6 - 2 officers Patrol Officers Step 5 to 6 - 2 officers Patrol Officers Step 2 - 1 officers Patrol Officers Step 2 - 1 officers	24-25 332,950 600,530 - 99,985 270,229 - 90,076 180,153 - 8,050 1,621,426 178,934 83,426 - 170,615	Department 25-26 332,950 599,911 - 99,985 270,230 - 90,077 - 180,153 - 6,900 1,801,532 177,415 - 140,525 17,211 21,018	
	Dept 0305 Lieutenants Step 2 - 3 officers Sergeants Step 2 - 6 officers Sergeants Step 1 to 2 - 2 officers Administrative Sergeants Step 1 -1 officer Detectives Step 6 - 3 officers Detectives Step 5 to 6 - 0 officers Youth Officer Step 6 - 1 officer Computer Forensics Examiner Step 6 - 1 office SRO Step 6 - 2 officers SRO Step 6 - 0 officers Allowance for Detective Bureau - 7 officers Patrol Officers Step 6 - 20 officers Patrol Officers Step 5 to 6 - officer Patrol Officers Step 4 to 5 - 3 officers Patrol Officers Step 2 to 3 - 0 officers Patrol Officers Step 5 to 6 - 2 officers Patrol Officers Step 5 to 6 - 2 officers Patrol Officers Step 5 to 6 - 2 officers Patrol Officers Step 5 to 6 - 2 officers Patrol Officers Step 5 to 6 - 2 officers Patrol Officers Step 5 - 1 officers Patrol Officers Step 5 - 1 officers Longevity	24-25 332,950 600,530 - 99,985 270,229 - 90,076 180,153 - 8,050 1,621,426 178,934 83,426 - 170,615	Department 25-26 332,950 599,911 - 99,985 270,230 - 90,077 - 180,153 - 6,900 1,801,532 177,415 - 140,525 17,211 21,018 7,375	new hire 4/1/26
	Dept 0305 Lieutenants Step 2 - 3 officers Sergeants Step 2 - 6 officers Sergeants Step 1 to 2 - 2 officers Administrative Sergeants Step 1 -1 officer Detectives Step 6 - 3 officers Detectives Step 5 to 6 - 0 officers Youth Officer Step 6 - 1 officer Computer Forensics Examiner Step 6 - 1 office SRO Step 6 - 2 officers SRO Step 6 - 0 officers Allowance for Detective Bureau - 7 officers Patrol Officers Step 6 - 20 officers Patrol Officers Step 5 to 6 - officer Patrol Officers Step 4 to 5 - 3 officers Patrol Officers Step 2 to 3 - 0 officers Patrol Officers Step 5 to 6 - 2 officers Patrol Officers Step 5 to 6 - 2 officers Patrol Officers Step 5 to 6 - 2 officers Patrol Officers Step 5 to 6 - 2 officers Patrol Officers Step 2 - 1 officers Patrol Officers Step 2 - 1 officers	24-25 332,950 600,530 - 99,985 270,229 - 90,076 180,153 - 8,050 1,621,426 178,934 83,426 - 170,615	Department 25-26 332,950 599,911 - 99,985 270,230 - 90,077 - 180,153 - 6,900 1,801,532 177,415 - 140,525 17,221 21,018 7,375 14,000	new hire 4/1/26

1001-00-15150-0005-15000   100-patch # 5-75tep # 10 (2)   11-12-16   11-12-			24-25	25-26							
Dispatch 8 7 5 trap 2 to 4 (1)   11,118   11,18   11	1001-10-15103-0305-150009	Dispatch 8-7 Step 4 (5)									
Dispatch P 7 9 8 pt 2 no 2 (0)											
Dispatch # 7 Step 1 to 1 (1)   1			112.158								
1.21 food Allowance   17,252   17,000   17,000   17,000   18,000   19,000				55,280							
Longevity   550   560   11,600   11,6											
Mode		Longevity		650							
Meshend Salfring   11.600		• •									
Paid Time Off Coverage-Vacation of 1			,	,							
Paid Time Off Coverage-Sick OT   7.55   9.566   9.56		<u> </u>									
Signed   14,000   170   160		<del>-</del>									
Lap Day   1018   1058   1018		_									
Total Dispatch:   S58,413   S58,498		Perfect Attendance	604	797							
1001-10-15103-0005-15001   Special Officers		Leap Day	-	-							
		Total Dispatch:	558,413	554,985							
Special Officers		·	•	,	Hours/yr	Hr	ly Rate	\$ Amount	Hours/yr	Hrly Rate	\$ Amount
Matro			<u>24-25</u>	<u>25-26</u>	<u>24-25</u>	<u> </u>	<u> 24-25</u>	24-25	<u>25-26</u>	<u>25-26</u>	<u>25-26</u>
Matron   156,09   26,09   26,09   26,09   26,09   26,00	1001-10-15103-0305-150011	Special Officers	6,380	6,573	275				275	\$ 23.90	) \$ 6,573
Civilian Accreditation Assistant Total Special Police Officers:   35,754   32,02   35,754   33,02   35,754   32,02   32,02   3		Matron	2,745	-	100	\$	23.20	\$ 2,320			
Total Special Police Officers:   35,754   33,202		Matron	-	-	15	\$	28.35	\$ 425			
1001-10-15103-0305-150013   Holiday Pay		Civilian Accreditation Assistant	26,629	26,629	936	\$	28.45	\$ 26,629	936	\$ 28.45	5 \$ 26,629
1001-10-15103-0305-150013		Total Special Police Officers:	35,754	33,202					*Matron is cov	ered by female off	icers
1001-10-15103-0305-150013   1001-10-15103-0305-150015   1001-10-15103-0305-150016   1001-10-15103-0305-150016   1001-10-15103-0305-150016   1001-10-15103-0305-150016   1001-10-15103-0305-150016   1001-10-15103-0305-150016   1001-10-15103-0305-150016   1001-10-15103-0305-150016   1001-10-15103-0305-150016   1001-10-15103-0305-150016   1001-10-15103-0305-150016   1001-10-15103-0315-150016				Department							
1001-10-15103-0305-150015   Police Salary Overtime   358,129   415,848     1001-10-15103-0305-15010   Police Salary Overtime   26,518   78,014   Police Uniform Allowance   69,518   78,014   Police Uniform Allowance   69,518   78,014   Police Pension   1,113,085   1,177,384   Total Police Pension   1,113,085   1,177,384   1,177,384   Total Police Pension   1,113,085   1,177,384   1,178,384   1,				<u>25-26</u>							
Police Salary Overtime   1,113,085   1,172,384   1,173,394   1,1	1001-10-15103-0305-150013			,							
Police   P	1001-10-15103-0305-150015	Police Salary Overtime	358,129	415,848							
Police Pension   1,113,085   1,172,384   1,933,097   1,014   1,753,004   1,933,979   1,014   1,016   1,763,004   1,933,979   1,014   1,016	1001-10-15103-0305-150017	Police Salary Overtime Tactical	52,796								
Total Other: 1,783,304 1,933,979 Total Police Personnel: 6,127,647 6,281,488 Sub-Total Police: 6,603,413 6,758,446    Animal Control: 1001-10-15103-0315-150003   24-25   25-26	1001-10-15103-0305-151500	Police Uniform Allowance	69,518	78,014							
Total Police Personnel: 6,127,647 6,281,458 Sub-Total Police: 6,603,413 6,758,446  ANIMAL CONTROL: Dept 0315	1001-10-15103-0305-153410										
NIMAL CONTROL:   Det 0315   24-25   25-26		Total Other:									
ANIMAL CONTROL: 1001-10-15103-0315-150003 Animal Control Officer Longevity Total Other: 56,946 56,946  1001-10-15103-0315-150015 Overtime Total Animal Control: 61,143 61,226  1001-10-15103-0315-150005 PT-Animal Control 18,720 18,810 1,040 1											
Animal Control Officer   S6,946   S6,		Sub-Total Police:	6,603,413	6,758,446							
Animal Control Officer   S6,946   S6,	ANIMAL CONTROL:	Dept 0315	24-25	25-26							
Total Other: 56,946 56,946  1001-10-15103-0315-150015 Overtime 4,197 4,280 Total Animal Control: 61,143 61,226    Hours/yr	1001-10-15103-0315-150003	Animal Control Officer	56,946								
1001-10-15103-0315-150015 Overtime Total Animal Control: 61,143 61,226    Variable		Longevity	-	· -							
1001-10-15103-0315-150015   Overtime Total Animal Control:   61,143   61,226		Total Other:	56,946	56,946							
Total Animal Control:   61,143   61,226     Hours/yr   Hrly Rate   \$Amount   Hours/yr   Hrly Rate   \$Amount   Hours/yr   Hrly Rate   \$25-26   25-26											
Hours/yr   Hrly Rate   SAmount   Hours/yr   24-25   24-25   24-25   24-25   24-25   24-25   25-26	1001-10-15103-0315-150015	Overtime	4,197	4,280							
1001-10-15103-0315-150005		Total Animal Control:	61,143	61,226							
1001-10-15103-0315-150005									l ,		
1001-10-15103-0315-150005 PT-Animal Control 18,720 18,810 1,040 \$ 18.00 \$ 18,720 1,014 \$ 18.55 \$ 18,810 PT-Animal Control 12,870 16,731 780 \$ 16.50 \$ 12,870 1,014 \$ 16.50 \$ 16,731 PT-Animal Control 8,320 8,320 520 \$ 16.00 \$ 8,320 520 \$ 16.00 \$ 8,320 \$ 16.00 \$ 8,320 \$ 16.00 \$ 8,320 \$ 16.00 \$ 8,320 \$ 16.00 \$ 8,320 \$ 16.00 \$ 8,320 \$ 16.00 \$ 12,870 \$ 12,870 \$ 12,870 \$ 12,870 \$ 12,870 \$ 12,870 \$ 12,870 \$ 12,870 \$ 12			24.25	25.26			-			•	
PT-Animal Control 12,870 16,731 780 \$ 16.50 \$ 12,870 1,014 \$ 16.50 \$ 16,731 PT-Animal Control 12,870 12,753 780 \$ 16.50 \$ 12,870 780 \$ 16.50 \$ 12,870 780 \$ 16.35 \$ 12,753 PT-Animal Control 8,320 8,320 520 \$ 16.00 \$ 8,320 520 \$ 16.00 \$ 8,320 Total PT: 52,780 56,614 Total Animal Control: 113,923 117,840  Total Police: 6,717,336 6,876,286 Headcount-FT 54 56											
PT-Animal Control 12,870 12,753 780 \$ 16.50 \$ 12,870 780 \$ 16.35 \$ 12,753 PT-Animal Control 8,320 8,320 520 \$ 16.00 \$ 8,320 520 \$ 16.00 \$ 8,320	1001-10-15103-0315-150005										
PT-Animal Control 8,320 8,320 520 \$ 16.00 \$ 8,320 520 \$ 16.00 \$ 8,320  Total PT: 52,780 56,614  Total Animal Control: 113,923 117,840  Total Police: 6,717,336 6,876,286  Headcount-FT 54 56											
Total PT:         52,780         56,614           Total Animal Control:         113,923         117,840           Total Police:         6,717,336         6,876,286           Headcount-FT         54         56											
Total Animal Control:         113,923         117,840           Total Police:         6,717,336         6,876,286           Headcount-FT         54         56					520	\$	16.00	\$ 8,320	520	\$ 16.00	5 8,320
Total Police: 6,717,336 6,876,286 Headcount-FT 54 56											
Headcount-FT 54 56		Iotal Animal Control:	113,923	117,840							
Headcount-FT 54 56											
		Total Police:	6,717,336	6,876,286							
Headcount-PT 7 7		Headcount-FT									
		Headcount-PT	7	7							

SALARY SUMMARY	<u>24-25</u>	<u>25-26</u>
POL SALARY ADMIN	146,515	146,515
POL SALARY OTHER	329,251	330,474
TOTAL POLICE ADMINISTRATION:	475,766	476,989
POL SALARY UNIFORM	3,750,176	3,759,291
POL SALARY DISPATCHER	558,413	554,985
POL SALARY SPECIAL DUTY	35,754	33,202
POL SALARY HOLIDAY	189,776	211,637
POL SALARY OVERTIME	358,129	415,848
POL SALARY O/T TACTICAL	52,796	56,096
POL UNIFORM ALLOWANCE	69,518	78,014
POL PENSION	1,113,085	1,172,384
TOTAL POLICE PERSONNEL:	6,127,647	6,281,458
SUB-TOTAL POLICE:	6,603,413	6,758,446
AC SALARY OTHER	56,946	56,946
AC SALARY PT	52,780	56,614
AC SALARY OVERTIME	4,197	4,280
TOTAL ANIMAL CONTROL:	113,923	117,840
TOTAL POLICE	6,717,336	6,876,286

#### **BUDGET - POLICE DEPARTMENT**

#### **EXPENDITURES:**

POLICE ADMIN:	24-25	25-26	25-26	25-26	25-26	25-26	
1001-10-15103-0300-153385 POL OFFICE-EXPENSE	Final Budget	Department	FS Adj	TC Adj	BOF Adj	Total Budget	Explanation
Quench Water Service	800	900				900	
Publications	500	500				500	
Printed Forms	1,000	1,000				1,000	
Office Supplies (letterhead, envelopes, flash drives, etc.)	3,750	3,750				3,750	
Postage/UPS Costs	1,400	1,400				1,400	
Toner Cartridges	4,250	4,250				4,250	
	11,700	11,800	-	-	-	11,800	
POLICE PERSONNEL:	24-25	25-26	25-26	25-26	25-26	25-26	
1001-10-15103-0305-150011 POL SALARY AUXILLARY STAFF	Final Budget	Department	FS Adj	TC Adj	BOF Adj	Total Budget	Explanation
Special OfficersApprox. 275 hours per year x \$23.20/hr.	6,380	6,573				6,573	
Special OfficersApprox. 275 hours per year x \$23.20/hr.  MatronSalaries at \$23.20/hour x 100 hours; \$28.35/hour x 15 hours	6,380 2,745	6,573 -				6,573 -	
		6,573 - 26,629				6,573 - 26,629	
MatronSalaries at \$23.20/hour x 100 hours; \$28.35/hour x 15 hours	2,745	-				-	
MatronSalaries at \$23.20/hour x 100 hours; \$28.35/hour x 15 hours Civilian Accreditation Assistant	2,745	-		-	-	-	
MatronSalaries at \$23.20/hour x 100 hours; \$28.35/hour x 15 hours Civilian Accreditation Assistant	2,745 26,629 -	26,629	-	-	-	26,629 -	
MatronSalaries at \$23.20/hour x 100 hours; \$28.35/hour x 15 hours Civilian Accreditation Assistant	2,745 26,629 -	26,629	- 25-26	- 25-26	25-26	26,629 -	
MatronSalaries at \$23.20/hour x 100 hours; \$28.35/hour x 15 hours Civilian Accreditation Assistant	2,745 26,629 - 35,754	26,629	- 25-26 FS Adj	- 25-26 TC Adj	25-26 BOF Adj	26,629 - 33,202	Explanation
MatronSalaries at \$23.20/hour x 100 hours; \$28.35/hour x 15 hours Civilian Accreditation Assistant 18 hours/week x 50 weeks x \$28.45/hour	2,745 26,629 	26,629 33,202 25-26				26,629 - 33,202 25-26	Explanation

	24-25	25-26	25-26	25-26	25-26	25-26	
1001-10-15103-0305-150015 POL SALARY OVERTIME	Final Budget	Department	FS Adj	TC Adj	BOF Adj	Total Budget	Explanation
Include Filling Shifts due to: Vacation,	402,129	415,848	(15,848)			400,000	
Illness, Injury, Investigations, Storms,						-	
Training, Prisoner Watch, etc.						-	
DUI and Click It or Ticket Grants	(44,000)					-	
	358,129	415,848	(15,848)	-	-	400,000	
	24-25	25-26	25-26	25-26	25-26	25-26	
1001-10-15103-0305-150017 POL SALARY O/T TACTICAL	Final Budget	Department	FS Adj	TC Adj	BOF Adj	Total Budget	Explanation
Tactical Team Training, either on overtime or shifts backfilled with overtime.	52,796	56,096				56,096	
Approx. 56 hours per month* x 12 months x \$60.83 per hour						_	
(avg. overtime rate)						_	
*Two training days per month						_	
5 , 1	52,796	56,096	-	-	-	56,096	
	24-25	25-26	25-26	25-26	25-26	25-26	
1001-10-15103-0305-151500 POL UNIFORM ALLOWANCE	Final Budget	Department	FS Adj	TC Adi	BOF Adj	Total Budget	Explanation
New Officer Issue	10,000	15,000	•	•	•	15,000	<u> </u>
Officer Cleaning Allowance	16,000	16,800				16,800	42 Officers at \$400 each
Administrative Clothing Allowance	-	ŕ				-	2 Admin; Chief \$1,300 Captain \$1,000
Replacement of body armor	5,910	6,250				6,250	, , , , , ,
Shirts, Summer (2 ea/ofc)	5,412	5,412				5,412	
Shirts, Winter (2 ea/ofc)	5,576	5,576				5,576	
Pants (3 ea/ofc)	12,669	12,669				12,669	
Winter/Summer Hat Replacements	750	750				750	
Body Armor Carrier Replacements	944	2,800				2,800	*Price Increase
Light Weight Jacket Replacements	1,640	1,640				1,640	
Winter Jacket Replacements	2,340	2,340				2,340	
Turtleneck Shirt Replacements	525	525				525	
Sweater Replacements	880	880				880	*Now Road Job Shirt at \$110 each
Ties	240	240				240	
Rain Gear Replacements	1,900	1,900				1,900	
Shoulder Badge/Patches	500	1,000				1,000	
Knit Hat Replacements	232	232				232	
Replacement of Various Leather, Gear, etc.	1,250	1,250				1,250	
Winter Overalls	-	-				-	
Replacement of Various Tactical Gear, Uniforms	750	750				750	
Dispatcher Clothing and Replacement of Collar	2,000	2,000				2,000	
Brass, Tie Clasps, Name Tags, Etc.						-	
	69,518	78,014	-	-	-	78,014	
	24-25	25-26	25-26	25-26	25-26	25-26	
1001-10-15103-0305-153410 POL PENSION	Final Budget	Department	FS Adj	TC Adj	BOF Adj	Total Budget	Explanation
CMERS	1,113,085	1,191,503				1,191,503	Reduction in contribution rate from the state
	1,113,085	1,191,503	-	-	-	1,191,503	

	POLICE OPERATIONS:	24-25	25-26	25-26	25-26	25-26	25-26	
Divide Team Faujument and Certifications   1,000   1								Explanation
Boils - Police Line BarrierTape				•		•	-	
Doxygen Refills, Resuscitator Repairs   3,750   3,750   1,00	• •	525	525				525	
Replacement Personal Blohlazard Protection Kits		3,750	3,750				3,750	
Mamunition, Targets and Miscellaneous, Firearms/Qualification Material Tase Cartarriges (For Training and Deployment)   Age   Company	Defibrillator Battery	2,000	2,000				2,000	
Associated   Paramenting   Associated   A	Replacement Personal Biohazard Protection Kits	1,000	1,000				1,000	
Armonet Equipment For Duty Use   2,000   2,000   5	Ammunition, Targets and Miscellaneous, Firearms/Qualification Material	18,000	18,000				18,000	
First Aid Equipment Bandages, CPR Masks, etc.   2,500   2,5	Taser Cartridges (For Training and Deployment)	4,800	4,500				4,500	
First did Equipment, Bandages, CPR Masks, etc.   2,500   2,138   2,	Ammunition, Replacement for Duty Use	2,000	2,000				2,000	
Palace	Armorer Equipment	500	500				500	
Traffic Safety Equipment   600   70	First Aid Equipment, Bandages, CPR Masks, etc.	2,500	2,500				2,500	
Taffic Safety Cones	Naloxone (Narcan), 25 @ \$85.50/unit	2,138	2,138				2,138	
1001-10-15103-0310-151510   POL NEW POLICE CARS   Final Budget   Popartment   FS Adj   TC Adj   BOF Adj   Total Budget   Explanation   Police Special Duty   Police Special Du	Traffic Safety Equipment		600				600	
101-10-15103-0310-151510   POL NEW POLICE CARS   Final Budget   Pepartment   F5 Adj   TC Adj   B0F Adj   Total Budget   Police Special Duty	Traffic Safety Cones	600	700				700	
1001-10-15103-0310-151510   POL NEW POLICE CARS   Final Budget   Popartment   FS Adj   TC Adj   BOF Adj   Total Budget   Explanation		38,813	39,213	-	-	-	39,213	
1001-10-15103-0310-151510   POL NEW POLICE CARS   Final Budget   Popartment   FS Adj   TC Adj   BOF Adj   Total Budget   Explanation		24-25	25-26	25-26	25-26	25-26	25-26	
3-Ford SUV-Interceptor, 4WD \$47,000 each Warranties3 @ approximately \$2,000 each Replacement Equipment (Sirens, Switch Boxes, Light Relays, Prisoner Cages) 2,500 8,100 (6,000) 6,000 (6,000) 6,000 (6,000) - Replacement Equipment (Sirens, Switch Boxes, Light Relays, Prisoner Cages) 2,500 8,100 (1,800) - Consoles (3) @ \$5600 each Prisoner Cages (New) (3) @ \$2,600 each 825 1,650  Conversion Cost (3) @ \$8,092 each 825 1,500 8,100 1,800 1	1001-10-15103-0310-151510 POL NFW POLICE CARS							Explanation
Warranties-3 @ approximately \$2,000 each   3,000   6,000   (6,000   8,100   8,100   8,100   6,000   8,100   6,000   8,100   6,000   8,100   6,000			•		,	20.7.0		
Replacement Equipment (Sirens, Switch Boxes, Light Relays, Prisoner Cages   2,500   8,100   (1,800)	·						_	moved to ronce special baty
Consoles (3) @ \$600 each 900 1,800 (1,800)	- **						_	
Prisoner Cages (New) (3) @ \$2,600 each   3,900   7,800   (7,800)   - 3 dets of Graphics @ \$550 each   825   1,650   (1,650)   - 3 dets of Graphics @ \$550 each   12,138   27,000   (27,000)   - 3 dets of Graphics @ \$550 each   12,138   27,000   (27,000)   - 3 dets of Graphics @ \$600 each   12,138   27,000   (27,000)   - 3 dets of Graphics @ \$600 each   12,138   27,000   (27,000)   - 3 dets of Graphics @ \$600 each   12,138   27,000   (27,000)   - 3 dets of Graphics @ \$600 each   12,138   193,350   (193,350)   - 3 dets of Graphics @ \$600 each   12,000   12,							_	
Sets of Graphics @ \$550 each   825   1,650   (1,650)   27,000	• •						_	
12,138   27,000   (27,000)   193,350   (193,350)   193,350   (193,350)   193,350   1	• • • • • • • • • • • • • • • • • • • •						_	
P3,763   P3,763   P3,350   P3,250   P							_	
1001-10-15103-0310-151516   POL TRAINING   Final Budget   Department   FS Adj   TC Adj   BOF Adj   Total Budget   Explanation		93,763	193,350		-	-	-	
1001-10-15103-0310-151516   POL TRAINING   Final Budget   Department   FS Adj   TC Adj   BOF Adj   Total Budget   Explanation		24.25	25.26	25.26	25.26	25.26	25.26	
Fairfield County Training Officers 900 1,200 1,200 1,200 1,200 1,200 1,500 7,5	4004 40 45402 0240 454545 - DOLTDAINING							Forder etter
In-Service Instruction (vendor provided)			•	rs Auj	ic Auj	BOF Auj		Explanation
Training Supplies       700       700       700         Basic Police Academy Training Classes       7,600       8,000         Police Academy In-Service Training Classes*       4,000       4,000         Management TrainingFBI, etc.       4,000       4,000         Executive Conferences/Workshops/Professional Standards       3,050       3,050         Specialized Training/Conference       1,250       1,250         EMR Recert Training (Moved from Safety Expense in Previous Budgets)       1,500       1,500         TrainingMeals Reimbursement       2,000       2,000         In-Service Dispatch       5,700       5,700         32,500       38,900       -       -       38,900								
Basic Police Academy Training Classes       7,600       8,000         Police Academy In-Service Training Classes*       4,000       4,000         Management TrainingFBI, etc.       4,000       4,000         Executive Conferences/Workshops/Professional Standards       3,050       3,050         Specialized Training/Conference       1,250       1,250         EMR Recert Training (Moved from Safety Expense in Previous Budgets)       1,500       1,500         TrainingMeals Reimbursement       2,000       2,000         In-Service Dispatch       5,700       5,700         24-25       25-26       25-26       25-26       25-26       25-26		,						
Police Academy In-Service Training Classes*         4,000         4,000         4,000           Management TrainingFBI, etc.         4,000         4,000         4,000           Executive Conferences/Workshops/Professional Standards         3,050         3,050         3,050           Specialized Training/Conference         1,250         1,250         1,250           EMR Recert Training (Moved from Safety Expense in Previous Budgets)         1,500         1,500         1,500           TrainingMeals Reimbursement         2,000         2,000         2,000         2,000           In-Service Dispatch         5,700         5,700         5,700           24-25         25-26         25-26         25-26         25-26         25-26								
Management TrainingFBI, etc.       4,000       4,000       4,000         Executive Conferences/Workshops/Professional Standards       3,050       3,050       3,050         Specialized Training/Conference       1,250       1,250       1,250         EMR Recert Training (Moved from Safety Expense in Previous Budgets)       1,500       1,500       1,500         TrainingMeals Reimbursement       2,000       2,000       2,000         In-Service Dispatch       5,700       5,700       5,700         32,500       38,900       -       -       -       38,900								
Specialized Training/Conferences   Workshops/Professional Standards   Specialized Training/Conference   Specialized Training/Conference   Specialized Training (Moved from Safety Expense in Previous Budgets)   Specialized Training (Moved from Safety Expense in Previous Budgets)   Specialized Training (Moved from Safety Expense in Previous Budgets)   Specialized Training (Moved from Safety Expense in Previous Budgets)   Specialized Training (Moved from Safety Expense in Previous Budgets)   Specialized Training (Moved from Safety Expense in Previous Budgets)   Specialized Training (Moved from Safety Expense in Previous Budgets)   Specialized Training (Moved from Safety Expense in Previous Budgets)   Specialized Training (Moved from Safety Expense in Previous Budgets)   Specialized Training (Moved from Safety Expense in Previous Budgets)   Specialized Training (Moved from Safety Expense in Previous Budgets)   Specialized Training (Moved from Safety Expense in Previous Budgets)   Specialized Training (Moved from Safety Expense in Previous Budgets)   Specialized Training (Moved from Safety Expense in Previous Budgets)   Specialized Training (Moved from Safety Expense in Previous Budgets)   Specialized Training (Moved from Safety Expense in Previous Budgets)   Specialized Training (Moved from Safety Expense in Previous Budgets)   Specialized Training (Moved from Safety Expense in Previous Budgets)   Specialized Training (Moved from Safety Expense in Previous Budgets)   Specialized Training (Moved from Safety Expense in Previous Budgets)   Specialized Training (Moved from Safety Expense in Previous Budgets)   Specialized Training (Moved from Safety Expense in Previous Budgets)   Specialized Training (Moved from Safety Expense in Previous Budgets)   Specialized Training (Moved from Safety Expense in Previous Budgets)   Specialized Training (Moved from Safety Expense in Previous Budgets)   Specialized Training (Moved from Safety Expense in Previous Budgets)   Specialized Training (Moved from Safety Expense in Previous	,							
Specialized Training/Conference         1,250         1,250         1,250           EMR Recert Training (Moved from Safety Expense in Previous Budgets)         1,500         1,500         1,500           TrainingMeals Reimbursement         2,000         2,000         2,000           In-Service Dispatch         5,700         5,700           32,500         38,900         -         -         -         38,900           24-25         25-26         25-26         25-26         25-26         25-26         25-26								
EMR Recert Training (Moved from Safety Expense in Previous Budgets)       1,500       1,500       1,500       2,000       2,000       2,000       2,000       2,000       5,700       5,700       5,700       5,700       5,700       5,700       5,700       32,500       38,900       -       -       -       38,900       38,900       -       -       -       38,900       -       -       -       38,900       -       -       -       -       -       38,900       -       -       -       -       -       38,900       -	· · · · · · · · · · · · · · · · · · ·							
TrainingMeals Reimbursement         2,000         2,000         2,000           In-Service Dispatch         5,700         5,700           32,500         38,900         -         -         -         38,900           24-25         25-26         25-26         25-26         25-26         25-26		,						
In-Service Dispatch 5,700 5,700  32,500 38,900 38,900  24-25 25-26 25-26 25-26 25-26 25-26								
32,500 38,900 38,900 24-25 25-26 25-26 25-26 25-26 25-26	<u> </u>	_,	*					
		32,500		-	-	-		
1001-10-15103-0310-151520 POL AUDIO/VISUAL Final Budget Department FS Adj TC Adj BOF Adj Total Budget Explanation								
				FS Adj	TC Adj	BOF Adj		Explanation
Memory Cards and Thumb Drives 350 350	,							
Batteries for Cameras 200 200 200								
Equipment Repairs/Part Replacements 300 300 300								
Printer PaperPhoto Quality 200 200 200	· · · · · · · · · · · · · · · · · · ·							
Printer Cartridges 700 700 700	•							
CD/DVD Discs (Blank) 450 450 450	Cบ/บงม บเรcs (Blank)	450	450				450	
		-	-				-	
2,200 2,200 2,200	•	2,200	2,200	-	-	-	2,200	

	24-25	25-26	25-26	25-26	25-26	25-26	
1001-10-15103-0310-151525 POL DETECTIVE BUREAU	Final Budget	Department	FS Adj	TC Adj	BOF Adj	Total Budget	Explanation
Narcotic/Drug Field Test Kits	300	300				300	
Evidence Collection/Processing Supplies	2,000	2,000				2,000	
Technology Ex Parte Orders Fees	1,000	1,000				1,000	
LexisNexis Monthly Fee	2,000	2,000				2,000	
Association Dues/Meetings	450	450				450	
Spare Hard Drives (Investigation Mirroring)	500	500				500	
Arrest Warrant Envelopes, Laser Labels, Etc.	400	400				400	
Investigative Software (Clearview)	3,900	3,500				3,500	
•	10,550	10,150	-	-	-	10,150	
	24-25	25-26	25-26	25-26	25-26	25-26	
1001-10-15103-0310-151530 POL TRAFFIC CONTROL	Final Budget	Department	FS Adj	TC Adj	BOF Adj	Total Budget	Explanation
Recert of RADAR units and Tuning Forks (14 x \$70 ea x 2/year)	1,960	1,960	•	,	•	1,960	<u> </u>
Recert of Laser Units (3 x \$70 ea x 2/year)	420	420				420	
Faro Complete Scanner Service Plan, Including Annual Cleaning and Calibrat	-	16,440				16,440	*3-year service plan, paying full amount will save \$4,680
	-					-	
	-					-	
In-car Video Camera Maintenance:	-					-	
Drager AlcotestSupplies, Certifications, Parts	650	650				650	
Drager AlcotestSoftware Upgrades, Gas Canisters	450	450				450	
Radar Unit Parts/Repairs/Cables	500	500				500	
	3,980	20,420	-	-	-	20,420	
	24-25	25-26	25-26	25-26	25-26	25-26	
		25-20	25-20	25-20	25-20	25-20	
1001-10-15103-0310-151535 POL RADIO	Final Budget	Department	FS Adj	TC Adj	BOF Adj	Total Budget	Explanation
1001-10-15103-0310-151535 POL RADIO Service/Parts/Major RepairsAll Radio Systems							Explanation
	Final Budget	Department				Total Budget	Explanation
Service/Parts/Major RepairsAll Radio Systems	Final Budget 1,000	Department 1,000				Total Budget 1,000	Explanation
Service/Parts/Major RepairsAll Radio Systems Replacement Batteries for Portable Radios Fairfield County Chiefs of Police Association Regional Radio Network Assessment	1,000 400	1,000 1,200 3,000	FS Adj			Total Budget 1,000 1,200	<del></del>
Service/Parts/Major RepairsAll Radio Systems Replacement Batteries for Portable Radios Fairfield County Chiefs of Police Association Regional Radio	1,000 400 3,000 - -	1,000 1,200 3,000	FS Adj			Total Budget	Explanation  moved to Police Special Duty
Service/Parts/Major RepairsAll Radio Systems Replacement Batteries for Portable Radios Fairfield County Chiefs of Police Association Regional Radio Network Assessment	1,000 400	1,000 1,200 3,000	FS Adj			Total Budget  1,000 1,200 3,000	<del></del>
Service/Parts/Major RepairsAll Radio Systems Replacement Batteries for Portable Radios Fairfield County Chiefs of Police Association Regional Radio Network Assessment	1,000 400 3,000 - -	1,000 1,200 3,000	FS Adj			Total Budget	<del></del>
Service/Parts/Major RepairsAll Radio Systems Replacement Batteries for Portable Radios Fairfield County Chiefs of Police Association Regional Radio Network Assessment	1,000 400 3,000 - - - 4,400	1,000 1,200 3,000 132,842 138,042	(132,842) (132,842)	TC Adj	BOF Adj	Total Budget 1,000 1,200 3,000 5,200	moved to Police Special Duty
Service/Parts/Major RepairsAll Radio Systems Replacement Batteries for Portable Radios Fairfield County Chiefs of Police Association Regional Radio Network Assessment Town Wife Radio Service Contract with Northeastern Communications	1,000 400 3,000 - - 4,400 24-25 Final Budget	1,000 1,200 3,000 132,842 138,042	(132,842) (132,842) 25-26	TC Adj	BOF Adj	Total Budget 1,000 1,200 3,000 5,200	moved to Police Special Duty
Service/Parts/Major RepairsAll Radio Systems Replacement Batteries for Portable Radios Fairfield County Chiefs of Police Association Regional Radio Network Assessment Town Wife Radio Service Contract with Northeastern Communications	1,000   400   3,000   -   -   -   4,400   24-25   Final Budget   26,158   4,600	1,000 1,200 3,000 132,842 138,042 25-26 Department 27,470 4,975	(132,842) (132,842) 25-26	TC Adj	BOF Adj	Total Budget	moved to Police Special Duty
Service/Parts/Major RepairsAll Radio Systems Replacement Batteries for Portable Radios Fairfield County Chiefs of Police Association Regional Radio Network Assessment Town Wife Radio Service Contract with Northeastern Communications  1001-10-15103-0310-151540 POL RECORD ROOM NexGen Service Contract (Service Contract, E-Citation, NetMotion, APPEON)	1,000 400 3,000 - - 4,400 24-25 Final Budget	1,000 1,200 3,000 132,842 138,042 25-26 Department 27,470	(132,842) (132,842) 25-26	TC Adj	BOF Adj	Total Budget  1,000 1,200 3,000 5,200  25-26  Total Budget  27,470	moved to Police Special Duty
Service/Parts/Major RepairsAll Radio Systems Replacement Batteries for Portable Radios Fairfield County Chiefs of Police Association Regional Radio Network Assessment Town Wife Radio Service Contract with Northeastern Communications  1001-10-15103-0310-151540 POL RECORD ROOM NexGen Service Contract (Service Contract, E-Citation, NetMotion, APPEON) IDEMIA Annual Maintence Fee for AFIS System Ledgers Paper, Mailing Labels	### 1,000 #### 1,000 ##################################	1,000 1,200 3,000 132,842 138,042 25-26 Department 27,470 4,975 200 500	(132,842) (132,842) 25-26	TC Adj	BOF Adj	Total Budget  1,000 1,200 3,000 5,200  25-26  Total Budget 27,470 4,975 200 500	moved to Police Special Duty
Service/Parts/Major RepairsAll Radio Systems Replacement Batteries for Portable Radios Fairfield County Chiefs of Police Association Regional Radio Network Assessment Town Wife Radio Service Contract with Northeastern Communications  1001-10-15103-0310-151540 POL RECORD ROOM NexGen Service Contract (Service Contract, E-Citation, NetMotion, APPEON) IDEMIA Annual Maintence Fee for AFIS System Ledgers Paper, Mailing Labels Case Report File Folders	### 1,000 #### 1,000 ##################################	1,000 1,200 3,000 132,842 138,042 25-26 Department 27,470 4,975 200 500 2,500	(132,842) (132,842) 25-26	TC Adj	BOF Adj	Total Budget  1,000 1,200 3,000 5,200  25-26  Total Budget  27,470 4,975 200 500 2,500	moved to Police Special Duty
Service/Parts/Major RepairsAll Radio Systems Replacement Batteries for Portable Radios Fairfield County Chiefs of Police Association Regional Radio Network Assessment Town Wife Radio Service Contract with Northeastern Communications  1001-10-15103-0310-151540 POL RECORD ROOM NexGen Service Contract (Service Contract, E-Citation, NetMotion, APPEON) IDEMIA Annual Maintence Fee for AFIS System Ledgers Paper, Mailing Labels	### 1,000 #### 1,000 ##################################	1,000 1,200 3,000 132,842 138,042 25-26 Department 27,470 4,975 200 500	(132,842) (132,842) 25-26	TC Adj	BOF Adj	Total Budget  1,000 1,200 3,000 5,200  25-26  Total Budget  27,470 4,975 200 500 2,500 500	moved to Police Special Duty
Service/Parts/Major RepairsAll Radio Systems Replacement Batteries for Portable Radios Fairfield County Chiefs of Police Association Regional Radio Network Assessment Town Wife Radio Service Contract with Northeastern Communications  1001-10-15103-0310-151540 POL RECORD ROOM NexGen Service Contract (Service Contract, E-Citation, NetMotion, APPEON) IDEMIA Annual Maintence Fee for AFIS System Ledgers Paper, Mailing Labels Case Report File Folders	### 1,000 #### 1,000 ##################################	1,000 1,200 3,000 132,842 138,042 25-26 Department 27,470 4,975 200 500 2,500	(132,842) (132,842) 25-26	TC Adj	BOF Adj	Total Budget  1,000 1,200 3,000 5,200  25-26  Total Budget  27,470 4,975 200 500 2,500	moved to Police Special Duty
Service/Parts/Major RepairsAll Radio Systems Replacement Batteries for Portable Radios Fairfield County Chiefs of Police Association Regional Radio Network Assessment Town Wife Radio Service Contract with Northeastern Communications  1001-10-15103-0310-151540 POL RECORD ROOM NexGen Service Contract (Service Contract, E-Citation, NetMotion, APPEON) IDEMIA Annual Maintence Fee for AFIS System Ledgers Paper, Mailing Labels Case Report File Folders	### 1,000 #### 1,000 ##################################	1,000 1,200 3,000 132,842 138,042 25-26 Department 27,470 4,975 200 500 2,500 500	(132,842) (132,842) 25-26	TC Adj	BOF Adj	Total Budget	moved to Police Special Duty
Service/Parts/Major RepairsAll Radio Systems Replacement Batteries for Portable Radios Fairfield County Chiefs of Police Association Regional Radio Network Assessment Town Wife Radio Service Contract with Northeastern Communications  1001-10-15103-0310-151540 POL RECORD ROOM NexGen Service Contract (Service Contract, E-Citation, NetMotion, APPEON) IDEMIA Annual Maintence Fee for AFIS System Ledgers Paper, Mailing Labels Case Report File Folders	### 1,000 #### 1,000 ##################################	1,000 1,200 3,000 132,842 138,042 25-26 Department 27,470 4,975 200 500 2,500	(132,842) (132,842) 25-26	TC Adj	BOF Adj	Total Budget  1,000 1,200 3,000 5,200  25-26  Total Budget  27,470 4,975 200 500 2,500 500	moved to Police Special Duty
Service/Parts/Major RepairsAll Radio Systems Replacement Batteries for Portable Radios Fairfield County Chiefs of Police Association Regional Radio Network Assessment Town Wife Radio Service Contract with Northeastern Communications  1001-10-15103-0310-151540 POL RECORD ROOM NexGen Service Contract (Service Contract, E-Citation, NetMotion, APPEON) IDEMIA Annual Maintence Fee for AFIS System Ledgers Paper, Mailing Labels Case Report File Folders	### 1,000 #### 1,000 ##################################	1,000 1,200 3,000 132,842 138,042 25-26 Department 27,470 4,975 200 500 2,500 500	(132,842) (132,842) 25-26	TC Adj	BOF Adj	Total Budget	moved to Police Special Duty
Service/Parts/Major RepairsAll Radio Systems Replacement Batteries for Portable Radios Fairfield County Chiefs of Police Association Regional Radio Network Assessment Town Wife Radio Service Contract with Northeastern Communications  1001-10-15103-0310-151540 POL RECORD ROOM NexGen Service Contract (Service Contract, E-Citation, NetMotion, APPEON) IDEMIA Annual Maintence Fee for AFIS System Ledgers Paper, Mailing Labels Case Report File Folders	1,000 400 3,000 4,400  24-25 Final Budget  26,158 4,600 200 500 2,200 500 500 34,158	1,000 1,200 3,000 132,842 138,042 25-26 Department 27,470 4,975 200 500 2,500 500 36,145	(132,842) (132,842) 25-26 FS Adj	TC Adj	BOF Adj 25-26 BOF Adj	Total Budget	moved to Police Special Duty  Explanation
Service/Parts/Major RepairsAll Radio Systems Replacement Batteries for Portable Radios Fairfield County Chiefs of Police Association Regional Radio Network Assessment Town Wife Radio Service Contract with Northeastern Communications  1001-10-15103-0310-151540 POL RECORD ROOM NexGen Service Contract (Service Contract, E-Citation, NetMotion, APPEON) IDEMIA Annual Maintence Fee for AFIS System Ledgers Paper, Mailing Labels Case Report File Folders Misc Office Supplies, Staples, etc.	Final Budget  1,000 400 3,000 4,400  24-25 Final Budget  26,158 4,600 200 500 2,200 500 2,200 500 4,458  34,158  24-25	1,000 1,200 3,000 132,842 138,042 25-26 Department 27,470 4,975 200 500 2,500 500 36,145 25-26	(132,842) (132,842) 25-26 FS Adj	25-26 TC Adj	25-26 BOF Adj	Total Budget  1,000 1,200 3,000 5,200  25-26  Total Budget  27,470 4,975 200 500 2,500 500 36,145	moved to Police Special Duty  Explanation
Service/Parts/Major RepairsAll Radio Systems Replacement Batteries for Portable Radios Fairfield County Chiefs of Police Association Regional Radio Network Assessment Town Wife Radio Service Contract with Northeastern Communications  1001-10-15103-0310-151540 POL RECORD ROOM NexGen Service Contract (Service Contract, E-Citation, NetMotion, APPEON) IDEMIA Annual Maintence Fee for AFIS System Ledgers Paper, Mailing Labels Case Report File Folders Misc Office Supplies, Staples, etc.	Final Budget  1,000 400 3,000 4,400  24-25 Final Budget  26,158 4,600 200 500 2,200 500 2,200 500 4,400 500 2,200 500 500 4,500 500 500 500 500 500 500 600 600 600	1,000 1,200 3,000 132,842 138,042 25-26 Department 27,470 4,975 200 500 2,500 500 36,145 25-26 Department	(132,842) (132,842) 25-26 FS Adj	25-26 TC Adj	25-26 BOF Adj	Total Budget  1,000 1,200 3,000 5,200  25-26  Total Budget  27,470 4,975 200 500 2,500 500 36,145  25-26  Total Budget	moved to Police Special Duty  Explanation

	24-25	25-26	25-26	25-26	25-26	25-26	
1001-10-15103-0310-151550 POL YOUTH BUREAU	Final Budget	Department	FS Adj	TC Adj	BOF Adj	<b>Total Budget</b>	Explanation
Programs, Instructional Materials/Supplies	2,850	2,850				2,850	
Professional Assoc. Dues, Meeting Expenses	250	250				250	
CaptstoneInformation Materials, Handouts, Supplies		800				800	*Moved from Crime Prevention
NASRO Conference		2500				2,500	*SRO Conference
	3,100	6,400	-	-	-	6,400	
	24-25	25-26	25-26	25-26	25-26	25-26	
1001-10-15103-0310-151555 POL CRIME PREVENTION	Final Budget	Department	FS Adj	TC Adj	BOF Adj	Total Budget	Explanation
Community Service Programs	1,750	4,000				4,000	
Informational Materials, Handouts, Supplies, CDs	800	-				-	*Moved to Youth Bureau
Triad Conference	500	500				500	
Professional Assoc. Dues, Meetings	800	800				800	PAC required dues
Crime Prevention Training	1,000	1,000				1,000	
"Monroe Night At The Park" Activities	1,600	1,600				1,600	
Flock Cameras Service Contract	21,955	18,000				18,000	
2 Rekor Scout Software (\$737 each)	1,474	-				-	
	29,879	25,900	-	-	-	25,900	
	24-25	25-26	25-26	25-26	25-26	25-26	
1001-10-15103-0310-151560 POL ABANDON VEH EXP	Final Budget	Department	FS Adj	TC Adj	BOF Adj	<b>Total Budget</b>	Explanation
Towing, Certified Mailings, etc.	500	500				500	
	500	500	-	-	-	500	
	24-25	25-26	25-26	25-26	25-26	25-26	
1001-10-15103-0310-153060 POL COMMUNICATIONS	Final Budget	Department	FS Adj	TC Adj	BOF Adj	<b>Total Budget</b>	Explanation
Mobile Data Terminal Modem Service (17 Units at \$40/month/unit)	8,160	6,720				6,720	
IACP NET Contract	875	875				875	
SWRERT CommunicationsAssessment		-				-	Moved to Operating
	9,035	7,595	-	-	-	7,595	
	24-25	25-26	25-26	25-26	25-26	25-26	
1001-10-15103-0310-153145 POL EQUIPMENT	Final Budget	Department	FS Adj	TC Adj	BOF Adj	<b>Total Budget</b>	Explanation
1 Mobile Radio Unit (In-Car) (\$5,000 each)	6,500	6,500				6,500	
5 Taser Model X26E (\$1,750 each)	8,750	360				360	
3 Automatic Electronic Defibrillator (AED)Replacement	5,000	5,500				5,500	
1 Traffic Data Collection/Radar Speed Sign System (\$3,500 each)	3,500					-	
	23,750	12,360	-	-	-	12,360	

4004 40 45402 0240 452200 DOL ODEDATING EVOLUCE	24-25	25-26	25-26	25-26	25-26	25-26	Front on a tile or
Canine Maint. (food, yet bills, replacement equipment.)	Final Budget 2,500	Department 2,500	FS Adj	TC Adj	BOF Adj	Total Budget 2,500	Explanation
Emergency Management/Homeland Security	2,300	2,300				2,500	
Specialized Garments/Equipment	_						
Vendor Tech Support/Computer Forensics Tools	16,825	9,875				9,875	
AccessData FTK Subscription Renewal	10,823	3,873				5,675	
Cellebrite Subscription Renewal\$6500							
VmWare Upgrades						_	
IEF						_	
WinHex						_	
MacQuisition						_	
Netanalysis Software						_	
FINALMobile Forensics						_	
Miscellaneous Hardware Upgrades \$2500						_	
IAFCI and IACIS Membership (Financial Crimes) \$375						_	
Miscellaneous Forensic Licenses \$500						_	
Visual Computer Solutions Scheduling System Annual Service Contract	5,220	5,380				5,380	
PowerDMS Recurring Standards and User Fees	7,308	7,962				7,962	
Regional Tactical Team Annual Assessment	6,250	6,250				6,250	
Annual Server Fee for GPS Tracker	600	-				-	
iRecord Interview Recording System/911Telephone Radio Logger Lease	17,035	14,885				14,885	
Virtra Training System Maintenance Fee	-	´-				· -	
Professional Assoc. Dues	1,500	3,000				3,000	
Meeting Expenses/Ceremonies	1,500	2,500				2,500	
Prisoner MaintenanceFood, Clothing, etc.	500	1,000				1,000	
Selection ProcessIncludes Psych, Polygph, Promo. Processes, etc.	10,000	12,500				12,500	
Investigation ExpensesConfid. Funds, Travel, Associated Expenses	1,250	1,250				1,250	
WatchGuard Body-Worn Camera Annual Licensing Fee	6,995	7,350				7,350	
Taser Assurance Plan		1,510				1,510	
	77,483	75,962	-	-	-	75,962	
	24-25	25-26	25-26	25-26	25-26	25-26	
1001-10-15103-0310-153579 POL VEHICLE FUEL	Final Budget	Department	FS Adj	TC Adj	BOF Adj	Total Budget	Explanation
Gasoline	92,800	80,100				80,100	
	92,800	80,100	-	-	-	80,100	
	24-25	25-26	25-26	25-26	25-26	25-26	
1001-10-15103-0310-153580 POLVEHICLE-EXPENSE	Final Budget	Department	FS Adj	TC Adj	BOF Adj	Total Budget	Explanation
Emissions Testing and New Car Testing Exemption Fee	200	200				200	
Insurance Deductible	1,500	1,500				1,500	
VendorsAlignments, Electrical, Upholsters, Markings,	13,000	13,650				13,650	
Body Work, Towing, etc.						_	
Parts, Batteries, Oil, Lubricants, Assoc. Materials/Supplies	21,000	22,500				22,500	
Tires, All-Season	14,300	14,300				14,300	
	50,000	52,150	-	-	-	52,150	

	24-25	25-26	25-26	25-26	25-26	25-26	
1001-10-15103-0315-153390 AC OPERATING EXPENSE	Final Budget	Department	FS Adj	TC Adj	BOF Adj	Total Budget	Explanation
Copies/Office Supplies/Postage	575	725				725	_
Batteries, Film, Photo Print Paper	75	75				75	
Uniform Cleaning (per contract)	100	100				100	
Uniform Replacement	1,000	1,000				1,000	
Animal Food	1,000	1,100				1,100	
Veterinary Services (emergency care, euthanasia, body disposal)	2,000	2,500				2,500	
Training (seminars, magazines/literature)	1,550	1,550				1,550	
Equipment Repairs/Maintenance (snare poles, traps, etc.)	800	1,000				1,000	
Generator Maintenance Contract (\$360/year)/Repairs and Parts (approx. \$50	1,000	1,000				1,000	
Service Contracts (alarm system \$450/year)	500	500				500	
	8,600	9,550	-	-	-	9,550	
	24-25	25-26	25-26	25-26	25-26	25-26	
1001-10-15103-0315-153563 AC ELECTRIC	Final Budget	Department	FS Adj	TC Adj	BOF Adj	Total Budget	Explanation
Electrical Service (Eversource)	3,750	3,950				3,950	
	3,750	3,950	-	-	-	3,950	
	24-25	25-26	25-26	25-26	25-26	25-26	
1001-10-15103-0315-153564 AC HEAT	Final Budget	Department	FS Adj	TC Adj	BOF Adj	Total Budget	
LP Gas (heat/hot water)	4,000	4,000				4,000	Trend
Furnace/Water Heater Repair/Service	750	750				750	
	4,750	4,750	-	-	-	4,750	
4004 40 45400 0045 450550 40 1/51/1015 51/51	24-25	25-26	25-26	25-26	25-26	25-26	
1001-10-15103-0315-153579 AC VEHICLE FUEL	Final Budget	Department	FS Adj	TC Adj	BOF Adj	Total Budget	Explanation
Fuel (gasoline/oil)	2,500	2,500				2,500	
	2,500	2,500	-	-	-	2,500	
	24-25	25-26	25-26	25-26	25-26	25-26	
1001-10-15103-0315-153580 AC VEHICLE EXPENSE	Final Budget	Department	FS Adj	TC Adj	BOF Adj	Total Budget	Explanation
Parts and Tires	900	900	13 Auj	TC Auj	DOI Auj	900	Explanation
Turis und Tires	900	900				900	
	500	300				500	
REVENUES:	24-25	25-26	25-26	25-26	25-26	25-26	
1001-10-14003-140105 POLICE PERMITS REVENUE	Final Budget	Department	FS Adj	TC Adj	BOF Adj	Total Budget	Explanation
Fees Received for Records Requests, Fingerprinting, Vendor Permits,	17,000	17,000	•		•	17,000	
Raffle/Bazaar Permits, Pistol Permits, Street Opening Permits	,					-	
and Local Parking Tickets						-	
	17,000	17,000	-	-	_	17,000	

# MONROE VOLUNTEER FIRE DEPARTMENT

It is the mission of the Monroe Volunteer Fire Department No. 1, Inc. (the "Department") to provide fire suppression and rescue services to the citizens of the Town of Monroe in an efficient and effective manner with the best resources provided by the community. Our Guiding Principles are Operational Excellence, Readiness, Communication, Pride, Mutual Respect, and Collective Responsibility.

More specifically, the objective of the Department is to provide aid in the preservation and protection from damage and destruction by fire and other emergencies of the properties within the limits of such, in any portion of the Town of Monroe and bordering towns, as agreed on by mutual aid agreements and to acquire, hold and use such equipment, apparatus and other personal property as may be required in the promotion of such purpose; and to acquire and hold such real property as may be necessary for the housing and care of such personal property.

#### **PRIMARY PROGRAMS & SERVICES**

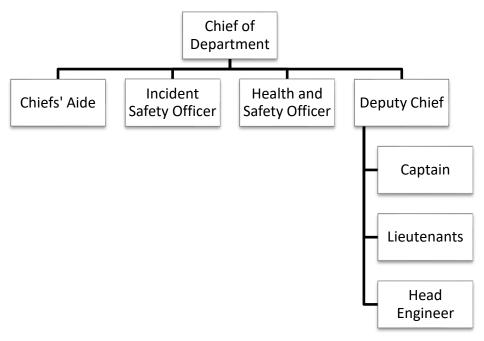
- Save Lives and Protect Property
- Fire Suppression
- Rescue Services
- Hazardous Materials Incident Stabilization
- Fire Prevention and Community Education/Outreach

#### **ORGANIZATION CHART**

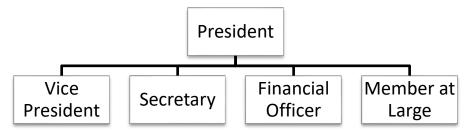
The Department is organized under the laws of the State of Connecticut and is a 501(c)(3) organization exempt from Federal and State income tax. The Department has operated for over 100 years as an entirely volunteer organization. While we are independent from the other fire departments in the Town of Monroe, a combined officers and chiefs association enables synergies and sharing of information across the organizations and all departments work together on scene of any major fire or rescue incident.

Our operational branch is led by the Chief of Department and our administrative branch is led by the President of the Department. As a Corporation, we are governed by a Board of Directors, that is elected by the membership.

## **Operational Organizational Chart**

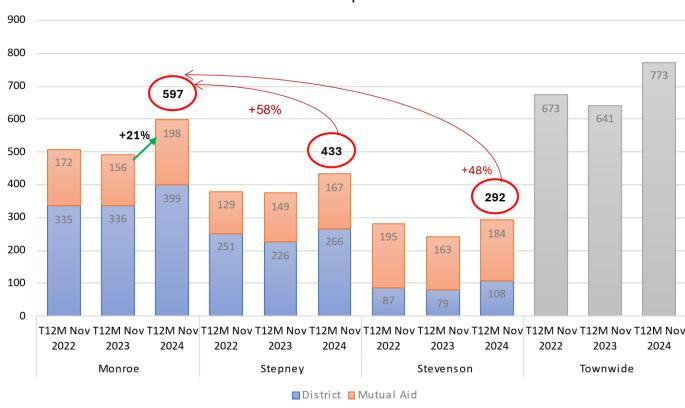


## **Administrative Organizational Chart**



#### PERFORMANCE METRICS

• For the rolling 12 months ended November 30, 2024, our call volume was 597 which is our highest call volume in nearly 15 years. Of the 773 townwide fire calls, Monroe responded to 77% compared to Stepney at 56% and Stevenson at 38%. We are also the only Fire Department in Monroe that holds a State of CT Supplemental First Responder license (we have 15 active firefighters who are State of CT certified EMTs or EMRs), enabling us to assist Monroe VEMS on medical incidents as applicable. Additionally, our firefighters' level of certification has never been stronger, with 20 of our active firefighters certified at the State of CT Fire Service Instructor I level or higher, and during the year 3 more of our members obtained certification as Fire Instructor II.



T12M Nov 3-Year Comparative Call Volumes

#### SIGNIFICANT ACCOMPLISHMENTS

- Conducted extensive due diligence and specific writing for the acquisition of the replacement of Squad 73, culminating in an on-time order placement.
- Coordinated the sale of our ladder truck, yielding nearly \$1 million in cash back to the Town of Monroe, which completed our goal of consolidating into one facility and allowing EMS the full use of its headquarters.
- Implemented (in coordination with Stepney and Stevenson) a new comprehensive electronic records management system and call response application.
- Completed 6-year ISO recertification for resident/business insurance ratings and obtained the best rating in Town of Monroe history.
- Maintained 100% response to alarms despite an increase in total alarms and maintained our duty shift program during the entire year.
- Onboarded 4 new firefighters in 2024, had 6 members complete their probationary periods and become sworn in as full members, and appointed two new Lieutenants. Introduced new service milestones and top call responder awards.
- Maintained compliance with strict minimum training requirements and other applicable standards and regulations covering our vehicles and equipment.
- Led and hosted a regional mass casualty drill involving over 60 individuals, and conducted a joint safe driving program with Monroe EMS.
- No significant firefighter or civilian injuries, despite increase in call volume and a challenging flood and fall brush fire season.
- Handled an unusually high volume of incidents during the historic flood in August 2024, including implementing our mutual aid technical rescue program bringing in resources from Bridgeport and Norwalk to assist us with civilian rescues.
- Handled the busiest fall brush fire season in 40 years, quickly containing all fires.
- Along with townwide firefighters, contained a condominium fire in Northbrook to the unit of origin, saving the other 3 units in the building.
- Continued our strong outreach and engagement with the community attending over 30 public events including fire prevention visits to schools/preschools, the Senior Center, open house/safety day, Masuk career day, health fair, summer camp, library, and business ribbon cuttings.
- Grew our social media following to one of the highest per capita in the region, sharing over 80 safety and other updates to residents.
- Secured state grant for foam remediation of \$10k and regional grant to acquire an electric vehicle fire blanket for \$1.5k.

## **GOALS & OBJECTIVES**

- Maintain 100% response call coverage, including delivery of timely, high quality, cost-effective, professional, and empathetic services to those we serve.
- Advance our long-term strategic plan to add bay space and replace our tanker 75 and ladder 77 once the station can accommodate these updates.
- Ensure our firefighters continue to receive high quality and relevant training to ensure their safety and proficiency operating at fire/rescue incidents.
- Continue to retain members and recruit new residents to maintain the ranks of our active, State of CT certified firefighters.
- Maintain our superb safety record and compliance with applicable OSHA and NFPA standards.
- Continue our active fire prevention and community outreach programs for both children and adults to help promote fire safety and awareness.
- Ensure a well-reasoned intermediate and long-range plan to address our future staffing, apparatus, and facility needs.
- Continue to manage costs and control spending through diligent negotiations with vendors and purchasing using volume incentives, state contracted prices where possible, and combined purchasing.
- Evaluate feasibility (and apply for, where feasible) of specific and regional grant opportunities for the fire service to procure necessary equipment.

#### **BUDGET HIGHLIGHTS**

- Generally, we continue to experience cost pressure on specific items, including firefighter turnout gear, technical rescue equipment, insurance, and building contractor labor. We also continue to experience long lead times for many types of equipment purchases which has been challenging. We expect costs to increase between 2-5%, outside of the items we indicated above, where we expect an approximate 10% price increase.
- We have experienced an unfortunate significant decline in the number of residents and businesses who donate to our fund drive, which increases our reliance on town grant funding to meet our needs. Since 2018, every year the number of donors has decreased; a 21% total decrease over this period.
- As noted above, we experienced an increase in new firefighters during 2024. The number of active firefighters is a significant variable cost driver of
  operating the Department given the high cost of structural firefighting gear, training, uniforms and other onboarding and ongoing costs. However, we plan
  to continue to implement actions to manage these increased costs and have put forth a budget that reflects a minimal year-over-year spending increase.
- Due to diligent efforts in reducing costs, including aggressive negotiating and competitive bidding where applicable, we have been able to limit our budget request to an increase of 1.75%. Details of all significant variances by spending category are included in the accompanying excel file.

<b>BUDGET - MONROE VOLUNTEE</b>	R FIRE DEPT	23-24	24-25	24-25	25-26	25-26	25-26	25-26	25-26	2024-2025 1	TO 2025-2026
EXPENDITURES:	Dept 0400	<u>Actual</u>	YTD 12/31/24	Final Budget	Department	FS Adj	TC Adj	BOF Adj	Total Budget	<u>\$ CHG</u>	% CHG
1001-10-15103-0400-153390	MONROE FIRE DEPT OP EXP	262,062	130,092	260,183	264,725	-	-	-	264,725	4,542	1.75%
1001-10-15103-0400-153045	BUILDING MAINTENANCE	3,121	1,686	3,726	8,025	-	-	-	8,025	4,299	115.38%
1001-10-15103-0400-153563	MFD ELECTRIC	14,358	7,725	16,997	17,847	-	-	-	17,847	850	5.00%
1001-10-15103-0400-153564	MFD HEAT	5,433	1,698	8,963	8,963	=	-	-	8,963	-	0.00%
1001-10-15103-0400-153565	MFD UTILITIES OTHER	4,575	2,409	6,900	6,900	-	-	-	6,900	-	0.00%
1001-10-15103-0400-153579	MFD VEHICLE FUEL	9,926	4,018	8,510	7,714	-	-	-	7,714	(796)	-9.35%
1001-10-15103-0400-153580	MFD VEHICLE EXPENSE	=	-	=	-	-	-	-	-	-	0.00%
		299,475	147,627	305,279	314,174	-	-	-	314,174	8,895	2.91%

BUDGET - MONROE VOLUNTEER F	IRE DEPT							
EXPENDITURES:		24-25	25-26	25-26	25-26	25-26	25-26	
1001-10-15103-0400-153390	MONROE FIRE DEPT OP EXP	Final Budget	Department	FS Adj	TC Adj	BOF Adj	Total Budget	Explanation
Administrative		36,320	37,641				37,641	1,321 Increase largely driven by accounting bookeeping service (new)
Apparatus Repair and Maintenand	ce	25,850	25,000				25,000	(850) Removal of maintenance of Truck 77, partially offset by higher costs for remaining apparatus
Building and Grounds Maintenand	ce	25,763	30,617				30,617	4,854 increase due to aging of building requiring more repairs
Capital Expenditures		26,650	11,000				11,000	(15,650) Lower internal capital needs, largely focused on security camera
							-	NRV replacment and new ice machine
							-	
Equipment Repair and Maintenan	ce	18,378	19,734				19,734	1,356 Increased due to higher costs to text nozzels
							-	
							-	
Fire Ground Operations		25,153	28,833				28,833	3,680 Higher communications costs (repairs and maintenance) + new medical bags
Personnel Costs		56,061	54,840				54,840	(1,221) Lower quantities of gloves and hoods, partially offset by a higher need for helmets due to NFPA 10 year requirements
Public Education and Relations		1,548	1,647				1,647	99 Nil change, inflation
Recruitment and Retention		7,680	14,325				14,325	6,645 Increase due to new overnight responder incentive program. Overnight average
		,	,				-	responder per call is very low. This program is designed to increase overnight
Technology Costs		8,830	10,796				10,796	1,966 Increase due to tablet upgrade program in FY26
Training Costs		27,950	30,293				30,293	2,343 Increase due to higher outside training fees
Utilities							-	-
							-	
		260,183	264,725	-	-	-	264,725	

	24-25	25-26	25-26	25-26	25-26	25-26	
1001-10-15103-0400-153045 BUILDING MAINTENANCE	Final Budget	Department	FS Adj	TC Adj	BOF Adj	Total Budget	
Station #1 Garbage - Call Peter	3,726	4,025				4,025	Anticipated increase
Station #2 Septic & Oil Water Sepperator tank Pump out (floor		4,000				4,000	
drain line jetting)						-	
	3,726	8,025	-	-	-	8,025	
	24-25	25-26	25-26	25-26	25-26	25-26	
1001-10-15103-0400-153563 MFD ELECTRIC	Final Budget	Department	FS Adj	TC Adj	BOF Adj	Total Budget	Explanation
Station #1 Electricity	14,605	15,335				15,335	Anticipated increase
Station #1 Electricity for the Field	1,592	1,672				1,672	Anticipated increase
Station #1 Electricity for 50,000 Lumen HP Sodium Light	800	840				840	Anticipated increase
	16,997	17,847	-	-	-	17,847	
	24-25	25-26	25-26	25-26	25-26	25-26	
1001-10-15103-0400-153564 MFD HEAT	Final Budget	Department	FS Adj	TC Adj	BOF Adj	<b>Total Budget</b>	Explanation
Station #1 - Natural Gas	8,963	8,963				8,963	Trend
						-	
	8,963	8,963	-	-	-	8,963	
	24-25	25-26	25-26	25-26	25-26	25-26	
1001-10-15103-0400-153565 MFD UTILITIES OTHER	Final Budget	Department	FS Adj	TC Adj	BOF Adj	<b>Total Budget</b>	Explanation
Station #1 Charter	5,500	5,500				5,500	IT trend
Station #1 Frontier	1,400	1,400				1,400	IT trend
	6,900	6,900	-	_	-	6,900	
	24-25	25-26	25-26	25-26	25-26	25-26	
1001-10-15103-0400-153579 MFD VEHICLE FUEL	Final Budget	Department	FS Adj	TC Adj	BOF Adj	Total Budget	Explanation
Gasoline - 1,000 Gallons	2,892	2,668	-	-	-	2,668	Improved contract pricing
Diesel - 1,860 Gallons	5,618	5,046				5,046	Improved contract pricing
	8,510	7,714				7,714	

# STEVENSON VOLUNTEER FIRE DEPARTMENT

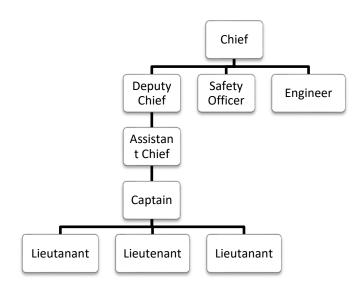
This report outlines the operations and performance of the **Stevenson Volunteer Fire Company**, which serves the Stevenson area in Monroe, Connecticut, and provides support to Monroe, Stepney, and surrounding communities. Below is a summary of the report's key sections: To provide fire suppression, rescue services, and mutual aid while engaging the community in fire safety and prevention education.

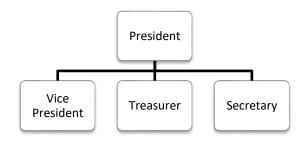
The purpose of this company is to provide fire and rescue services for the Stevenson section of the Town of Monroe and to provide support for the other sections, Monroe and Stepney, when requested, and also to provide mutual aid to surrounding communities.

#### **PRIMARY PROGRAMS & SERVICES**

- Fire Suppression Services
- Rescue Services
- Community Education / Outreach in regard to fire safety and prevention

#### **ORGANIZATION CHART**





#### **PERFORMANCE METRICS**

Calls for Service	2022	2023	2024
Stevenson District	92	91	97
Monroe District	119	104	124
Stepney District	39	30	27
Other	18	18	7
Total Calls	268	243	255
Volunteer Hours			
Alarm Response	540	364	378
Drills & Training & Other	1522	1342	1928
Work Parties and Meetings (hrs.)	968	634	616
Business Meetings (count)	12	12	12
Total Hours Donated	3030	2339	2922
Total Members	29	31	32

#### **SIGNIFICANT ACCOMPLISHMENTS**

- Progress on the 302 Engine Rescue Conversion.
- All officers certified at Fire Fighter II level or higher.

## **GOALS & OBJECTIVES**

- Maintain high-quality, cost-effective fire and rescue services.
- Respond to 100% of service calls.
- Collaborate on recruitment and retention efforts with local departments and surrounding towns.

## **BUDGET HIGHLIGHTS**

• Operating budget increase of 1.77% excluding utilities.

<b>BUDGET - STEVENSON VOLUN</b>	ITEER FIRE DEPT	23-24	24-25	24-25	25-26	25-26	25-26	25-26	25-26	2024-2025 TO	2025-2026
EXPENDITURES:	Dept 0410	<u>Actual</u>	YTD 12/31/24	Final Budget	Department	FS Adj	TC Adj	BOF Adj	Total Budget	\$ CHG	% CHG
1001-10-15103-0410-153390	STEVENSON FIRE DEPT OP EXP	185,563	90,500	181,000	184,200	-	-	-	184,200	3,200	1.77%
1001-10-15103-0410-153045	BUILDING MAINTENANCE	3,818	2,062	4,783	9,166	-	-	-	9,166	4,383	91.64%
1001-10-15103-0410-153563	STVFD ELECTRIC	13,561	7,374	14,568	15,442	-	-	-	15,442	874	6.00%
1001-10-15103-0410-153564	STVFD HEAT	11,185	4,529	13,534	12,144	-	-	-	12,144	(1,390)	-10.27%
1001-10-15103-0410-153565	STVFD UTILITIES OTHER	3,437	1,290	4,214	4,294	-	-	-	4,294	80	1.90%
1001-10-15103-0410-153579	STVFD VEHICLE FUEL	6,711	4,599	9,544	8,657	-	-	-	8,657	(887)	-9.29%
		224,275	110,353	227,643	233,903	-	-	-	233,903	6,260	2.75%

EXPENDITURES:	24-25	25-26	25-26	25-26	25-26	25-26	
	Final Budget	Department	FS Adj	TC Adj	BOF Adj	Total Budget	Explanation
Administration Expenses	23,000	24,500				24,500	Includes expenses such as insurance, office machines lease costs,
						-	professional services, office supplies etc.
						-	,
Apparatus Repair and Maintenance	30,000	31,000				31,000	Repairs and periodic maintenance of apparatus including testing
Building and Grounds Maintenance	23,000	23,500				23,500	Includes expenses such as repairs and maintenance (e.g., painting,
						-	cleaning service and supplies). Also includes utility expenses that
						-	the town has not yet taken over such as alarm monitoring and
						_	
Capital Expenditures	17,500	15,500				15,500	Includes the costs of individual or aggregated like asset purchases
						-	
						_	
Equipment Repair and Maintenance	21,500	22,500				22,500	Repairs, periodic maintenance and testing of equipment (e.g., SCBA, hose, hand tools,
							hydraulic tools, air tools and power tools).
Fire Ground Operations	13,000	13,000				12 000	Consumable costs related to fire-ground operations, such as cellular and data charges.
The Glound Operations	13,000	13,000				13,000	Consumable costs related to me-ground operations, such as central and data charges.
						-	Personal protective equipment, including turnou gear (purchase
Personnel Equipment	25,000	26,000				26 000	and maintenance), uniforms and similar equipment.
						-	Technology-related expenses, including software license fees and
Technology Costs	8,000	6,000					hardware related to desktop, mobile and security technologies
						-	
Public Education and Relations	1,000	1,000				1,000	Fire prevention activities, such as open house, school visits etc.
Training Costs	15,000	16,000				16,000	Training expense programs, instructor fees, facility rentals and related incidental expenses.
Tulling 6050	13,000	10,000				-	realing expense programs, instructor rees, radinty rentals and related includintal expenses.
Recruitment and Retension	4,000	5,200				5,200	incentive programs to attract and retain fire-fighter.
-	181,000	184,200				184,200	

		24-25	25-26	25-26	25-26	25-26	25-26	
1001-10-15103-0410-153045	BUILDING MAINTENANCE	Final Budget	Department	FS Adj	TC Adj	BOF Adj	Total Budget	Explanation
Garbage for both stations		4,783	5,166				5,166	Anticipated increase
Station #2 Septic & Oil Water	Sepperator tank Pump out (floor drain		4,000				4,000	
		4,783	9,166	-	-	-	9,166	
		24-25	25-26	25-26	25-26	25-26	25-26	
1001-10-15103-0410-153563	STVFD ELECTRIC	Final Budget	Department	FS Adj	TC Adj	BOF Adj	Total Budget	Explanation
Station #1 Electricity		2,785	2,952				2,952	Anticipated increase
Station #2 Electricity		11,783	12,490				12,490	Anticipated increase
		14,568	15,442	-	-	-	15,442	
		24-25	25-26	25-26	25-26	25-26	25-26	
1001-10-15103-0410-153564	STVFD HEAT	Final Budget	Department	FS Adj	TC Adj	BOF Adj	Total Budget	Explanation
Station #1 Heating oil - 1,500 (	Gallons (slight increase with BOE classes)	4,511	4,048				4,048	Improved contract pricing
Station #2 Heating oil - 3,000 (	Gallons	9,023	8,096				8,096	Improved contract pricing
		-					-	
		13,534	12,144	-	-	-	12,144	
		24-25	25-26	25-26	25-26	25-26	25-26	
1001-10-15103-0410-153565	STVFD UTILITIES OTHER	Final Budget	Department	FS Adj	TC Adj	BOF Adj	Total Budget	Explanation
Station #2 Water		1,584	1,664				1,664	Anticipated increase
Station #2 Charter		2,500	2,500				2,500	IT Trend
Station #1 Generator Propane	(81 gallons)	130	130				130	Trend
		4,214	4,294	-	-	-	4,294	
		24-25	25-26	25-26	25-26	25-26	25-26	
1001-10-15103-0410-153579	STVFD VEHICLE FUEL	Final Budget	Department	FS Adj	TC Adj	BOF Adj	Total Budget	Explanation
Gasoline - 1,200 Gallons		3,470	3,202				3,202	Improved contract pricing
Diesel - 2,000 Gallons		6,074	5,455				5,455	Improved contract pricing
		9,544	8,657	-	-	-	8,657	

# STEPNEY VOLUNTEER FIRE DEPARTMENT

It is the mission of the Stepney Volunteer Fire Department to provide fire suppression and rescue services to the citizens of the Town of Monroe in an efficient and effective manner. We also provide mutual aid to surrounding towns.

#### **PRIMARY PROGRAMS & SERVICES**

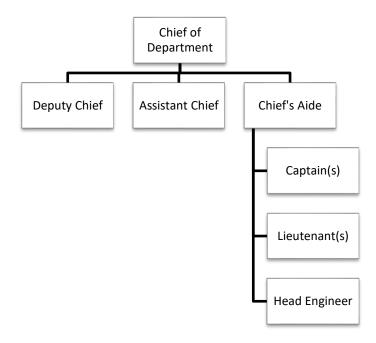
- Save Lives and Protect Property
- Fire Suppression
- Rescue Services
- Hazardous Materials Incident Stabilization
- Fire Prevention and Community Education/Outreach

#### **ORGANIZATION CHART**

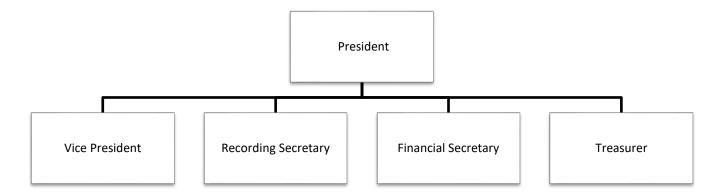
Stepney Volunteer Fire Department is a 501(c)(3) organization exempt from Federal and State income tax. The Stepney Volunteer Fire Department has now operated for 107 years. While we are independent from the other fire departments in the Town of Monroe, a combined officers and chiefs association enable synergies and sharing of information across the organizations and all departments work together on scene of any major fire or rescue incident.

The Stepney Volunteer Fire Department is comprised of an operational branch led by the Chief of Department and an administrative branch led by the President. As a Corporation, we are governed by an Executive Board. Three members of the Executive Board are elected and one appointed by the Chief of Department and one by the President.

# **Operational Organizational Chart**



## **Administrative Organizational Chart**



#### PERFORMANCE METRICS

Calls for Service	2023	2024
	370	433

#### SIGNIFICANT ACCOMPLISHMENTS

- Maintained 100% response to alarms.
- Maintained compliance with strict minimum annual training requirements.
- Experienced no significant firefighter injuries.
- The position of Chiefs' Aide was added. The Chiefs' Aide will assist the Chief with both administrative tasks and responsibilities at emergency scenes.

#### **GOALS & OBJECTIVES**

- Maintain 100% response to calls, including delivery of high quality, cost effective professional services
  - o In the past year, we have continued success with our duty crew program.
- Continue to address and implement recommendations arising from the Fire Study report.
- Increase recruitment efforts and our ranks of active and certified firefighters.
  - o recruitment and retention efforts are holding our ranks steady.
- Maintain our superb safety record, compliance with OSHA and NFPA standards, and meet/exceed minimum training mandates.
- Continue to realize cost savings through diligent negotiations with vendors and purchasing using volume incentives and state contracted prices and combined purchasing.
- Continue our active fire prevention and community outreach programs for both children and adults to help promote fire safety and awareness.

#### **BUDGET HIGHLIGHTS**

- Increase in operating expenditures this year due economic impacts and cost inflation of products ranging from routine facility supplies to firefighting specific equipment.
- Overall operating increase of 1.81% excluding utilities.
- In the fourth quarter of 2024 we have experienced an increase in new firefighters and returning firefighters. The number of active firefighters needing uniforms, gear and training drives costs.
- Truck 100 is fifteen years old, we are expecting an increase in maintenance costs. We are now the only Fire Department in the Town of Monroe with a ladder truck.

<b>BUDGET - STEPNEY VOLUNTEE</b>	UDGET - STEPNEY VOLUNTEER FIRE DEPT		24-25	24-25	25-26	25-26	25-26	25-26	25-26	2024-2025 TO	2025-2026
EXPENDITURES:	Dept 0420	<u>Actual</u>	YTD 12/31/24	Final Budget	<u>Department</u>	FS Adj	TC Adj	BOF Adj	Total Budget	\$ CHG	% CHG
1001-10-15103-0420-153390	STEPNEY FIRE DEPT OP EXP	250,997	123,395	246,790	251,250	-	-	-	251,250	4,460	1.81%
1001-10-15103-0420-153045	STFD BUILDING MAINTENANCE	3,040	1,528	3,617	7,907	-	-	-	7,907	4,290	118.61%
1001-10-15103-0420-153563	STPFD ELECTRIC	15,181	10,528	17,600	18,480	-	-	-	18,480	880	5.00%
1001-10-15103-0420-153564	STPFD HEAT	12,317	3,255	16,595	16,595	-	-	-	16,595	-	0.00%
1001-10-15103-0420-153565	STPFD UTILITIES OTHER	6,920	3,944	8,263	9,463	-	-	-	9,463	1,200	14.52%
1001-10-15103-0420-153579	STPFD VEHICLE FUEL	11,558	4,275	11,828	10,779	-	-	-	10,779	(1,049)	-8.87%
-		300,012	146,924	304,693	314,474	-	-	-	314,474	9,781	3.21%

DIIDCET	STEPNEY VOLUNTEER FIRE DEP	г

EXPENDITURES:		24-25	25-26	25-26	25-26	25-26	25-26	
1001-10-15103-0420-153390	STEPNEY FIRE DEPT OP EXP	Final Budget	Department	FS Adj	TC Adj	BOF Adj	Total Budget	Explanation
Adminstration		30,000	31,000				31,000	office Supplies, profesional fees, insurance,
Apparatus Repair & Maintance		34,000	36,000				36,000	apparatus repairs, annual maintenance tires parts, testing
Building and Grounds Mainten	ance	24,000	24,000				24,000	general maintenace, custodians,
Capital Expenditures		19,250	21,000				21,000	new fire fighting equipment
Education & Training		23,500	24,500				24,500	training , schooling, publications, facility rentals, and related
							-	incidental items
Firefighting Equipment		25,500	26,500				26,500	Equipment, scba and hose , equipment maintenance uniforms,
Fire Ground Operations		22,000	21,000				21,000	cellular and data charges, other consumable
							-	costs, radio/pagers
Public Education and Relations		3,000	2,500				2,500	expenses related to fire prevention, open houses, school visits
							-	and similar items
Recruitment and Retentin		15,500	17,750				17,750	includes incentive programs(gas cards, gym discounts and
							-	other incidental costs)
Personnel Equipment		38,000	38,000				38,000	Expenses related to personnel equipment, purchase of
Communications		13,000	9,000				9,000	computers software, hardware and security
							-	
First Selectman Adjustment		(960)					-	
		246,790	251,250	-	-	-	251,250	

		24-25	25-26	25-26	25-26	25-26	25-26	
1001-10-15103-0420-153045	STFD BUILDING MAINTENANCE	Final Budget	Department	FS Adj	TC Adj	BOF Adj	Total Budget	Explanation
Station #1 Garbage		1,925	2,079				2,079	
Station #2 Garbage		1,692	1,828				1,828	
Station #2 Septic & Oil Water S	epperator tank Pump out (floor drain		4,000				4,000	
line jetting)								
		3,617	7,907	-	-	-	7,907	
		24-25	25-26	25-26	25-26	25-26	25-26	
1001-10-15103-0420-153563	STPFD ELECTRIC	Final Budget	Department	FS Adj	TC Adj	BOF Adj	<b>Total Budget</b>	Explanation
Station #1 Electricity		8,300	8,715				8,715	
Station #2 Electricity		9,300	9,765				9,765	
		17,600	18,480	-	-	-	18,480	
		24-25	25-26	25-26	25-26	25-26	25-26	
1001-10-15103-0420-153564	STPFD HEAT	Final Budget	Department	FS Adj	TC Adj	BOF Adj	Total Budget	Explanation
Station #1 Propane 3,000 gallor	ns	4,797	4,797				4,797	
Station #2 Natural Gas		11,798	11,798				11,798	
		16,595	16,595	-	-	-	16,595	
		24-25	25-26	25-26	25-26	25-26	25-26	
1001-10-15103-0420-153565	STPFD UTILITIES OTHER	Final Budget	Department	FS Adj	TC Adj	BOF Adj	<b>Total Budget</b>	Explanation
Station #1 Domestic Water Ser	vice	1,717	1,717				1,717	
Station #2 Domestic Water Ser	vice	1,716	1,716				1,716	
Station #1 Charter		430	430				430	IT Trend
Station #1 Frontier		2,200	2,800				2,800	IT Trend
Station #2 Frontier		2,200	2,800				2,800	IT Trend
		8,263	9,463	-	-	-	9,463	
		24-25	25-26	25-26	25-26	25-26	25-26	
1001-10-15103-0420-153579	STPFD VEHICLE FUEL	Final Budget	Department	FS Adj	TC Adj	BOF Adj	Total Budget	Explanation
Gasoline - 2,200 Gallons		6,362	5,870				5,870	Improved contract p
Diesel - 1,800 Gallons		5,466	4,909				4,909	Improved contract p
		11,828	10,779	-	-	-	10,779	

# WATER DISTRIBUTION SYSTEM - FIRE HYDRANTS

BUDGET - FIRE HYDRANT SERVICE		23-24	24-25	24-25	25-26	25-26	25-26	25-26	25-26	2024-2025 T	2025-2026
EXPENDITURES:	Dept 0430	<u>Actual</u>	YTD 12/31/24	Final Budget	Department	FS Adj	TC Adj	BOF Adj	Total Budget	\$ CHG	% CHG
1001-10-15103-0430-151600	WATER DISTRIBUTION SYSTEM	627,907	295,148	676,586	676,586	-	-	-	676,586	-	0.00%
BUDGET - FIRE HYDRANT SERVICE											
EXPENDITURES:		24-25	25-26	25-26	25-26	25-26	25-26				
1001-10-15103-0430-151600	WATER DISTRIBUTION SYSTEM	Final Budget	Department	FS Adj	TC Adj	BOF Adj	<b>Total Budget</b>	Explanation	_		
Transmission & Distribution System	n	604,542	604,542				604,542		_		
Hydrants							-				
Fire Service Charges:		604,542	604,542	-	-	-	604,542				
WICA @ 10.17%		61,482	61,482				61,482				
WRA @ 1.49% credit		(9,008)	(9,008)				(9,008)				
Total Fire Service Charges:		657,016	657,016	-	-	-	657,016				
							-				
WICA, WRA, Inch Foot and Hydrant	s Contigency	19,570	19,570				19,570				
		676 596	676 596		•		676 596	Tuomal			

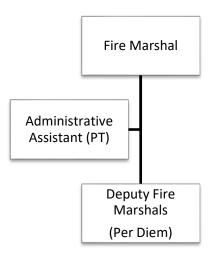
# FIRE MARSHAL

The Fire Marshal's Office provides professional, Life Safety protection to the citizens of the Town of Monroe through Inspection, Prevention, and Investigation as regulated by applicable state law and regulations.

#### **PRIMARY PROGRAMS & SERVICES**

- Thorough investigation of all fire incidents in Town as per state law and regulations.
- Life Safety Inspections and overall safety of all public and private schools and daycare buildings.
- Life Safety Inspections of all commercial and new commercial construction occupancies in town as regulated by Connecticut General Statutes Chapter 541.
- Issuance of blasting, open burn and campfire, and tank (oil & propane) permits throughout town.
- Review and approval of commercial building plans including fire sprinkler systems for new construction, and remodels.
- Onsite inspection for removal and installation of underground fuel tanks, and installation of new tanks, including LPG.

#### **ORGANIZATION CHART**



#### PERFORMANCE METRICS

	2022	2023	2024
Fire investigations completed, and reports filed with the State Fire Marshal's Office:	42	58	69
Completed Life Safety Inspections:	208	244	193
CT State Blasting Permits Issued	26	22	32
Assist residents with the installation of smoke and/or carbon monoxide detectors:	3	5	2
Private fireworks displays:	0	1	0

#### SIGNIFICANT ACCOMPLISHMENTS

- Issued 32 state blasting permits for commercial and residential construction sites throughout Town. Responded to questions and addressed concerns from residents regarding blasting activity.
- Provided in-person fire safety education programs to over 950 elementary and pre-school children.
- Completed over 38 residential fuel tank, and LPG tank inspections for removal and install.
- Participated in 17 online continuing education classes as sponsored and/or required by the Connecticut State Fire Marshal's Office.
- Instructed multiple employees of three Monroe businesses on fire extinguisher operation, including a live burn practical.
- Significant increase in fire investigations, with no loss of life, mainly due to CT issued fire ban.

## **GOALS & OBJECTIVES**

- Continue to work with town businesses on Life Safety inspections.
- Attend state-mandated ongoing training for Fire Marshal certification, and recertification.
- Work with other Town departments to enhance community relations and streamline permitting process.
- Continue to streamline inspection process.

## **BUDGET HIGHLIGHTS**

- Minimum increase in budget to continue with Office workload.
- Decrease in fuel based upon current usage at significant price decrease for gasoline.

BUDGET - OFFICE OF THE FIRE N	MARSHAL 23-24 24-25 24-25 25-26 25-26 25-26		25-26	25-26	2024-2025 TO	2025-2026					
EXPENDITURES:	Dept 0440	<u>Actual</u>	YTD 12/31/24	Final Budget	<u>Department</u>	FS Adj	TC Adj	BOF Adj	Total Budget	<u>\$ CHG</u>	<u>% CHG</u>
1001-10-15103-0440-150001	FIRE MAR SALARY ADMIN	74,794	40,758	77,152	79,453	-	-	-	79,453	2,301	2.98%
1001-10-15103-0440-150005	FIRE MAR SALARY PT	22,875	10,282	29,642	30,079	-	-	-	30,079	437	1.47%
1001-10-15103-0440-150015	FIRE MAR OVERTIME	1,834	1,395	2,000	2,000	-	-	-	2,000	-	0.00%
1001-10-15103-0440-153145	FIRE MAR EQUIPMENT	842	150	1,600	1,600	-	-	-	1,600	-	0.00%
1001-10-15103-0440-153385	FIRE MAR OFFICE EXPENSE	1,611	993	3,450	3,250	-	-	-	3,250	(200)	-5.80%
1001-10-15103-0440-153390	FIRE MAR OPERATING EXP	1,861	794	3,500	3,500	-	-	-	3,500	-	0.00%
1001-10-15103-0440-153579	FIRE MAR VEHICLE FUEL	2,356	966	2,628	2,401	-	-	-	2,401	(227)	-8.64%
1001-10-15103-0440-153580	FIRE MAR VEHICLE EXPENSE	1,278	767	1,600	1,600	-	-	-	1,600	-	0.00%
		107,450	56,104	121,572	123,883	-	-	-	123,883	2,311	1.90%

SALARY DETAIL - OFFICE OF TH	IE FIRE MARSHAL	Budget	Budget							
	Dept 0440	<u>24-25</u>	<u>25-26</u>							
1001-10-15103-0440-150001	Fire Marshal	76,702	79,003	*union contractual increase						
	Longevity	450	450	_			-			
	Total Administration:	77,152	79,453	Hours/yr	Hrly Rate	\$ Amount	Hours/yr	Hrly Rate	\$ An	nount
				<u>24-25</u>	24-25	<u>24-25</u>	<u>25-26</u>	<u>25-26</u>	;	<u> 25-26</u>
1001-10-15103-0440-150005	PT-Deputy Fire Marshal	8,438	8,691	390.63	\$ 21.60	\$ 8,438	390.63	\$ 22.2	5 \$	8,691
	PT-Deputy Fire Marshal	7,422	7,813	390.63	\$ 19.00	\$ 7,422	390.63	\$ 20.00	) \$	7,813
	PT-Deputy Fire Marshal	1,423								
	PT-Office Assistant	12,360	13,575	<u>71</u> 4.47	\$ 17.30	\$ 12,360	714.47	\$ 19.00	) \$	13,575
	Total PT:	29,642	30,079				**PT Deputy Fir	e Marshals a	re paid	per diem
1001-10-15103-0440-150015	Fire Marshal Overtime	2,000	2,000	_						
		2,000	2,000							
	Total Fire Marshal:	108,794	111,532	_						
	Headcount-FT	1	1							
	Headcount-PT	4	3							
	SALARY SUMMARY	24-25	25-26							
	FIRE MAR SALARY ADMIN	77,152	79,453							
	FIRE MAR SALARY OTHER	-	-							
	FIRE MAR SALARY PT	29,642	30,079							
	FIRE MAR OVERTIME	2,000	2,000							
		108.794	111.532							

DODGET OFFICE OF THE TIME								
EXPENDITURES:		24-25	25-26	25-26	25-26	25-26	25-26	
1001-10-15103-0440-153145	FIRE MAR EQUIPMENT	Final Budget	Department	FS Adj	TC Adj	BOF Adj	Total Budget	Explanation
Misc equipment		1,600	1,600				1,600	Disposables/gear
							-	
		1,600	1,600	-	-	-	1,600	
		24-25	25-26	25-26	25-26	25-26	25-26	
1001-10-15103-0440-153385	FIRE MAR OFFICE EXPENSE	Final Budget	Department	FS Adj	TC Adj	BOF Adj	Total Budget	Explanation
General office supplies		3,000	2,800				2,800	General Office equipmen
Toner Cartridges		450	450				450	Toner cartridges
		3,450	3,250	-	-	-	3,250	
		24-25	25-26	25-26	25-26	25-26	25-26	
1001-10-15103-0440-153390	FIRE MAR OPERATING EXP	Final Budget	Department	FS Adj	TC Adj	BOF Adj	Total Budget	Explanation
Association dues, subscription	ns & uniforms	3,500	3,500				3,500	M/ship dues-uniforms
		3,500	3,500	-	-	-	3,500	
		24-25	25-26	25-26	25-26	25-26	25-26	
1001-10-15103-0440-153579	FIRE MAR VEHICLE FUEL	Final Budget	Department	FS Adj	TC Adj	BOF Adj	Total Budget	Explanation
Vehicle gasoline		2,628	2,401				2,401	Trend
		2,628	2,401	-	-	-	2,401	
		24-25	25-26	25-26	25-26	25-26	25-26	
1001-10-15103-0440-153580	FIRE MAR VEHICLE EXPENSE	Final Budget	Department	FS Adj	TC Adj	BOF Adj	Total Budget	Explanation
Tires, maintenance & repairs		1,600	1,600				1,600	Routine maintainance
		1,600	1,600	-	-	-	1,600	
BUDGET - OFFICE OF THE FIRE	MARSHAL							
REVENUE:		24-25	25-26	25-26	25-26	25-26	25-26	
1001-10-14003-0000-140125	FIRE MARSHAL PERMITS & FEES	Final Budget	Department	FS Adj	TC Adj	BOF Adj	Total Budget	Explanation
Burning permits		2,000	2,000			- <del></del>	2,000	
Inspection fees		4,000	3,000				3,000	
		6,000	5,000	-	-	-	5,000	

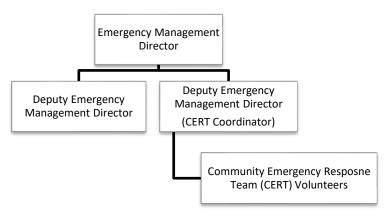
# **EMERGENCY MANAGEMENT**

The mission of Emergency Management includes the coordination and collaboration with state, local, federal, and private sector partners, as well as the public to develop, maintain, exercise, and train on a comprehensive local emergency management plan and program; to direct and coordinate all available resources to protect the life and property of the residents of Monroe in the event of a disaster or crisis, through a comprehensive program of prevention, planning, preparedness, response, recovery, mitigation, and public education; and to maintain, operate, and oversee the Monroe Emergency Operations Center.

#### **PRIMARY PROGRAMS & SERVICES**

- Prepare emergency response plans for the Town of Monroe for the impacts of emergencies, disasters and security threats.
- Advance the resiliency of the town through mitigation, preparedness, response, and recovery from such events.
- Provide coordination among various departments and agencies, including utility companies, during emergencies such as major storms.
- Promote and implement community preparedness events.
- Manage the volunteer Community Emergency Response Team (CERT), which assists the Town in preplanned events such as the annual Memorial Day Parade, United Ride (in memory of 9/11), and with parking and public access at the summer programs conducted at Wolfe Park, in addition to any emergency deployments.
  - Provide 20-hour CERT training course for volunteers.
  - o Actively participate with other regional CERT programs in training and mutual aid response.
- Active, voting member on the Regional Emergency Planning Team.
- Maintain standards as presented by the State Division of Emergency Management and Homeland Security.

#### **ORGANIZATION CHART**



#### PERFORMANCE METRICS

	<u>2022</u>	<u>2023</u>	<u>2024</u>
Total membership	108	109	122
Active membership	45	45	47
Meetings/Training events	22	23	26
Activations	19	29	15

#### SIGNIFICANT ACCOMPLISHMENTS

- Trained over 192 citizens (since inception) in the Basic CERT course, with over 47 remaining active with our local CERT.
- Continued with joint training.
- Shelter Exercise performed at Sr. center with Monroe and Trumbull CERT members.
- CERT members trained in Stop the Bleed workshop.
- Participated in Night at the Park.

#### **GOALS & OBJECTIVES**

- Continue with the use of WEBEOC.
- Coordinate responses with our emergency service partners, including mutual aid partners,
- Conduct a basic CERT training course during 2025.
- Improve our accountability system, with ID badges for members.

#### **BUDGET HIGHLIGHTS**

• Emergency Management services are being provided to our community at very low cost - partially offset by a state grant.

• Get EMD updated with computer programs for ease of access, and deployment, of emergency response.

BUDGET - EMERGENCY MANAGEMENT	<u> </u>	23-24	24-25	24-25	25-26	25-26	25-26	25-26	25-26	2024-2025 TC	2025-2026
EXPENDITURES:	Dept 0450	<u>Actual</u>	YTD 12/31/24	Final Budget	Department	FS Adj	TC Adj	BOF Adj	Total Budget	\$ CHG	% CHG
1001-10-15103-0450-150001	EM MGMT SALARY ADMIN	7,000	3,500	7,000	7,000	-	-	-	7,000	-	0.00%
1001-10-15103-0450-150003	EM MGMT SALARY OTHER	2,504	3,293	6,000	6,000	-	-	-	6,000	-	0.00%
1001-10-15103-0450-151650	EM MGMT FAIRFIELD CTY HAZMAT	3,500	3,500	3,500	4,000	-	-	-	4,000	500	14.29%
1001-10-15103-0450-153385	EM MGMT OFFICE EXPENSE	1,019	343	250	300	-	-	-	300	50	20.00%
1001-10-15103-0450-153390	EM MGMT OPERATING EXPENSE	9,341	8,511	9,725	10,050	-	-	-	10,050	325	3.34%
	TOTAL EMERGENCY MGMT	23,365	19,147	26,475	27,350	-	-	-	27,350	875	3.31%

SALARY DETAIL - EMERGENCY MGMT EMERGENCY MGMT	<u>Dept 0450</u>	<u>24-25</u>	<u>25-26</u>
1001-10-15103-0450-150001	Emergency Management Director	7,000	7,000
		7,000	7,000
1001-10-15103-0450-150003	Deputy Emergency Management Director	3,500	3,500
	Deputy Emergency Management Director/CERT Coordinator	2,500	2,500
		6,000	6,000
	Total Emergency Management:	13,000	13,000
	SALARY SUMMARY	<u>24-25</u>	<u>25-26</u>
	EM MGMT SALARY ADMIN	7,000	7,000
	EM MGMT SALARY OTHER	6,000	6,000
		13,000	13,000

<b>BUDGET - EMERGENCY MANAGEME</b>	<u>NT</u>							
EXPENDITURES:		24-25	25-26	25-26	25-26	25-26	25-26	
1001-10-15103-0450-151650	EM MGMT FAIRFIELD CTY HAZMAT	Final Budget	Department	FS Adj	TC Adj	BOF Adj	<b>Total Budget</b>	Explanation
This is our Town's annual contributi	on to the Regional Hazardous Materials Team	3,500	4,000				4,000	Annual contribution
							-	
		3,500	4,000	-	-	-	4,000	
		24-25	25-26	25-26	25-26	25-26	25-26	
1001-10-15103-0450-153385	EM MGMT OFFICE EXPENSE	Final Budget	Department	FS Adj	TC Adj	BOF Adj	<b>Total Budget</b>	Explanation
With over 85 CERT members the cos	st of meetings and copying etc.	250	300				300	Copying/materails 122 members4
							-	
		250	300	-	-	-	300	
		24-25	25-26	25-26	25-26	25-26	25-26	
1001-10-15103-0450-153390	EM MGMT OPERATING EXPENSE	Final Budget	Department	FS Adj	TC Adj	BOF Adj	<b>Total Budget</b>	Explanation
This is the curent cost of our Town's	participation in the Urban Area Strategic Initiative	8,225	8,250				8,250	UASI
CERT meetings/equipment/gear	CERT meetings/equipment/gear		1,800				1,800	CERT Equipment
		9,725	10,050	-	-	-	10,050	

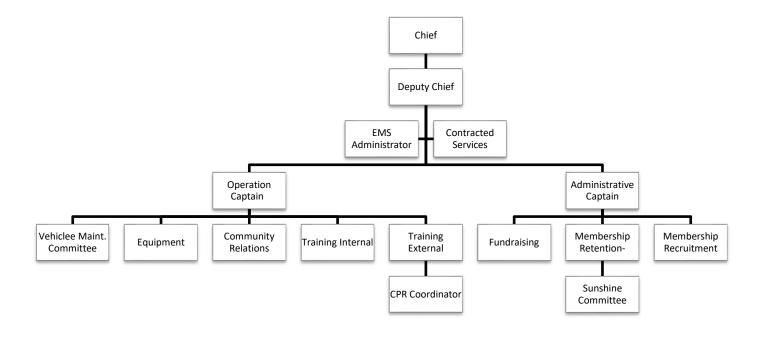
# **EMERGENCY MEDICAL SERVICES**

The mission of Monroe Volunteer Emergency Medical Service is to provide high quality pre-hospital emergency medical care with respect, empathy and understanding.

#### **PRIMARY PROGRAMS & SERVICES**

- Respond to emergency medical calls.
- Conduct public CPR and first aid training as well as EMT certification courses
- Provide EMS standby coverage at special events.
- Records management & data analysis (reporting and analysis on membership, training, equipment, call handling & performance, patient categories, vehicle maintenance.)
- Administration and oversight of medical claims processing.

#### **ORGANIZATION CHART**



#### PERFORMANCE METRICS

	2020	2021	2022	2023	2024
Calls for Service	1,414	1,633	1,849	1,766	1,857
Volunteer Hours	9,423	9,283	7,818	8,330	8,588
Volunteers	45	40	37	35	40

#### SIGNIFICANT ACCOMPLISHMENTS

- Continued high call volume (including highest ever 200 calls in one month). Maintained response standards despite statewide shortage of EMS personnel.
- Partnered with Health Department and Social Services to implement Steady Steps fall prevention program
- Completed 2 EMT certification classes in new training facility
- Increased recruiting 10 new members currently in field training program
- Significant community event support (e.g., Night Out, concerts, Plunge at the Park, road race) and mobilization for unexpected events (flood)
- Deployed and trained on new equipment to better care for infants, patients with sensory issues, and patients with pelvic fractures
- Training and certification on new state medical treatment protocols
- Partnered with the Fire Department and neighboring EMS agencies to run a Mass Casualty Incident training simulation
- Enhanced inventory control/tracking of consumable supplies more efficient procurement
- New app-based technology for EMS call alerts deployed in partnership with dispatch center

#### **GOALS & OBJECTIVES**

- Run 2 EMT classes per year and increase our digital and community presence to maximize recruiting and bolster membership.
- Implement new member mentorship program and enhance field training procedures
- Address radio communication needs: deploy app-based communications to supplement radios and partner with Town agencies on long-range plan for radio communications (e.g., utilize State system)
- Increase public training (e.g., CPR, "Stop the Bleed", and first aid) and engagement with community organizations.
- Increase inter-agency (e.g., Fire Department, Police, CERT) training and run Tactical Emergency Casualty Care course
- Deploy dash cameras in all vehicles

#### **BUDGET HIGHLIGHTS**

Address increasing administrative demand and call volume at a time when neighboring agencies are similarly strained: ensure appropriate resources available to respond – particularly during day-time hours.

• Change EMS Administrator position from part-time to full-time given increased workload (e.g., compliance, regional EMS/hospital requirements, quality assurance). This also provides additional EMT coverage during daytime hours.

- Add 1 additional contracted EMT weekdays (12-hour shift) to bolster response capability during daytime hours. This also provides for a second crew during overlap hours with the EMS Administrator.
- EMS Administrator and Contracted EMT cost partially offset by increased revenue.

BUDGET - EMS		23-24	24-25	24-25	25-26	25-26	25-26	25-26	25-26	2024-2025 TO	2025-2026
EXPENDITURES:	<u>Dept 0460</u>	<u>Actual</u>	YTD 12/31/24	Final Budget	<u>Department</u>	<u>FS Adj</u>	TC Adj	BOF Adj	Total Budget	\$ CHG	% CHG
1001-10-15103-0460-150005	EMS SALARY PT	38,772	20,238	38,532	38,532	-	-	-	38,532	-	0.00%
1001-10-15103-0460-151270	EMS VOLUNTEER ABATEMENT	19,988	19,609	26,750	24,750	(4,750)	-	-	20,000	(6,750)	-25.23%
1001-10-15103-0460-153045	EMS BUILDING MAINTENANCE	15,966	17,295	21,415	29,249	-	-	-	29,249	7,834	36.58%
1001-10-15103-0460-153060	EMS COMMUNICATIONS	4,517	960	5,564	5,564	-	-	-	5,564	-	0.00%
1001-10-15103-0460-153075	EMS CONTRACTED SERVICES	804,348	421,657	825,628	833,378	-	-	-	833,378	7,750	0.94%
1001-10-15103-0460-153145	EMS EQUIPMENT EXPENSE	9,762	165	10,000	10,000	-	-	-	10,000	-	0.00%
1001-10-15103-0460-153385	EMS OFFICE EXPENSE	3,343	429	3,850	3,850	-	-	-	3,850	-	0.00%
1001-10-15103-0460-153390	EMS OPERATING EXPENSE	42,135	9,840	54,101	52,606	(2,500)	-	-	50,106	(3,995)	-7.38%
1001-10-15103-0460-153540	EMS TRAINING EXPENSE	27,890	4,457	44,000	44,000	-	-	-	44,000	-	0.00%
1001-10-15103-0460-153563	EMS ELECTRIC	22,778	14,679	23,678	23,915	-	-	-	23,915	237	1.00%
1001-10-15103-0460-153564	EMS HEAT	3,340	986	4,450	4,450	-	-	-	4,450	-	0.00%
1001-10-15103-0460-153565	EMS UTILITIES OTHER	2,631	1,196	3,095	2,762	-	-	-	2,762	(333)	-10.76%
1001-10-15103-0460-153579	EMS VEHICLE FUEL	20,919	8,397	18,000	23,717	-	-	-	23,717	5,717	31.76%
1001-10-15103-0460-153580	EMS VEHICLE EXPENSE	32,908	1,782	18,000	18,000	-	-	-	18,000	-	0.00%
	TOTAL EMS EXPENDITURES:	1,049,297	521,689	1,097,063	1,114,773	(7,250)	-	-	\$ 1,107,523	10,460	0.95%

		23-24	24-25	24-25	25-26	25-26	25-26	25-26	25-26	2024-2025 TO	2025-2026
REVENUES:		<u>Actual</u>	YTD 12/31/24	Final Budget	Department	FS Adj	TC Adj	BOF Adj	Total Budget	\$ CHG	% CHG
1001-10-14007-140737	EMS REVENUE	761,722	414,005	666,000	766,000	-	-	-	766,000	100,000	15.02%
	TOTAL EMS REVENUES:	761,722	414,005	666,000	766,000	-	-	-	\$ 766,000	100,000	15.02%

SALARY DETAIL - EMS		Budget	Budget	Hours/yr	Hrly Ra	:e	\$ Amount	Hours/yr	Hrly Rate		\$ Amount
EXPENDITURES:	<u>Dept 0460</u>	<u>24-25</u>	<u>25-26</u>	<u>24-25</u>	<u>24-25</u>		<u>24-25</u>	<u>25-26</u>	<u>25-26</u>		<u>25-26</u>
1001-10-15103-0460-150005	PT Administrator	38,532	38,532	1,014	\$ 3	3.00	\$ 38,532	1,014	\$ 38.0	00 \$	38,532
	Total PT:	38,532	38,532	Request to make PT to FT							
				_							
	Headcount-FT	=	-								
	Headcount-PT	1	1								

BUDGET - EMS							
EXPENDITURES:	24-25	25-26	25-26	25-26	25-26	25-26	
1001-10-15103-0460-151270 EMS VOLUNTEER ABATEMENT	Final Budget	Department	FS Adj	TC Adj	BOF Adj	Total Budget	Explanation
Potential liability if all eligible members taketax incentive	26,750	24,750	(4,750)			20,000	
	26,750	24,750	(4.750)			20,000	
		,	(4,750)	-	-	•	
	24-25	25-26	25-26	25-26	25-26	25-26	
1001-10-15103-0460-153045 EMS BUILDING MAINTENANCE	Final Budget	Department	FS Adj	TC Adj	BOF Adj		Explanation
Cleaning Service	13,269	13,269				13,269	
Assorted Cleaning Supplies Trash Removal	1,000 1,540	1,500 1,664				1,500	Increase based on actual experience with new station  Vendor increase
Fire sprinkler inspection and annual test	1,850	1,940				1,940	
Fire alarm monitoring	936	1,356				1,356	
Station access control system maintenance	600	600				600	· -
Assorted minor repairs and maintenance	2,220	8,920				8,920	Increase based on actual experience with building and generator repairs and addition of
						-	addition of exterminator service. Also includes fire extinguisher service.
	21,415	29,249	-	-	-	29,249	
	24-25	25-26	25-26	25-26	25-26	25-26	
1001-10-15103-0460-153060 EMS COMMUNICATIONS	Final Budget	Department	FS Adj	TC Adj	BOF Adj		Explanation
Cell service for iPads used for patient charting	2,362	2,362				2,362	
Assorted radio batteries and repairs	2,500	2,500				2,500	
Phone line	702	702				702	
	5,564	5,564	-	-	-	5,564	
	24-25	25-26	25-26	25-26	25-26	25-26	
1001-10-15103-0460-153075 EMS CONTRACTED SERVICES	Final Budget	Department	FS Adj	TC Adj	BOF Adj	Total Budget	Explanation
VEMS ALS Contract	510,045	510,045				510,045	Pending contract discussions
						-	
VEMS BLS Contract	263,208	263,208				263,208	Pending contract discussions
PUL C	50.275	50.405				-	0 1 7750/ 6 1 1 1
Billing Company Assorted intercept/OT/holiday	50,375 2,000	58,125 2,000				2,000	Based on 7.75% of projected revenue
Assorted intercept/O1/Honday	825,628	833,378				833,378	
	023,020	033,370				033,370	
	24-25	25-26	25-26	25-26	25-26	25-26	
1001-10-15103-0460-153145 EMS EQUIPMENT EXPENSE	Final Budget	Department	FS Adj	TC Adj	BOF Adj	Total Budget	Explanation
Non-consumable equipment and repairs	10,000	10,000				10,000	
	10,000	10,000	-	-	-	10,000	
	24-25	25-26	25-26	25-26	25-26	25-26	
1001-10-15103-0460-153385 EMS OFFICE EXPENSE	Final Budget	Department	FS Adj	TC Adj	BOF Adj		Explanation
Copy costs/paper/assorted office supplies Toner Cartridges	3,000 850	3,000 850				3,000 850	
Toner Cartridges	3,850	3,850				3,850	
1001 10 15102 0400 152200	24-25	25-26	25-26	25-26	25-26	25-26 T-4-1 Dod	Findonation
1001-10-15103-0460-153390 EMS OPERATING EXPENSE  Oxygen	Final Budget 4,000	Department 4,000	FS Adj	TC Adj	BOF Adj	4,000	Explanation
Stryker/Lucas Maintenance Agreement	17,000	13,882					Year 1 of new 4 year agreement
SyncPad	540	-				13,002	No longer needed - EMS Charts now provides this functionality
Active 911	600	_				-	No longer needed - new app cost covered by dispatch center through at least 7/2026
EMS Charts	1,700	1,825				1,825	Vendor cost increase
Linens - Hospital	810	810				810	
ESO - Electronic chart EMS-Hospital interface	995	995				995	
Aladtec Scheduling System	4,606	4,744				4,744	
Water filter/system maintenance	250	250				250	
Consumable supplies (variable based on call volume)	15,000	15,000				15,000	
Vehicle dash cameras		2,500	(2,500)				New line item - proposed addition of vehicle dash cameras
Uniforms	7,000	7,000					Continuing to replace end-of-life uniforms/jackets and outfit new members
Google Cloud	1,600 <b>54,101</b>	1,600 <b>52,606</b>	/2 E001			1,600 <b>50,106</b>	
	54,101	52,606	(2,500)	-	-	50,106	

		24-25	25-26	25-26	25-26	25-26	25-26	
1001-10-15103-0460-153540	EMS TRAINING EXPENSE	Final Budget	Department	FS Adj	TC Adj	BOF Adj	Total Budget	Explanation
EMT and CEVO classes		32,000	32,000				32,000	Cost offset by tuition
Reimbursement of new mem	ber EMT course fees	4,000	4,000				4,000	50% reimbursement of tuition after 1 yr membership; 100% after 2 yrs
Public classes:		4,000	4,000				4,000	
EMS Conference		3,000	3,000				3,000	
Training Supplies		1,000	1,000				1,000	
		44,000	44,000	-	-	-	44,000	
		24-25	25-26	25-26	25-26	25-26	25-26	
1001-10-15103-0460-153563	EMS ELECTRIC	Final Budget	Department	FS Adj	TC Adj	BOF Adj	Total Budget	Explanation
Eversource		23,678	23,915				23,915	Trend
		23,678	23,915	-	-	-	23,915	
		24-25	25-26	25-26	25-26	25-26	25-26	
1001-10-15103-0460-153564	EMS HEAT	Final Budget	Department	FS Adj	TC Adj	BOF Adi	Total Budget	Explanation
Natural Gas		4,450	4,450			50.710,	4,450	
Natara Gas		4,450	4,450	_	_		4,450	
		, and the second						
		24-25	25-26	25-26	25-26	25-26	25-26	
1001-10-15103-0460-153565	EMS UTILITIES OTHER	Final Budget	Department	FS Adj	TC Adj	BOF Adj	Total Budget	Explanation
Aquarion		3,095	2,762				2,762	
		3,095	2,762	-	-	-	2,762	
		24-25	25-26	25-26	25-26	25-26	25-26	
1001-10-15103-0460-153579	EMS VEHICLE FUEL	Final Budget	Department	FS Adj	TC Adj	BOF Adj	Total Budget	<del></del>
Gasoline		8,800	12,808					Note: 1 of 3 ambulances is now gasoline powered
Diesel		9,200	10,909				10,909	
		18,000	23,717	-	-	-	23,717	
		24-25	25-26	25-26	25-26	25-26	25-26	
1001-10-15103-0460-153580	EMS VEHICLE EXPENSE	Final Budget	Department	FS Adj	TC Adj	BOF Adj	Total Budget	Explanation
Vehicle repair and maintenar	ice expenses	18,000	18,000				18,000	
		18,000	18,000	-	-	-	18,000	
DUDGET FMG								
BUDGET - EMS		24.25	25.26	25.26	25.26	25.26	25.26	
REVENUES:	ENAC DELIENUE	24-25	25-26	25-26	25-26	25-26	25-26	For land to
1001-10-14007-140737	EMS REVENUE	Final Budget	•	FS Adj	TC Adj	BOF Adj	Total Budget	Explanation
Training Income		16,000	16,000				16,000	
Billing revenue		650,000	750,000				750,000	
		666,000	766,000	-	-	-	766,000	

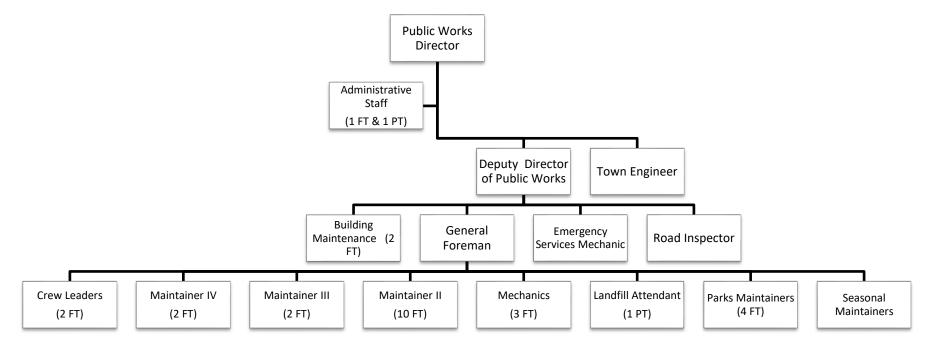
# DEPARTMENT OF PUBLIC WORKS

The mission of the department is to enhance the quality of life for residents of the Town of Monroe through the safe, responsive, efficient and effective delivery of services to every neighborhood.

The Department of Public Works (DPW) includes the Building Maintenance, Highway, Engineering & Parks Maintenance divisions.

- Building Maintenance this division provides general and contracted maintenance of 21 public facilities including the Town Hall, Police Department,
  Library, Senior Center, Firehouses, and Highway Garage and the newly acquired St Jude Facility. In total, the building maintenance division is responsible
  for 272,911 square feet of building and 12 emergency generators with 1 full-time Building Maintainer and 1 full-time custodian. This budget includes
  migration of the staff and responsibilities of the exterior maintenance at these locations from Parks & Recreation into Public Works, as well as the
  maintenance of the Town Hall and Stepney Greens, Wolfe Park, Webb Mountain, and the Route 110/111 Roundabout.
- Highway this division performs all of the maintenance and construction work within the Town owned right-of-way over the 143 miles of road, 5 miles of which are dirt roads. These functions include road reconstruction, excavation, paving, pothole patching, curbing, topsoil & seed, drainage pipe, drainage structure installation, traffic sign installation, street sign installation, roadside trimming, roadside mowing, litter cleanup, street sweeping, tree removal, tree trimming, snow plowing, salting, dirt-road grading, dust control, and guiderail maintenance. Highway also participates in the annual bulky waste pickup and collection of waste motor oil.
- Engineering provides design and project development/coordination, and technical support and services to the various local boards and commissions,
  the Town administration, other Town departments, applicants and/or their representatives, and the general public, in addition to coordination with the
  State Department of Environmental Protection, State Department of Transportation, Metropolitan Council of Governments, utility companies, and other
  applicable agencies and/or organizations.
- Parks Maintenance This division performs all the maintenance of the town designated park areas and related facilities. Responsibility for all maintenance of Wolfe Park and all town-owned properties including the Town Hall/Police Department complex, Edith Wheeler Memorial Library, Senior Center, Monroe Green, Stepney Green, Food Pantry, six Fire Houses, Webb Mountain Campground, EMS Building, Animal Control Facility, newly acquired ST Jude Facility and the Town's responsibilities in maintaining the state roundabout at Route 110/111.

## **ORGANIZATION CHART**



## **PERFORMANCE METRICS**

#### **HIGHWAY**

	<u>FY 21</u>	<u>FY22</u>	<u>FY23</u>	FY 24
Road miles repaired/paved	3.30*	4.83	5.56	6.6
Miles striped	35.0	58.6	59.3	45
Drainage pipes addressed	1.10	1.8	1.07	1.2
Catch basins cleaned	1000	1081	876	994
Number of bulky waste pickups	845	851	882	949

	<u>2010</u>	<u>2014</u>	<u>2018</u>	2022
Pavement Condition Index*	64.0	72.6	75.0	78

<sup>\*</sup>Evaluated on a 4-year cycle.

Service/Category	2021	2022	2023	2024
Technical reviews for PZC applications	44	38	27	18
Technical reviews for IWC applications	27	29	11	14
Technical reviews for land Use Department	3	1	2	2
Technical Assistance with drainage complaints, traffic	14	25	23	21
issues, etc.				
Town projects	13	6	16	18
State projects	1	1	1	1

## SIGNIFICANT ACCOMPLISHMENTS

- Continued departmental drainage repairs and new installations without need for vendors.
- Increased permanent repair of delaminated and deteriorated road segments with utilization of milling & newly acquired paving equipment.
- Ongoing coordination and management of the Pepper Street, Housatonic Rail Trail & Judd Road Bridge replacement projects.
- Ongoing coordination of the state-mandated MS4 permit; met goals and requirements.
- Parks practice field development project competed with focus on turf establishment forthcoming.
- Completion of the roof replacement projects at Stevenson #2 & Stepney #2 fire stations.
- Locked in beneficial fuels pricing for all town departments.

## **GOALS & OBJECTIVES**

- Assume full responsibilities of maintenance staff responsible for town-owned properties including Town Hall/Police Department, Library, Food Pantry, Senior Center, Town Hall and Stepney Greens, six firehouses/EMS facility, Webb Mountain, Animal Control Facility, Newly Acquired St Jude Facility and the Town's responsibilities in maintaining the state roundabout at route 110/111.
- Continued increase use of in-house drainage installation program by Town staff.
- Continue with fleet replacement program.
- Improve and align engineering scope and design priorities for Town projects.

- Continued management of Judd Road bridge, and Housatonic Rail Trail projects through completion.
- Implementation of the ST Jude community center

#### **BUDGET HIGHLIGHTS**

- Salary line increases per union contract.
- Decreases in fuels based on beneficial contract negotiations.
- Increase in utilities based upon current usage with price increases for water (5%), and electricity (5%).
- Increased costs in various line items due to vendor service and material cost inflation.
- Increase in Tree Warden Operating line to allow for increased Town tree removals.
- Continued increase in Recycling Contracted Services line as per contract
- Continued prudent use of Town Aid Road grant to offset costs in multiple lines.

BUDGET - PUBLIC WORKS & SA	NITATION										
EXPENDITURES:	Depts 0500 - 0610										
		23-24	24-25	24-25	25-26	25-26	25-26	25-26	25-26	2024-2025 TO	2025-2026
PW ADMINISTRATION:	Dept 0500	<u>Actual</u>	YTD 12/31/24	Final Budget	Department	FS Adj	TC Adj	BOF Adj	Total Budget	\$ CHG	% CHG
1001-10-15105-0500-150001	PW SALARY ADMIN	113,292	58,773	117,350	117,350	-	-	-	117,350	-	0.00%
1001-10-15105-0500-150003	PW SALARY OTHER	329,925	167,465	335,801	349,445	-	-	-	349,445	13,644	4.06%
1001-10-15105-0500-150005	PW SALARIES PT	12,383	6,071	16,731	16,731	-	-	-	16,731	-	0.00%
1001-10-15105-0500-150015	PW OVERTIME	2,862	615	3,144	3,144	-	-	-	3,144	-	0.00%
1001-10-15105-0500-153385	PW OFFICE EXPENSE	4,862	7,752	10,453	7,500	-	-	-	7,500	(2,953)	-28.25%
1001-10-15105-0500-153390	P W OPERATING EXPENSE	2,720	797	3,100	3,650	-	-	-	3,650	550	17.74%
	TOTAL PUBLIC WORKS ADMINSTRATION:	466,044	241,473	486,579	497,821	-	-	-	497,821	11,241	2.31%
		23-24	24-25	24-25	25-26	25-26	25-26	25-26	25-26	2024-2025 TO	2025-2026
PW HIGHWAY/MAINTENANCE	Dept 0510	Actual	YTD 12/31/24	Final Budget	Department	FS Adj	TC Adj	BOF Adj	Total Budget	\$ CHG	% CHG
1001-10-15105-0510-150001	PW SALARY HWY/MAINT ADMIN	86,978	45,029	90,058	92,757				92,757	2,699	3.00%
1001-10-15105-0510-150003	PW SALARY HWY/MAINT OTHER	1,392,774	690,520	1,420,330	1,420,285	_	_	-	1,420,285	(45)	0.00%
1001-10-15105-0510-150005	PW SALARY HWY/MAINT PT	68,455	37,135	82,200	82,200	_	-	-	82,200	-	0.00%
1001-10-15105-0510-150015	PW SALARY HWY/MAINT OVERTIME	35,816	17,209	46,100	46,100	_	-	_	46,100	-	0.00%
1001-10-15105-0510-153075	PW HWY/MAINT CONTRACTED SVCS	10,980	24,158	29,700	122,700	(93,000)	-	_	29,700	-	0.00%
1001-10-15105-0510-153390	PW HWY/MAINT OPERATING EXPENSE	26,053	7,371	22,050	36,310		-	_	36,310	14,260	64.67%
	TOTAL PW HIGHWAY/MAINTENANCE:	1,621,056	821,422	1,690,438	1,800,352	(93,000)	-	-	1,707,352	16,914	1.00%
		23-24	24-25	24-25	25-26	25-26	25-26	25-26	25-26	2024-2025 TO	2025-2026
PW SNOW REMOVAL:	Dept 0520	Actual	YTD 12/31/24	Final Budget	Department	FS Adj	TC Adj	BOF Adj	Total Budget	\$ CHG	% CHG
1001-10-15105-0520-150015	PW SALARY SNOW OT	47,905	17,507	160,000	160,000	-	<u> </u>		160,000	-	0.00%
1001-10-15105-0520-153075	PW SNOW CONTRACTED SVCS	9,810	-	48,620	55,620	(7,000)	_	_	48,620	-	0.00%
1001-10-15105-0520-153390	PW SNOW OPERATING EXP	177,608	92,163	269,100	432,900	(163,000)	_	_	269,900	800	0.30%
	TOTAL SNOW REMOVAL:	235,322	109,670	477,720	648,520	(170,000)	-	-	478,520	800	0.17%
		23-24	24-25	24-25	25-26	25-26	25-26	25-26	25-26	2024-2025 TO	2025-2026
PW ROAD AND BUILDING:	Dept 0530	Actual	YTD 12/31/24	Final Budget	Department	FS Adj	TC Adj	BOF Adj	Total Budget	\$ CHG	% CHG
1001-10-15105-0530-151700	PW DRAINAGE IMPROVEMENT	87,293	24,747	67,625	70,375	<u>13 Auj</u>	<u>ICAU</u>	DOI AU	70,375	2,750	4.07%
1001-10-15105-0530-151720	PW HWY PAVING/MAINT	687,999	185,069	1,000,000	1,000,000	(350,000)	_	_	650,000	(350,000)	-35.00%
1001-10-15105-0530-151740	PW TRAFFIC SIGNS & LINES	41,753	47,886	52,818	87,910	(35,000)		_	52,910	92	0.17%
1001-10-15105-0530-1517-0	PW STREET LIGHTS	19,685	11,164	17,500	22,200	(55,000)	_	_	22,200	4,700	26.86%
1001-10-15105-0530-153045	PW BUILDING MAINTENANCE	33,950	17,451	56,246	66,638	_	_		66,638	10,392	18.48%
1001-10-15105-0530-153145	PW EQUIPMENT	6,101	11,560	12,000	17,000	_	_		17,000	5,000	41.67%
1001-10-15105-0530-153390	PW TREE WARD OPERATING EXP	99,819	12,275	101,500	194,500	(93,000)	_	_	101,500	-	0.00%
1001-10-15105-0530-153485	PW R & M EQUIPMENT	161,191	77,086	169,000	191,000	-	_	_	191,000	22,000	13.02%
1001-10-15105-0530-153563	PW ELECTRIC	15,328	7,961	20,800	20,800	_	_	_	20,800	-	0.00%
1001-10-15105-0530-153564	PW HEAT	16,575	4,881	18,046	16,191	_		_	16,191	(1,855)	-10.28%
1001-10-15105-0530-153579	PW VEHICLE FUEL	128,645	53,798	155,595	140,578	_		_	140,578	(15,017)	-9.65%
	TOTAL ROAD AND BUILDING:	1,298,338	453,879	1,671,130	1,827,192	(478,000)	_	_	1,349,192	(321,938)	-19.26%
			,0,0	_,:: _,100	,,	1 2,200)			_,,	(,-30)	
	TOTAL PUBLIC WORKS:	3,620,760	1,626,444	4,325,867	4,773,885	(741,000)	-	-	4,032,885	(292,982)	-6.77%

		23-24	24-25	24-25	25-26	25-26	25-26	25-26	25-26	2024-2025 TO	2025-2026
PW SOLID WASTE:	Dept 0600	<u>Actual</u>	YTD 12/31/24	Final Budget	Department	FS Adj	TC Adj	BOF Adj	Total Budget	<u>\$ CHG</u>	% CHG
1001-10-15105-0600-150005	PW SOL WASTE SALARY PT	8,160	3,309	15,910	16,579	-	-	-	16,579	669	4.20%
1001-10-15105-0600-151770	PW SOL WASTE LANDFILL OP	1,380	2,345	24,800	24,800	-	-	-	24,800	-	0.00%
1001-10-15105-0600-153563	PW SOL WASTE ELECTRIC	765	334	1,036	2,000	-	-	-	2,000	964	93.05%
	TOTAL SOLID WASTE:	10,306	5,988	41,746	43,379	-	-	-	43,379	1,633	3.91%
		23-24	24-25	24-25	25-26	25-26	25-26	25-26	25-26	2024-2025 TO	2025-2026
PW RECYCLING:	Dept 0610	<u>Actual</u>	YTD 12/31/24	Final Budget	Department	FS Adj	TC Adj	BOF Adj	Total Budget	<u>\$ CHG</u>	% CHG
1001-10-15105-0610-151780	PW RECYCLING HAZ WASTE DAY	14,995	6,866	16,500	16,500	-	-	-	16,500	-	0.00%
1001-10-15105-0610-151790	PW RECYCLING TRANSFER STATN	20,114	19,759	30,000	33,000	-	-	-	33,000	3,000	10.00%
1001-10-15105-0610-153075	PW RECYCLING CONTRACTED SVCS	406,277	183,887	475,655	457,535	-	-	-	457,535	(18,120)	-3.81%
	TOTAL RECYCLING:	441,386	210,512	522,155	507,035	-	-	-	507,035	(15,120)	-2.90%
	TOTAL SANITATION:	451,692	216,499	563,901	550,414	-	-	-	550,414	(13,487)	-2.39%
	TOTAL PUBLIC WORKS AND SANITATION:	4,072,452	1,842,943	4,889,768	5,324,299	(741,000)	-	-	4,583,299	(306,470)	-6.27%
BUDGET - PUBLIC WORKS & S.	ANITATION	23-24	24-25	24-25	25-26	25-26	25-26	25-26	25-26	2024-2025 TO	2025-2026
REVENUES:		<u>Actual</u>	YTD 12/31/24	Final Budget	Department	FS Adj	TC Adj	BOF Adj	Total Budget	<u>\$ CHG</u>	% CHG
1001-10-14003-140165	REFUSE PERMIT REVENUE	1,396	-	2,000	2,000	-	-	-	2,000	-	0.00%
	TOTAL PUBLIC WORKS REVENUE:	1,396	-	2,000	2,000	-	-	-	2,000	-	0.00%

SALARY DETAIL - PUBLIC WORK	<u>KS</u>	Budget	Budget							
PW ADMIN:	Dept 0500	24-25	<b>25-26</b>							
1001-10-15105-0500-150001	Director of Public Works-Administration	117,000	117,000							
	Longevity	350	350	_						
	Total Admin:	117,350	117,350							
1001-10-15105-0500-150003	Deputy Director of Public Works	97,366	100,287	*union contractual increase						
	Longevity	225	225							
	Town Engineer	121,708	125,359	*union contractual increase						
	Longevity	-	-							
	Engineering Inspector	64,164	64,164							
	Longevity	350	350							
	Office Operations Coordinator	49,612	56,684	*FY24 contractual step increase						
	Longevity	-	-							
	Paid Time Off Coverage	2,376	2,376	Hours/yr	Hrly Rate	\$ Amount	Hours/yr	Hrly Rate	\$ Amo	unt
	Total Other:	335,801	349,445	144 \$	16.50	\$ 2,376	144 \$	16.50	\$	2,376
1001-10-15105-0500-150005	PT-Clerical	16,731	16,731	1,014 \$	16.50	\$ 16,731	1,014 \$	16.50	\$	16,731
	Total Part Time:	16,731	16,731	-		•				
1001-10-15105-0500-150015	Overtime	3,144	3,144							
		3,144	3,144							
	Total Public Works Administration:	473,026	486,671	<del>-</del> -						

PW HIGHWAY/MAINTENANCE	· · · · · · · · · · · · · · · · · · ·	<u>24-25</u>	<u>25-26</u>	
1001-10-15105-0510-150001	General Foreman	89,958	92,657	
	Longevity	100	100	
	Total Administration:	90,058	92,757	
1001-10-15105-0510-150003	Crew Leaders - 2 people	135,497	135,497	
	Longevity	900	550	
	Maintainer I - 4 people	211,985	211,985	
	Longevity	850	950	
	Maintainer II - 10 people *	591,849	591,849	* 2 additional positions will be added in FY26 and will be covered by the Town Aid Road Grant
	Longevity	1,500	1,400	
	Maintainer III - 2 people	124,028	124,028	
	Longevity	300	100	
	Maintainer IV - 2 people	129,637	129,637	
	Longevity	-	325	
	Mechanics - 3 people	207,565	207,565	
	Longevity	1,250	1,250	
	Perfect Attendance Bonus	819	1,000	
	Differential	14,150	14,150	
	Total Highway/Maintainers:	1,420,330	1,420,285	•
1001-10-15105-0510-150005	PT Seasonal Maintainers	82,200	82,200	
		82,200	82,200	-
1001-10-15105-0510-150015	Overtime	46,100	46,100	
		46,100	46,100	
	Total Other:	1,548,630	1,548,585	<u>-</u>
	Total Other:	1,348,630	1,340,303	
	Total Public Works Maintenance:	1,638,688	1,641,342	•
	PW Maintenance Part Time Seasonal Workers  3 Seasonal staff for road maintenance  To be covered by Town Aid Road Fund and surcharge on alcohol containers < 50ml	\$ 18,242 \$ \$ (18,242) \$ \$ - \$	(19,009)	Hours/yr

	PW Maintenance Part Time Seasonal Workers  3 Seasonal staff for road maintenance To be covered by Town Aid Road Fund and surcharge on alcohol containers < 50ml	\$ 18,242 \$ \$ (18,242) \$ \$ - \$	19,009 Min Wage (19,009) Increase	Hours/yr         Hrly Rate         \$ Amount           24-25         24-25         24-25           1,080         \$ 15.69         \$ 16,945           Fica/MC         \$ 1,296           Total         \$ 18,242	Hours/yr         Hrly Rate         \$ Amount           25-26         25-26         25-26           1,080         \$ 16.35         \$ 17,658           Fica/MC         \$ 1,351           Total         \$ 19,009
PW SNOW REMOVAL: 1001-10-15105-0520-150015	<u>Dept 0520</u> Snow Removal OT Total Public Works Snow Removal:	160,000	5-26 160,000 160,000	Hours/yr Hrly Rate \$ Amount	Hours/yr Hrly Rate \$ Amount
PW SOLID WASTE: 1001-10-15105-0600-150005	<u>Dept 0600</u> PT-Landfill Attendant Total Public Works Solid Waste:	24-25 25 15,910 15,910	16,579 Min Wage 16,579 Increase	24-25 24-25 24-25 1,014 \$ 15.69 \$ 15,910	25-26 25-26 25-26 1,014 \$ 16.35 \$ 16,579
	Total Public Works : Headcount-FT Headcount-PT		,304,592 31 20		
	SALARY SUMMARY PW SALARY ADMIN	<u>24-25</u> <u>25</u>	5-26 117,350		
	PW SALARY ACMIN PW SALARIES PT PW OVERTIME	335,801	349,445 16,731 3,144		
	PW SALARY MAINT ADMIN		<b>486,671</b> 92,757		
	PW SALARY MAINT OTHER PW SALARY MAINT PT PW OVERTIME	1,420,330 1,4 82,200 46,100	,420,285 82,200 46,100		
	PW SALARY SNOW OT	160,000	<b>160,000</b>		
	PW SOL WASTE SALARY PT		16,579		
	TOTAL PW	2,287,624 2,3	,304,592		

#### **BUDGET - PUBLIC WORKS & SANITATION**

#### **EXPENDITURES:**

EXPENDITURES:							
PW ADMINISTRATION:	24-25	25-26	25-26	25-26	25-26	25-26	
1001-10-15105-0500-153385 PW OFFICE EXPENSE	Final Budget	Department	FS Adj	TC Adj	BOF Adj	Total Budget	Explanation
Office & Field Supplies / Equipment	1,000	1,000				1,000	
Seminar & Conference - Training	800	800				800	
Bid & Job advertising	1,500	3,000				3,000	CT Post cost increase
Engineering License Fee	300	300				300	
Professional Development/Certification Maint.	350	400				400	
Copies and Mailings	250	300				300	
Carlson Annual Maintenance	5,500	700				700	New software
Toner Cartridges	753	1,000				1,000	Updated proposal
	10,453	7,500	_	-	-	7,500	
	24-25	25-26	25-26	25-26	25-26	25-26	
1001-10-15105-0500-153390 P W OPERATING EXPENSE	Final Budget	Department	FS Adj	TC Adj	BOF Adj	Total Budget	Explanation
Repair & Calibration Equip, toilet paper and soap, T.P., paper towels & trash liners	1,100	1,300		-		1,300	Trend
First Aid Station supplies, dust masks, poison ivy cleaner, etc.	1,200	1,350				1,350	Trend
Leather Work Safety Gloves	800	1,000					Trend
	3,100	3,650	_	_	-	3,650	
	-,	2,022				5,222	
PW HIGHWAY/MAINTENANCE:	24-25	25-26	25-26	25-26	25-26	25-26	
1001-10-15105-0510-153075 PW HWY/MAINT CONTRACTED SVCS	Final Budget	Department	FS Adj	TC Adj	BOF Adj	Total Budget	Explanation
Catch Basin Cleaning-required by MS4 - 1,000ct annual	44,000	60,000					Cost Increase
Drainage Ditch/Swale Cleaning	2,200	2,200				2,200	Cost mercuse
Oil recycling & disposal	4,500	4,500				4,500	
Installation & Repair of Guide Rails- DOT Spec change	19,000	45,000				45,000	
Hydraulic Jetting of plugged drainage pipes	2,000	2,000				2,000	
Weed Control, materials & equipment transport	6,000	6,000					Stable Pricing
Detention basin cleaning	3,000	3,000				3,000	Stable Filelig
Utilize Town Aid Road	(51,000)	3,000	(93.000)			(93,000)	
Otilize Towii Ald Road	29,700	122,700	(93,000)			29,700	
	23,700	122,700	(33,000)			23,700	
	24-25	25-26	25-26	25-26	25-26	25-26	
1001-10-15105-0510-153390 PW HWY/MAINT OPERATING EXPENSE	Final Budget	Department	FS Adj	TC Adj	BOF Adj		Explanation
Highway & Parks Clothing Allowance & Boots(\$800 x 28) 24 guys, 3 new & (for General Foreman	4,725	22,400	r3 Auj	TC Auj	BOF Auj		Pending Union Negotiations
Uniforms for Mechanics	,						
	3,600	3,960					Anticipated increase
Highway & Parks Safety-Tee Shirts	2,100	2,600 900					Anticipated increase
Deputy Dir, Engineer, General Foreman & Inspector (225 x 4)	6,075 450						Pending Union Negotiations
Tool Allowance (3 x \$150)		450					Pending Union Negotiations
Pump out Oil Water Separator	4,800	5,000					Anticipated increase
PPE - ANSI Class III Reflective PPE	300	1,000					Anticipated increase
	22,050	36,310	-	-	-	36,310	
DW CNOW DEAGOVAL	24-25	25.25	25.25	25.26	25.25	25.26	
PW SNOW REMOVAL:		25-26	25-26	25-26	25-26	25-26	Forting to
1001-10-15105-0520-150015 PW SALARY SNOW OT	Final Budget	Department	FS Adj	TC Adj	BOF Adj	Total Budget	Explanation
Overtime - winter storms	160,000	160,000	-	-	-	160,000	
						-	
	160,000	160,000	-	-	-	160,000	
	24-25	25-26	25-26	25-26	25-26	25-26	l <u>.</u>
1001-10-15105-0520-153075 PW SNOW CONTRACTED SVCS	Final Budget	Department	FS Adj	TC Adj	BOF Adj		Explanation
Dirt Road Contractor							
	33,750	33,750					Multi year contract 2026
Industrial Park	21,870	33,750 21,870				21,870	Multi year contract 2026
			(7,000) <b>(7,000)</b>				Multi year contract 2026

	24-25	25-26	25-26	25-26	25-26	25-26	
1001-10-15105-0520-153390 PW SNOW OPERATING EXP	Final Budget	Department	FS Adj	TC Adj	BOF Adj	Total Budget	Explanation
Equipment & Replacement, tires, parts & repairs	54,000	54,000				54,000	
Highway Staff Meals (\$15/Meal for B,L,D X 26ct staff X 20 Storms)	1,000	23,400				23,400	Pending Union Negotiations
Truck Washing per Industrial Stormwater & MS4 Permit (20 vehicles @ \$115/EA X 5 washes)	13,200	13,200				13,200	
Road Salt 4500 T x \$75.00	251,100	337,500				337,500	DOT Pricing FY 25 \$71.18
Sand prior year(750 T x 26/T) - Dirt Roads	3,000	3,000				3,000	
Precision Weather Service	1,800	1,800				1,800	Stable Pricing
To be covered by Town Aid Road (if necessary)	(55,000)		(163,000)			(163,000)	
	269,100	432,900	(163,000)	-	-	269,900	
PW ROAD AND BUILDING:	24-25	25-26	25-26	25-26	25-26	25-26	
1001-10-15105-0530-151700 PW DRAINAGE IMPROVEMENT	Final Budget	Department	FS Adj	TC Adj	BOF Adj	Total Budget	Explanation
Pipe (2000lf @ \$12)	24,000	24,000	•	•	•	24,000	•
Catch Basin Top Replacement (15 @ \$650)	7,000	9,750				9,750	
Catch Basin R/R (35 @ \$475)	16,625	16,625				16,625	
Drainage Materials (block, cement, stone, rip rap, seed)	20,000	20,000				20,000	
	67,625	70,375	-	-	-	70,375	
	24-25	25-26	25-26	25-26	25-26	25-26	
1001-10-15105-0530-151720 P W HWY PAVING/MAINTENANCE	Final Budget	Department	FS Adj	TC Adj	BOF Adj	Total Budget	Explanation
	150,000	150,000	rs Auj	ic Auj	BOF Auj	150,000	Explanation
Crack Sealing - stable volume	323,000	323,000					
Paving - standard 2"	93,000					323,000 93,000	
Paving - shim/level	200,000	93,000 200,000				200,000	
Cold in Place Recycling (\$6.37/syd)	100,000	100,000				100,000	
Bituminous road surface sealing & patching (\$255/ton - approx. 1.6 miles)	,						
Dust Control for roads, bike path, const	35,000 57,000	35,000 57,000				35,000 57,000	
Asphalt Patch (600T)	•						
Process gravel for dirt roads (2,000 T x \$16/ton)	32,000	32,000				32,000	
Misc. Road maintenance. (tools, guide posts, etc)	5,000 5,000	5,000 5,000				5,000 5,000	
Screen Top Soil	5,000	5,000	(250,000)				
Utilize Town Aid Road	1,000,000	1,000,000	(350,000) ( <b>350,000</b> )	_		(350,000) <b>650,000</b>	_
	24-25	25-26	25-26	25-26	25-26	25-26	
1001-10-15105-0530-151740 PW TRAFFIC SIGNS & LINES	Final Budget	Department	FS Adj	TC Adj	BOF Adj	Total Budget	Explanation
Signs - Street sign posts (84ea @ \$26)	2,184	2,500				2,500	
Signs - Street sign blanks (60ea @ \$38.00)-Reflective blank	2,280	2,500				2,500	
Signs - Traffic sign posts (69ea @ \$26)	1,800	1,650				1,650	
Signs - Traffic sign blanks & faces (87ea @ \$40)	3,500	3,500				3,500	
Signs - Misc. signs, bolts, reflective papers, brightsides & repair of sign equipment	1,500	1,700				1,700	
Striping - Stopbars (7,600LF@\$0.75)	6,550	7,500					Anticipated Increase
Striping - School cross walks (2,500LF@\$1.25)	3,594	3,900					Anticipated Increase
Striping - School zones (6ea @ \$150)	900	900				900	
Striping - Parking stalls (150ea @ \$5.00)	860	860				860	
Striping - Handicap stalls (5ea @ \$100)	250	500				500	
Striping - 4 Turn Arrows and 120' of white centerline	400	400				400	
Striping - Yellow double center	27,000	40,000					DOT BID-Pricing Increase
Striping - White edge line	14,000	22,000				22,000	DOT BID-Pricing Increase
Utilize Town Aid Road	(12,000)		(35,000)			(35,000)	
	52,818	87,910	(35,000)	-	-	52,910	

		24-25	25-26	25-26	25-26	25-26	25-26	
1001-10-15105-0530-151750	PW STREET LIGHTS	Final Budget	Department	FS Adj	TC Adj	BOF Adj	Total Budget	Explanation
Street & Traffic Lights		16,000	20,000				20,000	Trend & Anticipated Increase
Roundabout Street Lighting (e	stimated costing)	1,500	2,200				2,200	Trend & Anticipated Increase
		17,500	22,200	-	-	-	22,200	
		24-25	25-26	25-26	25-26	25-26	25-26	
1001-10-15105-0530-153045	PW BUILDING MAINTENANCE	Final Budget	Department	FS Adj	TC Adj	BOF Adj	Total Budget	Explanation
Highway Maintenance Garage	=							
·	venter testing & Repair/Replacement	800	2,000				2,000	
Propane (1,723 gallons - include	des 63 gallons @ Landfill)	2,820	2,820				2,820	
Bottled water-Highway		1,500	1,600				1,600	
Bottled water-Parks Maintena		1,200	1,300				1,300	
Building maintenance & suppl		2,000	2,000				2,000	
General building maintenance		5,000	8,000				8,000	
Pest control		1,300	1,417					Contractor increase
- , -	Extinguisher testing/maintenance/replacement	1,400	1,500				1,500	
Vehicle lift & crane hoist inspe		500	675				675	
Septic Pump Out - Highway Ga	-	300	300				300	
	ct - Highway Garage - United Alarm Services	675	675				675	
Emergency Generator Maint C	, -	1,000	1,200				1,200	· ·
Trailer Mounted Emergency G	enerator	1,000	1,200				1,200	Multi year contract-2027
							-	
Highway Maintenance Office							- -	
Water Service & backflow pre	S	1,000	1,000				1,000	
Building Maintenance & Supp	lies	2,000	4,000				4,000	
Septic Tank Pumping		300	300				300	
-	ct-Highway Garage -United Alarm Services	451	451				451	
Highway Office Generator Ma	intenance	1,000	1,200				1,200	Multi year contract-2027
							-	
Maintenance Parks and Recre	<u>ation</u>						-	
Horticultural supplies		32,000	35,000				35,000	
							-	
		56,246	66,638	-	-	-	66,638	
1004 10 15105 0520 152145	DIAL FOLUDATAT	24-25	25-26	25-26	25-26	25-26	25-26	Fundamentan
1001-10-15105-0530-153145	PW EQUIPMENT	Final Budget	Department	FS Adj	TC Adj	BOF Adj	Total Budget	Explanation
Replace Tools and Equipment		12,000	12,000				12,000	Facilities and the date
Vehicle OBD - Programming &	Adapters Updates	12,000	5,000 <b>17,000</b>				17,000	Equipment Update
		12,000	17,000	-	-	-	17,000	
		24-25	25.26	25.26	25.26	25.20	25.26	
1001 10 15105 0520 152200	PW TREE WARD OPERATING EXP		25-26	25-26 FS Adj	25-26 TC Adj	25-26 BOF Adj	25-26	Evaluation
1001-10-15105-0530-153390		Final Budget	Department 175,000	rs Auj	ic Aaj	BUF AUJ	Total Budget	Explanation
Contracted tree removal, repl	5	100,000	175,000				175,000	
Street Pruning Needed - Cont		7,500	7,500				7,500	
	ection, evaluation & tree care management	12,000	12,000	(02,000)			12,000	
Utilize Town Aid Road		(18,000)	104 500	(93,000)			(93,000)	_
		101,500	194,500	(93,000)	-	-	101,500	

	24-25	25-26	25-26	25-26	25-26	25-26	
1001-10-15105-0530-153485 PW R & M EQUIPMENT	Final Budget	Department	FS Adj	TC Adj	BOF Adj	Total Budget	Explanation
Maintenance of Highway & DPW Fleet & Equipment	115,500	125,000				125,000	
Oils & Lubricants for fleet service & maintenance	11,000	11,500				11,500	
Tires, Rims and Valve Stems	33,000	35,000				35,000	
Grader Tires 6 ct Replacement		8,500				8,500	Deferred in 23/24
Repairs to inventory	9,500	11,000				11,000	
	169,000	191,000	-	-	-	191,000	
	24-25	25-26	25-26	25-26	25-26	25-26	
1001-10-15105-0530-153563 PW ELECTRIC	Final Budget	Department	FS Adj	TC Adj	BOF Adj	Total Budget	Explanation
Highway Maintenance Garage/Annex	16,228	16,228				16,228	Trend
Highway Office	4,572	4,572				4,572	Trend
	20,800	20,800	-	-	-	20,800	
	24-25	25-26	25-26	25-26	25-26	25-26	
1001-10-15105-0530-153564 PW HEAT	Final Budget	Department	FS Adj	TC Adj	BOF Adj	Total Budget	
Highway Garage #2 Heating Fuel - 3,500 gallons	10,527	9,445				9,445	Improved contract pricing
Highway Office #2 Heating Fuel - 2,500 gallons	7,519	6,746				6,746	Improved contract pricing
	18,046	16,191	-	-	-	16,191	
	24-25	25-26	25-26	25-26	25-26	25-26	
1001-10-15105-0530-153579 PW VEHICLE FUEL	Final Budget	Department	FS Adj	TC Adj	BOF Adj	Total Budget	
Diesel Fuel - 40,000 Gallons (Highway & Parks)	121,475	109,092				109,092	
Regular Gasoline 87 Octane - 11,800 Gallons (Highway & Parks)	34,120	31,486				31,486	Improved contract pricing
	155,595	140,578	-	-	-	140,578	
PW SOLID WASTE:	24-25	25-26	25-26	25-26	25-26	25-26	Forder office
1001-10-15105-0600-151770 PW SOL WASTE LANDFILL OP	Final Budget	Department	FS Adj	TC Adj	BOF Adj	Total Budget	
Restroom Rental	1,300	1,300					Stable Pricing
Annual state license fees (DEEP)	1,500	1,500				1,500	
Grind logs & brush Potable well collection & testing	20,000 2,000	20,000 2,000				20,000 2,000	
Potable well collection & testing	24,800	24,800				24,800	
	24,800	24,800	-	-	-	24,800	
	24-25	25-26	25-26	25-26	25-26	25-26	
1001-10-15105-0600-153563 PW SOL WASTE ELECTRIC	Final Budget	Department	FS Adj	TC Adj	BOF Adj	Total Budget	Explanation
Electricity - for Shed & AC	1,036	2,000	13 Auj	TC Auj	DOI AUJ		
Licentary for Silver & AC	1,036	2,000				2,000	INCW HVAC Equipment
	1,030	2,000	-	-	-	2,000	I

PW RECYCLING:	24-25	25-26	25-26	25-26	25-26	25-26	
1001-10-15105-0610-151780 PW RECYCLING HAZ WASTE DAY	Final Budget	Department	FS Adj	TC Adj	BOF Adj	Total Budget	Explanation
Household hazardous waste collection in partnership with Trumbull	16,500	16,500				16,500	Last year of 3 yr Contract
						-	
	16,500	16,500	-	-	-	16,500	
	24-25	25-26	25-26	25-26	25-26	25-26	
1001-10-15105-0610-151790 PW RECYCLING TRANSFER STATN	Final Budget	Department	FS Adj	TC Adj	BOF Adj	Total Budget	Explanation
Regional transfer station	30,000	33,000				33,000	TIP Fee Increase
	30,000	33,000	-	-	-	33,000	
	24-25	25-26	25-26	25-26	25-26	25-26	
1001-10-15105-0610-153075 PW RECYCLING CONTRACTED SVCS	Final Budget	Department	FS Adj	TC Adj	BOF Adj	Total Budget	Explanation
Mixed paper @ Town Hall (7 pickups)	2,625	2,758				2,758	Anticipated Increase
Tires pickup @ Garder Road Bulky Waste Landfill (7 pickups)	10,290	10,805				10,805	Anticipated Increase
Residential Recycling (\$3.16/mth x 12 mth x 7,201 units)	267,240	273,972				273,972	Includes .34 % growth
Recycling Tonnage - Disposal Fee @ \$115/Ton X 1,700 ton avg	195,500	170,000				170,000	Used \$100/Ton & remaining \$25,500 up to
	475,655	457,535	-	-	-	457,535	
BUDGET - PUBLIC WORKS & SANITATION							
REVENUES:	24-25	25-26	25-26	25-26	25-26	25-26	
1001-10-14003-140165 REFUSE PERMITS REVENUE	Final Budget	Department	FS Adj	TC Adj	BOF Adj	Total Budget	Explanation
Hauler Permits	2,000	2,000		•		2,000	
						-	
	2,000	2,000	-	-	-	2,000	

# HEALTH DEPARTMENT

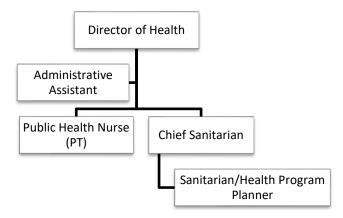
The Monroe Health Department is committed to providing exceptional professional service to our community to improve the quality of life through the promotion of health, prevention of disease and injury, and fostering a healthy environment.

The Monroe Health Department is committed to providing exceptional professional service to our community to improve the quality of life through the promotion of health, prevention of disease and injury, and fostering a healthy environment.

### **PRIMARY PROGRAMS & SERVICES**

- Environmental Health: Promotion of community health and well-being by fostering a safe and healthful environment through the enforcement of the Connecticut Public Health Code. Inspections in facilities such as restaurants and salons, conduct soil testing and review plans for subsurface sewage disposal systems, and investigate complaints.
- Community Health: Monitor, investigate, and respond to reports of disease in our community. Provide outreach and education to the public, schools, businesses, and act as a resource for public health information.
- Emergency Preparedness: Collaboration with our regional Healthcare Coalition to develop plans to prepare for and respond to urgent situations such as disease outbreaks or other public health emergencies.

## **ORGANIZATION CHART**



## **PERFORMANCE METRICS**

	FY 22	FY 23	FY 24
Food Service Pre-operational, routine and reinspections	105	130	248
Temporary Food and Farmers' Market Applications	58	43	59
Public Pools Routine and Reinspections	9	8	8
Cosmetology Routine and Reinspections	2	43	62
Soil Testing # Lots Commercial and Residential	72	79	76
Permits to Construct Commercial and Residential	79	63	82
B100a / Addition Reviews	73	80	174
Well Permits	11	14	12
New Complaint Investigations	17	24	25
Rabies Case Investigations	2	0	0

COMMUNITY HEALTH PROGRAMS	FY 22	FY 23	FY 24
Child Vaccinations	0	2	51
Child Lead Case Management	0	0	1
Blood Pressure Screenings	0	15	24
Diabetes Screenings	0	13	12
Community Presentations and Information Booths	4	5	4
Food-borne Alert Interviews	0	0	2
Flu Clinics	2	2	2
Ticks sent for Testing	0	10	45
Lake Samples	0	14	21

## **SIGNIFICANT ACCOMPLISHMENTS**

- Began online licensing of Food Service Establishments
- Completed uploading all Permit to Discharges to the Monroe GIS, completing the online public access to health department records
- Revised the Public Health Emergency Response Plan and Appendices

# **GOALS & OBJECTIVES**

- Expand online licensing and permitting
- Promote and expand the Steady Steps program with Monroe EMS and the Monroe Senior Center
- Continue to reach out to the community and provide Health Education on current public health topics

# **BUDGET HIGHLIGHTS**

• Salary line increase per union contract.

BUDGET - HEALTH DEPT		23-24	24-25	24-25	25-26	25-26	25-26	25-26	25-26	2024-2025 TO	O 2025-2026
EXPENDITURES:	Dept 0700 / FUND 1619	<u>Actual</u>	YTD 12/31/24	Final Budget	<u>Department</u>	FS Adj	TC Adj	BOF Adj	Total Budget	<u>\$ CHG</u>	% CHG
1001-10-15109-0700-150001	HEALTH SALARY ADMIN	111,569	57,435	115,000	115,000	-	-	-	115,000	-	0.00%
1001-10-15109-0700-150003	HEALTH SALARY OTHER	130,006	93,324	202,610	191,054	-	-	-	191,054	(11,556)	-5.70%
1001-10-15109-0700-150005	HEALTH SALARY PT	18,473	10,287	22,031	22,692	-	-	-	22,692	661	3.00%
1001-10-15109-0700-150600	HEALTH EDUCATION	165	120	500	500	-	-	-	500	-	0.00%
1001-10-15109-0700-153065	HEALTH CONSULTANT FEES	-	2,700	3,200	-	-	-	-	-	(3,200)	-100.00%
1001-10-15109-0700-153385	HEALTH OFFICE EXPENSE	995	228	1,800	1,800	-	-	-	1,800	-	0.00%
1001-10-15109-0700-153390	HEALTH OPERATING EXPENSE	5,199	1,210	3,050	3,050	-	-	-	3,050	-	0.00%
1001-10-15109-0700-153579	HEALTH VEHICLE FUEL	910	371	1,069	977	-	-	-	977	(92)	-8.61%
1001-10-15109-0700-153580	HEALTH VEHICLE EXPENSE	1,098	943	740	740	-	-	-	740	-	0.00%
	TOTAL HEALTH DEPARTMENT EXPENDITURES:	268,414	166,617	350,000	335,814	-	-	-	335,814	(14,187)	-4.05%
		23-24	24-25	24-25	25-26	25-26	25-26	25-26	25-26	2024-2025 TO	O 2025-2026
REVENUES:		<u>Actual</u>	YTD 12/31/24	Final Budget	<u>Department</u>	FS Adj	TC Adj	BOF Adj	Total Budget	<u>\$ CHG</u>	% CHG
1001-10-14003-140190	HEALTH DEPARTMENT FEE REVENUE	81,455	29,907	83,415	82,480	-	-	-	82,480	(935)	-1.12%
	TOTAL HEALTH DEPARTMENT REVENUE:	81,455	29,907	83,415	82,480	-	-	-	82,480	(935)	-1.12%

SALARY DETAIL - HEALTH DEP	Ī	Budget	Budget	
	<u>Dept 0440</u>	<u>24-25</u>	<u>25-26</u>	
1001-10-15109-0700-150001	Health Director	115,000	115,000	
	Longevity		-	_
	Total Administration:	115,000	115,000	
1001-10-15109-0700-150003	Chief Sanitarian	83,608	86,116	*union contractual increase
	Longevity	-	-	
	Sanitarian/Health Program Planner	71,423	64,164	new hire
	Longevity		-	
	Admin Assistant	47,479	40,774	
	Longevity	100	-	
	Total Other:	202,610	191,054	Hours/yr Hrly Rate \$ Amount Hours/yr Hrly Rate \$ Amount
				<u>24-25</u> <u>24-25</u> <u>25-26</u> <u>25-26</u> <u>25-26</u>
1001-10-15109-0700-150005	PT-Nurse	22,031	22,692	new hire 440.63 \$ 50.00 \$ 22,032 440.63 \$ 51.50 \$ 22,692
	PT-Health Inspector-per diem	-	-	·
	Total PT:	22,031	22,692	
	Total Health Department:	339,641	328,747	_
	Headcount-FT	4	4	
	Headcount-PT	1	1	
	SALARY SUMMARY	24-25	25-26	
	HEALTH DEPT SALARY ADMIN	115,000	115,000	
	HEALTH DEPT SALARY OTHER	202,610	191,054	
	HEALTH DEPT SALARY PT	22,031	22,692	
		339,641	328,747	

BUDGET - HEALTH DEPT							
EXPENDITURES:	24-25	25-26	25-26	25-26	25-26	25-26	
1001-10-15109-0700-150600 HEALTH EDUCATION	Final Budget	Department	FS Adj	TC Adj	BOF Adj	Total Budget	Explanation
Professional conferences & subcriptions	500	500				500	
						-	
	500	500	-	-	-	500	
	24-25	25-26	25-26	25-26	25-26	25-26	
1001-10-15109-0700-153065 HEALTH CONSULTANT		Department	FS Adj	TC Adj	BOF Adj	Total Budget	
Public health 2 presenters (\$300)	3,200					-	CHA every 3 year expense ~\$3,200.
						-	Monroe's next per capita portion of regional assessment due in 2027
	3,200	_		_			regional assessment due in 2027
	,	-	-	-	_	-	
	24-25	25-26	25-26	25-26	25-26	25-26	
1001-10-15109-0700-153385 HEALTH OFFICE EXPENS		Department	FS Adj	TC Adj	BOF Adj	Total Budget	Explanation
Office supplies, forms, paper	500	500				500	
Sheriff services	300	300				300	
Postage	300	300				300	
Toner Cartridges	700 <b>1,800</b>	700 <b>1,800</b>				700 <b>1,800</b>	
	,				_		
	24-25	25-26	25-26	25-26	25-26	25-26	
1001-10-15109-0700-153390 HEALTH OPERATING EX		Department	FS Adj	TC Adj	BOF Adj	Total Budget	Explanation
Department memberships/subscriptions:	500	500				500	
CADH, CEHA, NACCHO, CPHA		2.050				-	
Community Health supplies/materials/equipment/Ep	pi Pens 2,050	2,050				2,050	Increased cost associated with Child Vaccine Program, Epi Pen
Emergency Preparedness supplies	300	300				300	cost increase and disposal of sharps
Mileage	200						
						200	
		200 <b>3.050</b>	_	_	_	200 <b>3.050</b>	
	3,050	3,050				3,050	
•	3,050 24-25	3,050 25-26	25-26	25-26	25-26	3,050 25-26	Education
1001-10-15109-0700-153579 HEALTH VEHICLE FUEL	3,050 24-25 Final Budget	3,050 25-26 Department				3,050 25-26 Total Budget	
•	3,050 24-25 Final Budget 1,069	3,050 25-26 Department	25-26 FS Adj	25-26 TC Adj	25-26 BOF Adj	3,050 25-26 Total Budget 977	•
1001-10-15109-0700-153579 HEALTH VEHICLE FUEL	3,050 24-25 Final Budget 1,069 1,069	3,050 25-26 Department 977 977	25-26 FS Adj -	25-26 TC Adj -	25-26 BOF Adj	3,050 25-26 Total Budget	
1001-10-15109-0700-153579 HEALTH VEHICLE FUEL Fuel for 2 Health Department vehicles	3,050 24-25 Final Budget 1,069 1,069 24-25	3,050 25-26 Department 977 977 25-26	25-26 FS Adj - 25-26	25-26 TC Adj	25-26 BOF Adj	3,050 25-26 Total Budget 977 977 25-26	Trend-Chris's number
1001-10-15109-0700-153579 HEALTH VEHICLE FUEL Fuel for 2 Health Department vehicles  1001-10-15109-0700-153580 HEALTH VEHICLE EXPEN	3,050 24-25 Final Budget 1,069 1,069 24-25 NSE Final Budget	3,050 25-26 Department 977 977 25-26 Department	25-26 FS Adj -	25-26 TC Adj -	25-26 BOF Adj	3,050 25-26 Total Budget 977 977 25-26 Total Budget	Trend-Chris's number
1001-10-15109-0700-153579 HEALTH VEHICLE FUEL Fuel for 2 Health Department vehicles	3,050  24-25 Final Budget  1,069 1,069 24-25 VSE Final Budget 740	3,050 25-26 Department 977 977 25-26 Department 740	25-26 FS Adj - 25-26 FS Adj	25-26 TC Adj - 25-26 TC Adj	25-26 BOF Adj - 25-26 BOF Adj	3,050 25-26 Total Budget 977 977 25-26 Total Budget 740	Trend-Chris's number
1001-10-15109-0700-153579 HEALTH VEHICLE FUEL Fuel for 2 Health Department vehicles  1001-10-15109-0700-153580 HEALTH VEHICLE EXPEN	3,050 24-25 Final Budget 1,069 1,069 24-25 NSE Final Budget	3,050 25-26 Department 977 977 25-26 Department	25-26 FS Adj - 25-26	25-26 TC Adj	25-26 BOF Adj	3,050 25-26 Total Budget 977 977 25-26 Total Budget	Trend-Chris's number
1001-10-15109-0700-153579 HEALTH VEHICLE FUEL Fuel for 2 Health Department vehicles  1001-10-15109-0700-153580 HEALTH VEHICLE EXPEN	3,050  24-25 Final Budget  1,069 1,069 24-25 VSE Final Budget 740	3,050 25-26 Department 977 977 25-26 Department 740	25-26 FS Adj - 25-26 FS Adj	25-26 TC Adj - 25-26 TC Adj	25-26 BOF Adj - 25-26 BOF Adj	3,050 25-26 Total Budget 977 977 25-26 Total Budget 740	Trend-Chris's number
1001-10-15109-0700-153579 HEALTH VEHICLE FUEL Fuel for 2 Health Department vehicles  1001-10-15109-0700-153580 HEALTH VEHICLE EXPEN Repairs for 2 Health Department vehicles  BUDGET - HEALTH DEPT REVENUES:	3,050 24-25 Final Budget 1,069 1,069 24-25 NSE Final Budget 740 740	3,050 25-26 Department 977 977 25-26 Department 740 740	25-26 FS Adj 25-26 FS Adj	25-26 TC Adj 25-26 TC Adj	25-26 BOF Adj - 25-26 BOF Adj	3,050 25-26 Total Budget 977 977 25-26 Total Budget 740 740	Trend-Chris's number  Explanation
1001-10-15109-0700-153579 HEALTH VEHICLE FUEL Fuel for 2 Health Department vehicles  1001-10-15109-0700-153580 HEALTH VEHICLE EXPEN Repairs for 2 Health Department vehicles  BUDGET - HEALTH DEPT REVENUES: 1001-10-14003-140190 HEALTH DEPARTMENT	3,050  24-25 Final Budget  1,069 1,069 24-25 Final Budget  740 740  24-25 FEE REVENUE Final Budget	3,050 25-26 Department 977 977 25-26 Department 740 740 25-26 Department	25-26 FS Adj - 25-26 FS Adj	25-26 TC Adj 	25-26 BOF Adj - 25-26 BOF Adj	3,050 25-26 Total Budget 977 977 25-26 Total Budget 740 25-26 Total Budget	Trend-Chris's number  Explanation
1001-10-15109-0700-153579 HEALTH VEHICLE FUEL Fuel for 2 Health Department vehicles  1001-10-15109-0700-153580 HEALTH VEHICLE EXPEN Repairs for 2 Health Department vehicles  BUDGET - HEALTH DEPT REVENUES: 1001-10-14003-140190 HEALTH DEPARTMENT Food License	3,050  24-25 Final Budget  1,069 1,069 24-25 NSE Final Budget  740 740  24-25 FEE REVENUE Final Budget  28,260	3,050 25-26 Department 977 977 25-26 Department 740 740 25-26 Department 28,285	25-26 FS Adj 25-26 FS Adj	25-26 TC Adj 25-26 TC Adj	25-26 BOF Adj - 25-26 BOF Adj	3,050 25-26 Total Budget 977 977 25-26 Total Budget 740 740 25-26 Total Budget	Trend-Chris's number  Explanation
1001-10-15109-0700-153579 HEALTH VEHICLE FUEL Fuel for 2 Health Department vehicles  1001-10-15109-0700-153580 HEALTH VEHICLE EXPENT Repairs for 2 Health Department vehicles  BUDGET - HEALTH DEPT REVENUES: 1001-10-14003-140190 HEALTH DEPARTMENT Food License Food Reinspection	3,050  24-25 Final Budget  1,069 1,069 24-25 NSE Final Budget 740 740  24-25 FEE REVENUE Final Budget 28,260 500	3,050 25-26 Department 977 977 25-26 Department 740 740 25-26 Department 28,285 300	25-26 FS Adj 25-26 FS Adj	25-26 TC Adj 25-26 TC Adj	25-26 BOF Adj - 25-26 BOF Adj	3,050 25-26 Total Budget 977 977 25-26 Total Budget 740 740 25-26 Total Budget 28,285 300	Trend-Chris's number  Explanation
1001-10-15109-0700-153579 HEALTH VEHICLE FUEL Fuel for 2 Health Department vehicles  1001-10-15109-0700-153580 HEALTH VEHICLE EXPENT Repairs for 2 Health Department vehicles  BUDGET - HEALTH DEPT REVENUES: 1001-10-14003-140190 HEALTH DEPARTMENT Food License Food Reinspection Food Plan Review	3,050  24-25 Final Budget  1,069 1,069 24-25 Final Budget  740 740  24-25 FEE REVENUE Final Budget  28,260 500 2,200	3,050 25-26 Department 977 977 25-26 Department 740 25-26 Department 28,285 300 2,000	25-26 FS Adj 25-26 FS Adj	25-26 TC Adj 25-26 TC Adj	25-26 BOF Adj - 25-26 BOF Adj	3,050 25-26 Total Budget 977 25-26 Total Budget 740 740 25-26 Total Budget 28,285 300 2,000	Trend-Chris's number  Explanation
1001-10-15109-0700-153579 HEALTH VEHICLE FUEL Fuel for 2 Health Department vehicles  1001-10-15109-0700-153580 HEALTH VEHICLE EXPENT Repairs for 2 Health Department vehicles  BUDGET - HEALTH DEPT REVENUES: 1001-10-14003-140190 HEALTH DEPARTMENT FOOD License Food Reinspection Food Plan Review Temporary Food Permits	3,050  24-25 Final Budget  1,069 1,069 24-25 Final Budget  740 740  24-25 FEE REVENUE Final Budget  28,260 500 2,200 3,100	3,050 25-26 Department 977 977 25-26 Department 740 740 25-26 Department 28,285 300 2,000 3,500	25-26 FS Adj 25-26 FS Adj	25-26 TC Adj 25-26 TC Adj	25-26 BOF Adj - 25-26 BOF Adj	3,050 25-26 Total Budget 977 977 25-26 Total Budget 740 740 25-26 Total Budget 28,285 300 2,000 3,500	Trend-Chris's number  Explanation
1001-10-15109-0700-153579 HEALTH VEHICLE FUEL Fuel for 2 Health Department vehicles  1001-10-15109-0700-153580 HEALTH VEHICLE EXPENT Repairs for 2 Health Department vehicles  BUDGET - HEALTH DEPT REVENUES: 1001-10-14003-140190 HEALTH DEPARTMENT FOOD License Food Reinspection Food Permits Salon Licenses	3,050  24-25 Final Budget  1,069 1,069 24-25 Final Budget  740  740  24-25 FEE REVENUE Final Budget  28,260 5,000 2,200 3,100 7,930	3,050 25-26 Department 977 25-26 Department 740 740 25-26 Department 28,285 300 2,000 3,500 7,345	25-26 FS Adj 25-26 FS Adj	25-26 TC Adj 25-26 TC Adj	25-26 BOF Adj - 25-26 BOF Adj	3,050 25-26 Total Budget 977 25-26 Total Budget 740 25-26 Total Budget 28,285 3,000 2,000 3,500 7,345	Trend-Chris's number  Explanation
1001-10-15109-0700-153579 HEALTH VEHICLE FUEL Fuel for 2 Health Department vehicles  1001-10-15109-0700-153580 HEALTH VEHICLE EXPENT Repairs for 2 Health Department vehicles  BUDGET - HEALTH DEPT REVENUES: 1001-10-14003-140190 HEALTH DEPARTMENT FOOD License Food Reinspection Food Plan Review Temporary Food Permits	3,050 24-25 Final Budget 1,069 1,069 24-25 Final Budget 740 740  24-25 FEE REVENUE Final Budget 28,260 500 2,200 3,100 7,930 1,000	3,050 25-26 Department 977 977 25-26 Department 740 25-26 Department 28,285 300 2,000 3,500 7,345 900	25-26 FS Adj 25-26 FS Adj	25-26 TC Adj 25-26 TC Adj	25-26 BOF Adj - 25-26 BOF Adj	3,050 25-26 Total Budget 977 977 25-26 Total Budget 740 25-26 Total Budget 28,285 300 2,000 3,500 7,345 900	Trend-Chris's number  Explanation
1001-10-15109-0700-153579 HEALTH VEHICLE FUEL Fuel for 2 Health Department vehicles  1001-10-15109-0700-153580 HEALTH VEHICLE EXPEN Repairs for 2 Health Department vehicles  BUDGET - HEALTH DEPT REVENUES: 1001-10-14003-140190 HEALTH DEPARTMENT Food License Food Reinspection Food Plan Review Temporary Food Permits Salon Licenses Salon Plan Reviews	3,050  24-25 Final Budget  1,069 1,069 24-25 Final Budget  740  740  24-25 FEE REVENUE Final Budget  28,260 5,000 2,200 3,100 7,930	3,050 25-26 Department 977 25-26 Department 740 740 25-26 Department 28,285 300 2,000 3,500 7,345	25-26 FS Adj 25-26 FS Adj	25-26 TC Adj 25-26 TC Adj	25-26 BOF Adj - 25-26 BOF Adj	3,050 25-26 Total Budget 977 25-26 Total Budget 740 25-26 Total Budget 28,285 3,000 2,000 3,500 7,345	Trend-Chris's number  Explanation
1001-10-15109-0700-153579 HEALTH VEHICLE FUEL Fuel for 2 Health Department vehicles  1001-10-15109-0700-153580 HEALTH VEHICLE EXPENT Repairs for 2 Health Department vehicles  BUDGET - HEALTH DEPT REVENUES: 1001-10-14003-140190 HEALTH DEPARTMENT Food License Food Reinspection Food Plan Review Temporary Food Permits Salon Licenses Salon Plan Reviews Well Permits	3,050  24-25 Final Budget  1,069 1,069 24-25 Final Budget  740 740  24-25 FEE REVENUE Final Budget  28,260 500 2,200 3,100 7,930 1,000 2,300	3,050 25-26 Department 977 25-26 Department 740 740 25-26 Department 28,285 300 2,000 3,500 7,345 900 2,200	25-26 FS Adj 25-26 FS Adj	25-26 TC Adj 25-26 TC Adj	25-26 BOF Adj - 25-26 BOF Adj	3,050 25-26 Total Budget 977 25-26 Total Budget 740 25-26 Total Budget 28,285 300 2,000 3,500 7,345 900 2,200	Trend-Chris's number  Explanation
1001-10-15109-0700-153579 HEALTH VEHICLE FUEL Fuel for 2 Health Department vehicles  1001-10-15109-0700-153580 HEALTH VEHICLE EXPEN Repairs for 2 Health Department vehicles  BUDGET - HEALTH DEPT REVENUES: 1001-10-14003-140190 HEALTH DEPARTMENT Food License Food Reinspection Food Plan Review Temporary Food Permits Salon Licenses Salon Plan Reviews Well Permits Pools	3,050  24-25 Final Budget  1,069 1,069 24-25 Final Budget  740 740  24-25 FEE REVENUE  28,260 500 2,200 3,100 7,930 1,000 2,300 900	3,050 25-26 Department 977 25-26 Department 740 740 25-26 Department 28,285 300 2,000 3,500 7,345 900 2,200 900	25-26 FS Adj 25-26 FS Adj	25-26 TC Adj 25-26 TC Adj	25-26 BOF Adj - 25-26 BOF Adj	3,050 25-26 Total Budget 977 25-26 Total Budget 740 740  25-26 Total Budget 28,285 300 2,000 3,500 3,500 7,345 900 2,200 900	Trend-Chris's number  Explanation
1001-10-15109-0700-153579 HEALTH VEHICLE FUEL Fuel for 2 Health Department vehicles  1001-10-15109-0700-153580 HEALTH VEHICLE EXPENT Repairs for 2 Health Department vehicles  BUDGET - HEALTH DEPT REVENUES: 1001-10-14003-140190 HEALTH DEPARTMENT Food License Food Reinspection Food Plan Review Temporary Food Permits Salon Licenses Salon Plan Reviews Well Permits Pools Daycare Inspections	3,050  24-25 Final Budget  1,069 1,069 24-25 Final Budget  740 740  24-25 FEE REVENUE  28,260 500 2,200 3,100 7,930 1,000 2,300 900 500	3,050 25-26 Department 977 977 25-26 Department 740 740 25-26 Department 28,285 300 2,000 3,500 7,345 900 2,200 900 500	25-26 FS Adj 25-26 FS Adj	25-26 TC Adj 25-26 TC Adj	25-26 BOF Adj - 25-26 BOF Adj	3,050 25-26 Total Budget 977 25-26 Total Budget 740 25-26 Total Budget 28,285 300 2,000 3,500 7,345 900 2,200 900 500	Trend-Chris's number  Explanation
1001-10-15109-0700-153579 HEALTH VEHICLE FUEL Fuel for 2 Health Department vehicles  1001-10-15109-0700-153580 HEALTH VEHICLE EXPENT Repairs for 2 Health Department vehicles  BUDGET - HEALTH DEPT REVENUES: 1001-10-14003-140190 HEALTH DEPARTMENT FOOD License Food Reinspection Food Plan Review Temporary Food Permits Salon Licenses Salon Plan Reviews Well Permits Pools Daycare Inspections Soil Testing	3,050  24-25 Final Budget  1,069  1,069  24-25 Final Budget  740  740  24-25 FEE REVENUE  24-25 Final Budget  28,260 500 2,200 3,100 7,930 1,000 2,300 900 900 500 12,700	3,050 25-26 Department 977 25-26 Department 740 740 25-26 Department 28,285 300 2,000 3,500 7,345 900 2,200 900 500 12,700	25-26 FS Adj 25-26 FS Adj	25-26 TC Adj 25-26 TC Adj	25-26 BOF Adj - 25-26 BOF Adj	3,050 25-26 Total Budget 977 25-26 Total Budget 740 740 25-26 Total Budget 28,285 300 2,000 3,500 7,345 900 2,200 900 900 500 12,700	Trend-Chris's number  Explanation
1001-10-15109-0700-153579 HEALTH VEHICLE FUEL Fuel for 2 Health Department vehicles  1001-10-15109-0700-153580 HEALTH VEHICLE EXPENT Repairs for 2 Health Department vehicles  BUDGET - HEALTH DEPT REVENUES: 1001-10-14003-140190 HEALTH DEPARTMENT FOOD License Food Reinspection Food Plan Review Temporary Food Permits Salon Licenses Salon Plan Reviews Well Permits Pools Daycare Inspections Soil Testing B100a Septic Plan Reviews Septic Permits	3,050  24-25 Final Budget  1,069 1,069 24-25 Final Budget  740 740  24-25 FEE REVENUE Final Budget  28,260 500 2,200 3,100 7,930 1,000 2,300 900 500 12,700 6,500 6,800 9,800	3,050 25-26 Department 977 25-26 Department 740 25-26 Department 28,285 300 2,000 3,500 7,345 900 2,200 900 500 12,700 6,000 6,800 9,600	25-26 FS Adj 25-26 FS Adj	25-26 TC Adj 25-26 TC Adj	25-26 BOF Adj - 25-26 BOF Adj	3,050 25-26 Total Budget 977 977 25-26 Total Budget 740 25-26 Total Budget 28,285 300 2,000 3,500 7,345 900 2,200 900 500 12,700 6,800 9,600	Trend-Chris's number  Explanation
1001-10-15109-0700-153579 HEALTH VEHICLE FUEL Fuel for 2 Health Department vehicles  1001-10-15109-0700-153580 HEALTH VEHICLE EXPENT Repairs for 2 Health Department vehicles  BUDGET - HEALTH DEPT REVENUES: 1001-10-14003-140190 HEALTH DEPARTMENT FOOD License Food Reinspection Food Plan Review Temporary Food Permits Salon Licenses Salon Plan Reviews Well Permits Pools Daycare Inspections Soil Testing B100a Septic Plan Reviews	3,050  24-25 Final Budget  1,069 1,069 24-25 SSE Final Budget  740 740  24-25 FEE REVENUE Final Budget  28,260 500 2,200 3,100 7,930 1,000 2,300 900 500 12,700 6,500 6,800	3,050 25-26 Department 977 25-26 Department 740 25-26 Department 28,285 300 2,000 3,500 7,345 900 2,200 900 12,700 6,000 6,800	25-26 FS Adj 25-26 FS Adj	25-26 TC Adj 25-26 TC Adj	25-26 BOF Adj - 25-26 BOF Adj	3,050 25-26 Total Budget 977 25-26 Total Budget 740 25-26 Total Budget 28,285 300 2,000 3,500 7,345 900 2,200 900 500 12,700 6,800 9,600 1,450	Trend-Chris's number  Explanation
1001-10-15109-0700-153579 HEALTH VEHICLE FUEL Fuel for 2 Health Department vehicles  1001-10-15109-0700-153580 HEALTH VEHICLE EXPENT Repairs for 2 Health Department vehicles  BUDGET - HEALTH DEPT REVENUES: 1001-10-14003-140190 HEALTH DEPARTMENT Food License Food Reinspection Food Plan Review Temporary Food Permits Salon Licenses Salon Plan Reviews Well Permits Pools Daycare Inspections Soil Testing B100a Septic Plan Reviews Septic Permits	3,050  24-25 Final Budget  1,069 1,069 24-25 Final Budget  740 740  24-25 FEE REVENUE Final Budget  28,260 500 2,200 3,100 7,930 1,000 2,300 900 500 12,700 6,500 6,800 9,800	3,050 25-26 Department 977 25-26 Department 740 25-26 Department 28,285 300 2,000 3,500 7,345 900 2,200 900 500 12,700 6,000 6,800 9,600	25-26 FS Adj 25-26 FS Adj	25-26 TC Adj 25-26 TC Adj	25-26 BOF Adj - 25-26 BOF Adj	3,050 25-26 Total Budget 977 977 25-26 Total Budget 740 25-26 Total Budget 28,285 300 2,000 3,500 7,345 900 2,200 900 500 12,700 6,800 9,600	Trend-Chris's number  Explanation

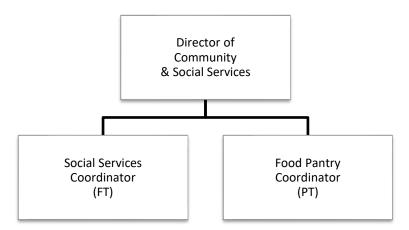
# COMMUNITIY & SOCIAL SERVICES – SOCIAL SERVICES

The mission of Social Services is to maintain and improve quality of life, while promoting independence through resources, referrals and assistance to all residents of Monroe.

#### **PRIMARY PROGRAMS & SERVICES**

- Provide services and meet the needs of Monroe residents with dignity and respect in a timely manner as demand for services increases.
- Provide information and referrals to Monroe families.
- Provide residents who are struggling financially with nutritious food and support.
- Provide individual and family consultations, assessments and referrals for mental health needs.
- Coordinate the Back to School Buddies and Holiday Giving Tree programs.
- Assist residents with applications for various assistance programs, such as Energy Assistance, the Supplemental Nutrition Assistance Program, New Start and Husky.
- Administer the Project Warmth program, which provides qualified residents assistance with their energy needs when other programs have been exhausted.
- Administer the Social Service Exchange Fund that assists qualified residents in crisis situations.
- Coordinate Monroe's statutory responsibilities during eviction proceedings.

## **ORGANIZATION CHART**



## **PERFORMANCE METRICS**

## FOOD PANTRY

<u>Year</u>	<u>Families</u>	<u>Adults</u>	<u>Children</u>	<u>Seniors</u>	Total Meals	Total Pounds
2022	149	183	128	96	84,735	97,337
2023	135	144	119	85	63,838	76,605
2024	85	103	57	44	46,171	36,559

## • INFORMATION, REFERRALS, & ASSISTANCE

<u>Service</u>	<u>#</u>	Contact	t <u>s</u>	<u>Description</u>
	2022	2023	2024	
Energy	603	580	561	Federal & State Funding, Operation Fuel, Project Warmth, Utility Hardship & New Start
Nutrition	122	180	103	SNAP – Food Stamps, Meals on Wheels, Food Pantry & Farmer's Market Coupons
Medicaid	19	22	25	Claims & Applications
Insurance	26	13	16	Information, Special Needs Plan, Medicare Advantage Plan, Medigap, Part D & Claims
Housing	66	82	41	Low Income, Skilled Nursing & Assisted Living
Financial	1	11	9	Taxes, Renter's Rebate, Bill Assistance, Social Security
Legal	12	4	6	Conservator/Power of Attorney, Protective Services, Attorney, Wills/Trusts
Transportation	6	1	1	Disabled Rides, Bridgeport Transit, Private & Volunteer
Support	238	294	339	Case Management
In-Home	90	85	54	Home Visits
Clinical Services	205	71	79	Individual and Family Cases
Totals	1,243	1,254	1,142	

New Contacts	97	76	82	New to Social Services
men comacio	<i>J</i> ,	, 0	02	The transfer of the contract o

## SPECIAL PROGRAMS

Holiday Giving Tree	2022	2023	2024
<b>Total Number of Gifts</b>	884	970	884
Families	126	135	122
Adults	359	302	301
Children	151	185	150

School Supplies	2022	2023	2024
Families	87	90	80
Students	147	156	141

#### SIGNIFICANT ACCOMPLISHMENTS

- Social Services Coordinator position changed from Part Time to Full Time.
- Received Community Impact Grant for pantry renovations: new ramp; removed bathtub installed shelving; new floor in entry area.
- Provided Thanksgiving meals to 7 homebound seniors and 2 families in need with generous donations from community members and businesses.
- Increase in public awareness of pantry tours for various groups (school, scouts).
- Applied and received \$23,250.00 for Project Warmth through the Neighborhood Assistance Act (NAA) Tax Credit Program.
- Collaborate with Social Workers in the school system regarding assistance with school supplies, giving tree, food pantry, state programs and support services for families.
- Collaborate with civic organizations Lions Club, Rotary Club and Masons to assist families in the community.

#### **GOALS & OBJECTIVES**

- Continue to explore funding and grant opportunities for Project Warmth, Food Pantry and Social Services.
- Provide support services and referrals for behavioral health issues.
- Support volunteer fundraising efforts for Project Warmth, Social Services, and Food Pantry.

## **BUDGET HIGHLIGHTS**

- Salary line increases per union contract.
- Increases in utilities based upon current usage at significant price increases for electricity (5%), propane (\$1.599 per gallon), and water (5%).
- Increase in Repair and Maintenance primarily based upon increased vendor rates.

BUDGET - SOCIAL SERVICES		23-24	24-25	24-25	25-26	25-26	25-26	25-26	25-26	2024-2025 TO 2	2025-2026
EXPENDITURES:	Dept 0710	<u>Actual</u>	YTD 12/31/24	Final Budget	Department	FS Adj	TC Adj	BOF Adj	Total Budget	<u>\$ CHG</u>	% CHG
1001-10-15109-0710-150005	SOC SVC SALARY PT	75,631	43,572	95,093	95,145	-	-	-	\$ 95,145	52	0.06%
1001-10-15109-0710-151820	SOC SVC RELIEF	93	=	1,000	1,000	-	-	-	\$ 1,000	-	0.00%
1001-10-15109-0710-153385	SOC SVC OFFICE EXPENSE	697	132	1,250	950	-	-	-	\$ 950	(300)	-24.00%
1001-10-15109-0710-153390	SOC SVC OPERATING EXPENSE	1,070	79	2,622	2,622	-	-	-	\$ 2,622	-	0.00%
1001-10-15109-0710-153485	SOC SVC R & M EQUIPMENT	1,837	926	3,964	3,849	-	-	-	\$ 3,849	(115)	-2.90%
1001-10-15109-0710-153563	SOC SVC ELECTRIC	4,793	3,918	5,600	5,600	-	-	-	\$ 5,600	-	0.00%
1001-10-15109-0710-153564	SOC SVC HEAT	2,290	502	3,008	2,699	-	-	-	\$ 2,699	(309)	-10.27%
1001-10-15109-0710-153565	SOC SVC UTILITIES OTHER	2,809	1,359	3,050	3,225	-	-	_	\$ 3,225	175	5.74%
	TOTAL SOCIAL SERVICES:	89,220	50,487	115,587	115,090	-	-	_	115,090	(497)	-0.43%

SALARY DETAIL - SOCIAL SEF	IVICES	Budget	Budget	Hours/yr	Hrly Rate	\$ Amount	Hours/yr	Hrly Rate	\$ Amount
	Dept 0710	24-25	25-26	24-25	24-25	24-25	25-26	25-26	25-26
1001-10-15109-0710-150005	PT-Social Services	64,724	64,724						
	PT-Food Pantry	28,659	28,659						
	PT-Custodian	1,711	1,763	104	\$ 16.45	\$ 1,711	104	\$ 16.95	\$ 1,763
	Total Social Services:	95,093	95,145						
	Headcount-FT	1	1						
	Headcount-PT	2	2	*same custodian cleans Sr. Cent	ter and in Sr Ce	nter Headcour	t		

SALARY SUMMARY	24-25	25-26
SOC SVC SALARY PT	95,093	95,145

EXPENDITURES:		24-25	25-26	25-26	25-26	25-26	25-26	
1001-10-15109-0710-151820	SOC SVC RELIEF	Final Budget	Department	FS Adj	TC Adj	BOF Adj	Total Budget	Explanation
Eviction storage and legal no	otices	1,000	1,000				1,000	Eviction Storage Fees
		4.000	4 000				-	
		1,000	1,000	-	-	-	1,000	
		24-25	25-26	25-26	25-26	25-26	25-26	
1001-10-15109-0710-153385	SOC SVC OFFICE EXPENSE	Final Budget	Department	FS Adj	TC Adj	BOF Adj	Total Budget	
Office Supplies		200	200				200	shared between Food Pantry & Social Services
Building Supplies	Cleaning & Toilet Items	300					-	moved to operation expense
Postage	Mailings	250	250				250	shared between Food Pantry & Social Services
Printing	envelopes, cards, cartridges	500	500				500	printer cartridges for SS & FP
		1,250	950	-	-	-	950	
		24-25	25-26	25-26	25-26	25-26	25-26	
1001_10_15100_0710_152300	SOC SVC OPERATING EXPENSE	Final Budget		FS Adj	TC Adj	BOF Adj	Total Budget	_
CT Food Bank Annual Fee	SOC STC OF EIGHTING EXICENSE	200	200	13 Auj	ic Auj	DOI Auj	200	
Building Supplies	Cleaning & Toilet Items	200	400				400	moved from office expense-pantry cleaning & toiletry supplies
Fraining	cicuming a rometricins	500	500				500	morea nome expense panaly dealing a toneary supplies
Employee Mileage		200	400					split between pantry & Social Worker
Volunteer Expenses		850	850				850	,
Home Depot or Uline	Utility Carts	600					-	to be ordered
Sippin	Propane for Generator	272	272				272	propane for generator
		2,622	2,622	-	-	-	2,622	
		24-25	25-26	25-26	25-26	25-26	25-26	
1001 10 15100 0710 152405	SOC SVC R & M EQUIPMENT	24-25 Final Budget	Department	FS Adi	ZS-Z6 TC Adj	BOF Adj	Total Budget	
Edgerton	Heating & AC	600	600	F3 AUJ	ic Auj	BOF Auj	600	<u>-</u>
Malangone Refrigeration	Refrigeration Services	1,000	1,000				1,000	general maintenance & repairs
Massachusetts Fire & Techn.	•	250	200				200	decrease-verbal quote from vendor
Jnited Alarm	Alarm System Inspection	365	300				300	decrease-quote from vendor
Jnited Alarm	Alarm Monitoring	324	324				324	quote from vendor
Vind River	Septic Pumping	625	625				625	quote from vendor
Monroe Electric	Electric Services	500	500				500	4
Viscellaneous	Unexpected Repairs & Maintenance	300	300				300	
		3.964	3.849	_	_		3.849	

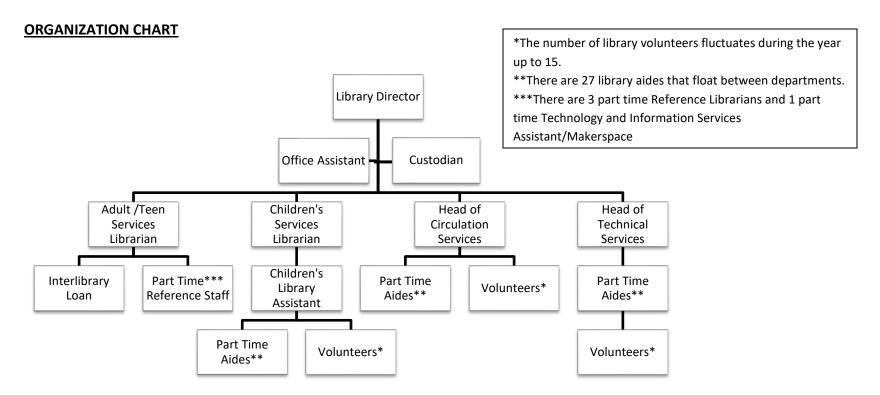
	24-25	25-26	25-26	25-26	25-26	25-26	
1001-10-15109-0710-153563 SOC SVC ELECTRIC	Final Budget	Department	FS Adj	TC Adj	BOF Adj	<b>Total Budget</b>	-
Eversource	5,600	5,600				5,600	Trend
	5,600	5,600	-	-	-	5,600	
	24-25	25-26	25-26	25-26	25-26	25-26	
1001-10-15109-0710-153564 SOC SVC HEAT	Final Budget	Department	FS Adj	TC Adj	BOF Adj	<b>Total Budget</b>	-
Sippin: Oil	3,008	2,699				2,699	Trend
	3,008	2,699	-	-	-	2,699	
	24-25	25-26	25-26	25-26	25-26	25-26	
1001-10-15109-0710-153565 SOC SVC UTILITIES OTHER	Final Budget	Department	FS Adj	TC Adj	BOF Adj	<b>Total Budget</b>	-
Aquarion Water	400	400				400	
All American Waste	1,750	1,925				1,925	
Smart Pest: Pest Control	900	900				900	vendor holding pri
	3,050	3,225	-	-	-	3,225	

# EDITH WHEELER MEMORIAL LIBRARY

The mission of the Edith Wheeler Memorial Library is to enrich lives, enable success, and build community by bringing people, information, and ideas togethers in a welcoming environment. Edith Wheeler Memorial Library aspires to be a dynamic community hub fostering learning, creativity, and inclusivity.

#### **PRIMARY PROGRAMS & SERVICES**

- Provide free access to information, computers, scanner, and internet connectivity; fee-based access to fax machine, copiers, and printers.
- Offer classes, instruction, and opportunities for independent and group activities in the library's makerspace that make connections between creativity and technology and promote innovative thinking.
- Provide job-seeking assistance, especially for those who are less experienced in navigating career resources.
- Offer free programming with a wide variety of interests and needs, including business, art, technology, and more.
- Develop connections with Monroe Public Schools, Parks & Rec, Senior Center, Social Services, and the Health Department in addition to community organizations such as the Monroe Chamber of Commerce, SCORE, the Monroe Historical Society, the Rotary Club of Monroe, the Monroe Lions Club, the American Red Cross, The Center for Family Social Justice, Girl Scouts of the USA, Boy Scouts of America, Connecticut's Beardsley Zoo, Gingerbread School House Preschool, Speech Pathology Group & Rehab Services of CT, and the Monroe Women's Club,
- Serve as a gathering place, both physical and online, for learning, playing, and social support with meeting room spaces for businesses and groups. Offer a safe environment where people can socialize and study.
- Provide free promotional space for Monroe businesses.
- Provide materials for lending: print, audio, visual, and downloadable resources plus museum passes, hotspots, a mobile charging station, puzzles, and games.
- Promote literacy among children and adults through a variety of programs including book discussions, summer reading programs, and story hours.
- Help people navigate the library's digital platforms and create opportunities for experiential learning, such as coding, art, and writing programs.



## **PERFORMANCE METRICS**

	<u>FY22</u>	<u>FY23</u>	<u>FY24</u>
Library Visits	61,919	73,391	84,844
Circulation of Physical Materials	113,415	118,967	120,633
Downloadable Circulations	16,835	19,373	24,891
Programs held (1)	464	569	642
Program attendance (1)	6,704	9,682	15,182
Reference questions	7,865	3,157	3,180
Total Library Cards	6,476	6,029	6,119
Items in physical collection	83,972	82,800	83,104

<sup>(1)</sup> Includes in-person, self-directed, remote, and hybrid programming.

#### SIGNIFICANT ACCOMPLISHMENTS

- Completed Strategic Plan 2024-2028, an update from the existing plan
- Awarded a summer enrichment grant from the Institute of Museum and Library Science (IMLS)/ Library Services and Technology Act (LSTA) to host five Brooklyn Robot Foundry programs for a series entitled "Robot Invasion!" The cost for each program could not be covered by the library's regular budget. The program drew 72 attendees in grades K 5, and received rave reviews from children and caregivers, including one respondent who simply wrote "AMAZING!" on their post-program evaluation. The Town of Monroe currently does not offer any robotics opportunities for this age range, and even with access to a car, the closest robotics programs are all at a cost. This program was provided completely free of charge, and the children even got to keep their robots after the program ended!
- Launched updated website
- Expanded Children's Department offerings by purchasing another AWE Early Literacy Learning station and reinstating a therapy dog reading program for struggling or reluctant readers, Read to Thor.
- Library visits increased 15%. Program attendance increased 58%. Downloadable circulations increased 28%.
- Continued to offer in-person, remote, hybrid, and self-directed programming as well as the "Library-to-Go" curbside service.

### **GOALS & OBJECTIVES**

Strategic Plan: Programming – Provide life-long learning opportunities for patrons of all ages

- Explore staffing models to address increased demand for youth and adult programs and Makerspace appointments. Increased makerspace appointments by 50% in FY24. However, 26% of demand were waitlisted.
- Strategic Plan: Marketing and Communication Increase community awareness of events, programs, and services Launch Library of Things collection
- Strategic Plan: Accessibility Increase library access by aligning resource availability to community needs

  Implement a fine-free program on most overdue Library items to meet our mission to provide equal access to books and materials to every one of our community members and to increase the return of our materials so that they can be enjoyed and checked out by more patrons.

## **BUDGET HIGHLIGHTS**

- Salary increased per union contracts and mandatory increase in minimum wage for certain part-time staff.
- Reduced Database costs by switching to free database services for Consumer Reports and Learning Express from the CT State Library and to a competitive language database provider to offset increased provider costs.
- Increase in Library Materials as periodicals' costs continue to rise while demand remains the same, continued shift towards non-traditional materials such as databases and downloadables, new room management system moved from Library Bibliomation as Bibliomation no longer provides the database, and continued shift of funding for programming from the Edith S. Wheeler Trust over three-year period.

• Increase in Library Office Expense to enable four staff to attend the CT Library Association Annual Conference, makerspace equipment dues and subscriptions, and continued shift of funding from alternate funding sources.

BUDGET - LIBRARY		23-24	24-25	24-25	25-26	25-26	25-26	25-26	25-26	2024-2025 TC	2025-2026
EXPENDITURES:	Dept 0800	<u>Actual</u>	YTD 12/31/24	Final Budget	Department	FS Adj	TC Adj	BOF Adj	Total Budget	<u>\$ CHG</u>	% CHG
1001-10-15111-0800-150001	LIBRARY SALARY ADMIN	87,904	46,644	93,500	93,500	-	-	-	93,500	-	0.00%
1001-10-15111-0800-150003	LIBRARY SALARY OTHER	306,365	145,401	329,243	330,794	-	-	-	330,794	1,552	0.47%
1001-10-15111-0800-150005	LIBRARY SALARY PT	248,160	127,127	267,801	289,319	-	-	-	289,319	21,519	8.04%
1001-10-15111-0800-151850	LIBRARY BOOKS	40,414	20,817	44,840	45,040	-	-	-	45,040	200	0.45%
1001-10-15111-0800-151855	LIBRARY BIBLIOMATION	48,400	46,217	49,780	49,244	-	-	-	49,244	(536)	-1.08%
1001-10-15111-0800-151860	LIBRARY MATERIALS	37,975	25,022	40,500	43,127	-	-	-	43,127	2,627	6.49%
1001-10-15111-0800-153385	LIBRARY OFFICE EXPENSE	10,133	6,358	11,777	13,340	-	-	-	13,340	1,563	13.27%
1001-10-15111-0800-153485	LIBRARY R & M EQUIPMENT	34,017	13,320	36,329	36,310	(500)	-	-	35,810	(519)	-1.43%
1001-10-15111-0800-153563	LIBRARY ELECTRIC	62,868	42,099	65,000	66,011	-	-	-	66,011	1,011	1.56%
1001-10-15111-0800-153564	LIBRARY HEAT	17,344	4,150	22,000	17,344	-	-	-	17,344	(4,656)	-21.16%
1001-10-15111-0800-153565	LIBRARY UTILITIES OTHER	3,541	1,533	3,827	3,719	-	-	-	3,719	(108)	-2.82%
	TOTAL LIBRARY:	897,121	478,689	964,596	987,748	(500)	-	-	987,248	22,652	2.35%
BUDGET - LIBRARY		23-24	24-25	24-25	25-26	25-26	25-26	25-26	25-26	2024-2025 TC	2025-2026
REVENUES:	Dept 0800	Actual	YTD 12/31/24	Final Budget	Department	FS Adj	TC Adj	BOF Adj	Total Budget	\$ CHG	% CHG
1001-10-14003-140155	LIBRARY REVENUE	4.627	2,958	3,000	3,000	<u>13 Auj</u>	<u> </u>	<u>55. Auj</u>	3,000	<del>y c.10</del>	0.00%
	TOTAL LIBRARY:	4,627	2,958	3,000	3,000	-	-	-	3,000	-	0.00%

		Budget	Budget	
	Dept 0800	24-25	25-26	
1001-10-15111-0800-150001	Library Director-Administration	93,500	93,500	
	Longevity	-	-	_
	Total Admin:	93,500	93,500	
1001-10-15111-0800-150003	Children's Librarian	61,826	63,681	*union contractual increase
	Longevity	225	225	
	Adult Services Librarian	56,303	57,989	*union contractual increase
	Longevity	-	-	
	Office Assistant	49,952	49,960	
	Longevity	-	-	
	Library Assistant II	48,030	46,033	new hire
	Longevity	-	-	
	Library Assistant II	50,859	50,859	
	Longevity	450	450	
	Perfect Attendance	-	-	
	Library Assistant	50,859	50,859	
	Longevity	100	100	
	Time off and weekend coverage	10,638	10,638	
	Total Other:	329,242.57	330,794	-
1001-10-15111-0800-150005	Circulation Librarian	182,417	194,346	
1001 10 13111 0000 130003	Reference Librarian	73,924	73,910	
	Circulation Paid Time Off Coverage	3,130	3,362	
	Reference Paid Time Off Coverage	970	970	
	Custodian	16,224	16,731	
	Total PT:	276,665	289,319	_
	Allowance for unused hours/alternate	(8,864)	(11,000)	<b>\</b>
	funding source	267,801	278,319	
	Total Library:	690,543	702,613	
	Headcount-FT	7	7	
	Headcount-PT	25	26	

Hours/yr	Blended Hrly Rate	\$ A	mount	Hours/yr	Blended Hrly Rate	\$ A	mount
24-25	24-25		24-25	25-26	25-26		<u>25-26</u>
11,564	\$ 15.77	\$	173,851	11,611	\$ 16.74	\$	194,346
3,246	\$ 22.77	\$	76,528	3,197	\$ 23.12	\$	73,910
200	\$ 15.65	\$	3,130	200	\$ 16.81	\$	3,362
40	\$ 24.25	\$	970	40	\$ 24.25	\$	970
1,014	\$ 16.00	\$	16,224	1,014	\$ 16.50	\$	16,731

SALARY SUMMARY	24-25	25-26
LIBRARY SALARY ADMIN	93,500	93,500
LIBRARY SALARY OTHER	329,243	330,794
LIBRARY SALARY PT	267,801	278,319
	690,543	702,613

BUDGET - LIBRARY									
EXPENDITURES:		24-25	25-26	25-26	25-26	25-26	25-26		
1001-10-15111-0800-151850	LIBRARY BOOKS	Final Budget	Department	FS Adj	TC Adj	BOF Adj	Total Budget	Explanation	
Adult Fiction		15,000	15,000				15,000		
Adult Nonfiction		9,000	9,000				9,000		
Standing Orders		490	490				490		
Adult & Teen Audiobooks		2,000	2,000				2,000	Circs. down 10%	
Teen Books		3,550	3,550				3,550		
Juvenile Books		14,800	15,000				15,000	Circs. up 7%	
		44,840	45,040	-	-	-	45,040		
		24-25	25-26	25-26	25-26	25-26	25-26		
1001-10-15111-0800-151855	LIBRARY BIBLIOMATION	Final Budget	Department	FS Adj	TC Adj	BOF Adj	Total Budget	Explanation	
Operating Assessment		39,701	40,891				40,891	Quote-price increase	
Databases		7,893	6,167				6,167	Room Calendar moved to Library Materials Databases -\$1,130	
CEN Internet		1,386	1,386				1,386		
Supplies		800	800				800		
		49,780	49,244	-	-	-	49,244		
		24-25	25-26	25-26	25-26	25-26	25-26		
1001-10-15111-0800-151860	LIBRARY MATERIALS	Final Budget	•	FS Adj	TC Adj	BOF Adj	Total Budget	·	
Adult DVD's		4,000	3,600				-,	Circs decreased 10%	
Databases		2,631	4,466				4,466	Room Calendar moved from Library Bibliomation Databases \$1,130-increase	
							-	previously funded by an alternative funding source	
Magazines & Newspapers		6,989	7,287					Quotes-price increase	
Adult Programs		2,500	3,000					Prior funding source moved to Library Materials creating an increase	
Juvenile DVD's		880	774					decrease in price	
Juvenile Programs		2,500	3,000				,	Prior funding source moved to Library Materials creating an increase	
Downloadables -		21,000	21,000				21,000		
		40,500	43,127	-	-	-	43,127		
		24-25	25-26	25-26	25-26	25-26	25-26		
1001-10-15111-0800-153385	LIBRARY OFFICE EXPENSE	24-25 Final Budget		FS Adj	TC Adj	BOF Adj	Total Budget	Evaluation	
General Library Supplies	LIBRARY OFFICE EXPENSE	4,982	4,982	rs Auj	ic Auj	BOF Auj	4,982	·	
Special copy supplies		588	4,982 588				588		
Confernces/Workshops		1,200	1,550					increase for four staff/two days CLA workshop	
comenices/ workshops		1,200	1,330				1,350	micrease for four starr/two days CEA workshop	
Dues & Subscriptions (ALA, PI	A CIA CIC FIAG)	4,107	4,720				4 720	Quotes. Increases include website hosting, Makerspace equipment software and licensing.	
Toner Cartridges	7, CD, CC, I DO,	900	1,500				1,500		
. oer cartriages		11,777	13,340				13,340		
		,///	13,340		=	=	10,040		

		24-25	25-26	25-26	25-26	25-26	25-26	
1001-10-15111-0800-153485	LIBRARY R & M EQUIPMENT	Final Budget	Department	FS Adj	TC Adj	BOF Adj	Total Budget	Explanation
Elevator contract		7,535	4,000				4,000	Decrease due to 5 year RVT test done in FY24
Assa Abloy - auto doors		463	700				700	3% inc. costs. Contract and Annual Maint. service
Gentech		399	620				620	Trend
Red Hawk Fire (Sprinklers)		710	710				710	
State of CT Elevator		240	240				240	
Entryway carpet service		580	500		(500)		-	moved to DPW
Edgerton		2,834	3,300				3,300	Trend-increase due to aging equipment
Wind River Environmental-se	eptic	720	720				720	
Shelton Alarms		624	800				800	
Brake Fire Protection		1,950	2,090				2,090	Quote-price increase
Mass. Fire Technologies Fire	Exit and Extinguisher testing	180	240				240	Quote-price increase
Grainger							-	
Repairs		16,444	17,600				17,600	Trend-increase to replace lights & fixtures
Supplies		3,650	4,790				4,790	Trend
		36,329	36,310		(500) -	-	35,810	
		24-25	25-26	25-26	25-26	25-26	25-26	
1001-10-15111-0800-153563	LIBRARY ELECTRIC	Final Budget	Department	FS Adj	TC Adj	BOF Adj	Total Budget	Explanation
Electric		65,000	66,011				66,011	Trend
							-	
		65,000	66,011			-	66,011	
		24-25	25-26	25-26	25-26	25-26	25-26	
1001-10-15111-0800-153564	LIBRARY HEAT	Final Budget	Department	FS Adj	TC Adj	BOF Adj		Explanation
Heat-Natural Gas		22,000	17,344				17,344	Trend
		22,000	17,344			-	17,344	
		24-25	25-26	25-26	25-26	25-26	25-26	
1001-10-15111-0800-153565	LIBRARY UTILITIES OTHER	Final Budget	Department	FS Adj	TC Adj	BOF Adj	Total Budget	Explanation
Aquarion		3,827	3,719				3,719	Trend
		3,827	3,719			-	3,719	
BUDGET - LIBRARY								
REVENUES:		24-25	25-26	25-26	25-26	25-26	25-26	
1001-10-14003-140155	LIBRARY REVENUE	Final Budget	Department	FS Adj	TC Adj	BOF Adj	Total Budget	Explanation
Library fines		3,000	3,000		·	<u> </u>	3,000	
		3,000	3,000			-	3,000	

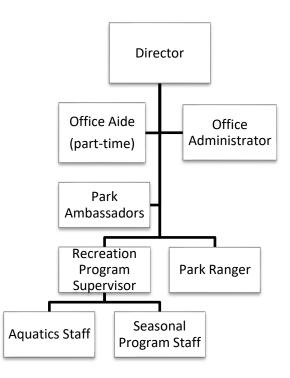
# PARKS & RECREATION DEPARTMENT

The Monroe Parks and Recreation Department provides leadership and expertise for the development, promotion and delivery of a comprehensive schedule of recreational and cultural opportunities for the citizens of the community. In addition, the department shares responsibility with the Public Works Department for the effective management, development and assists in maintenance of town designated park areas and their related facilities.

#### **PRIMARY PROGRAMS & SERVICES**

- Currently responsible for all program operational needs of Wolfe Park, Webb Mountain Campground, Ron Wallisa Memorial Pool, Great Hollow Lake, the Monroe section of both the Lake Zoar Boat Ramp and Housatonic Rails to Trails.
- Summer Fun Days Camp and Summer Fun Days Tweens Travel Camp
- Arts in the Park Summer Concert Series and primary liaison with the Monroe Farmer's Market.
- Youth Athletics (tennis lessons & summer tennis camp, recreational youth basketball league, youth travel basketball program, diving classes, pre-school indoor & outdoor soccer, swim lessons, floor hockey, volleyball, junior golf, youth fitness classes, cross country running clinics, pre-school basketball, youth specialty sports camps, karate and ski & snowboard program.)
- Coordinates reservations for various activities/amenities (picnics, camping, court scheduling, field use, special events, company rentals, school class days, town-wide events and collaborations with volunteers at the youth league sports level and with coaches at the Board of Education)
- Passive recreation activities (arts & crafts, fishing programs, certification programs in babysitting & lifeguarding, trainings to become a water safety instructor, culinary arts, computer, Lego, science and stem activities)
- Adult recreation activities (water aerobics, swim lessons, volleyball, pickleball, basketball, tennis, karate and oversees a men's & women's softball league.)
- Family activities (Community nights at the pool, Character Dinner Series, Family Movie Nights, Family Entertainment Shows, Snow Sculpture Contest, Trails Day Hike, Letters to Santa Program and Photo Contest)
- Joint programming with the Monroe Senior Center- Aquatics, Pickleball, Tennis and Trips. Collaboration with various Girl Scout and Boy Scout Troops to pursue their Bronze, Silver, Gold and Eagle Scout Award projects.
- Intergenerational programming (Wolfe Park Regatta, Family Martial Arts, Open/Lap Swimming and Pickleball)

## **ORGANIZATION CHART**



#### **PERFORMANCE METRICS**

	<u>2021</u>	<u>2022</u>	<u>2023</u>	<u>2024</u>
Wolfe Park Pool attendance	12,403	17,307	13,419	16,343
Wolfe Park Pool memberships	1244	890	763	936
Great Hollow Lake attendance	14,319	15,649	13,908	11,948
Picnic reservations	101	114	111	135
Camping reservations	468	353	413	315**
Summer Fun Days Campers	792	960	1164	1192
Youth Basketball participants	0*	270	306	304

<sup>\*</sup>No youth basketball league because of COVID-19 Restrictions winter 20/21

<sup>\*\*</sup>Due to the flood in August 2024 and Red Flag Fire Dangers in late October/early November we lost about 30 days of use

#### SIGNIFICANT ACCOMPLISHMENTS

- Continued to add picnic tables throughout Wolfe Park in a 4th year of a five-year plan.
- Collaboration with the Planning & Zoning Department, Economic & Community Development Director, Town Engineer and Public Works Department to
  continue the work on the grass and turf establishment for Wolfe Park Field Project. When this is complete we will have two additional areas for recreational
  program needs for youth and adult participation.
- Collaborated with Human Resources Department in having our first intern during the summer of 2024 from the Recreation and Leisure Studies Program at Southern CT State University.
- Revitalization of the Summer Fun Days Tween Travel Camp Program.
- Continued a partnership with the Masuk Athletic Department to offer youth sport camps with the High School Coaching staff in soccer, baseball and basketball.
- Increased participation is our Adult Sports programming (Tennis, pickleball, volleyball, basketball and softball)
- Installed new hand dryers in the bathroom facilities at Wolfe Park.
- Offered additional family programming with high participation.
- Assisting in the implementation and future completion of the new bike trail extension of the "Rails to Trail" line.
- Successful second season of our youth travel basketball program that saw an increase of participation.
- Installed three new drinking fountains within Wolfe Park (One inside pool area, one behind Field #1 and Field#6)
- Added a new pavilion near the playground that will be used for outdoor programming and for community rental opportunities.

#### **GOALS & OBJECTIVES**

- Continue to evaluate deferred projects such as splash pad and overflow parking lot with Public Works Department.
- Collaboration with the Public Works and Health Department to continue additional modifications at the Great Hollow Lake beach area and the Monroe section of the Lake Zoar Boat Ramp.
- Assist in the future development of turning the St. Jude School building into the Monroe Community Center.
- Oversee the addition of two new pavilions at Wolfe Park and prepare them to be used for programming and rental opportunities.
- To add additional security features for Webb Mountain Park.
- To increase participation in swimming lessons and water safety instructor training programs.
- To add additional full time, year-round staff to increase program offerings in the evening, on weekends and for summer day camp.
- Collaborations with a variety of Masuk High School Clubs and Community Service Groups to offer volunteer opportunities within our department and to have additional smaller special events with their help.
- To install additional AED's & cases that are all weather/temperature proof to be put in Wolfe Park at the various sports areas.
- Replace sinks in the bathroom facilities at Wolfe Park and Great Hollow Lake.

#### **BUDGET HIGHLIGHTS**

- Seasonal salary increases driven by Connecticut minimum wage mandates to \$16.35 starting January 1, 2025 and to stay competitive with surrounding communities to attract and maintain proper staff needs.
- Adding an additional full-time employee to oversee our growing day camp and school year program needs.
- Increases in fuel and utilities based upon current usage at a price increase that was contracted with a consolidation for gasoline, heating oil, propane with assistance of the Public Works Department. Water increases (5%), Electricity increases (5%) and Natural Gas stays flat but all have separate areas of needs.
- Slight Increases in the cost of garbage collection, portable toilet rentals and mandatory water testing for the lake area that are needed to run operations at Wolfe Park and Webb Mountain Park.
- Increase in Wolfe Park Improvements and Maintenance line items to reflect the need for more beach sand, AED's with all weather cases, an additional golf cart, sink replacements at Wolfe Park bathrooms, trail cameras for safety/security purposes, storage units and playground equipment replacement at the small playground by the pool.

<b>BUDGET - PARKS &amp; RECREATION</b>	<u>l</u>	23-24	24-25	24-25	25-26	25-26	25-26	25-26	25-26	2024-2025 TO 2	2025-2026
EXPENDITURES:	<u>Dept 0810</u>	<u>Actual</u>	YTD 12/31/17	Final Budget	<u>Department</u>	FS Adj	TC Adj	BOF Adj	Total Budget	\$ CHG	% CHG
1001-10-15111-0810-150001	P & R SALARY ADMIN	87,904	46,644	93,600	93,600	-	-	-	93,600	-	0.00%
1001-10-15111-0810-150003	P & R SALARY OTHER	150,475	75,960	159,440	161,540	-	-	-	161,540	2,100	1.32%
1001-10-15111-0810-150005	P & R SALARY PT	190,261	119,399	185,731	192,238	-	-	-	192,238	6,507	3.50%
1001-10-15111-0810-150015	P & R OVERTIME	-	-	2,952	2,952	-	-	-	2,952	0	0.01%
1001-10-15111-0810-151910	P & R VENDOR	2,209	867	3,000	3,000	-	-	-	3,000	-	0.00%
1001-10-15111-0810-151920	P & R PARK IMPROVEMENTS	14,005	9,882	19,185	50,053	(25,308)	-	-	24,745	5,560	28.98%
1001-10-15111-0810-153045	P & R BUILDING & GROUND MAINTENANCE	31,985	8,538	54,082	59,000	(1,700)	-	-	57,300	3,218	5.95%
1001-10-15111-0810-153385	P & R OFFICE EXPENSE	4,802	302	5,300	5,550	-	-	-	5,550	250	4.72%
1001-10-15111-0810-153390	P & R OPERATING EXPENSE	6,669	3,124	8,700	9,100	-	-	-	9,100	400	4.60%
1001-10-15111-0810-153563	P & R ELECTRIC	43,645	26,688	45,232	56,897	-	-	-	56,897	11,665	25.79%
1001-10-15111-0810-153564	P & R HEAT	12,049	5,066	14,016	16,000	(3,425)	-	-	12,575	(1,441)	-10.28%
1001-10-15111-0810-153565	P & R UTILITIES OTHER	22,677	15,206	24,602	33,893	-	-	-	33,893	9,291	37.76%
1001-10-15111-0810-153579	P & R VEHICLE FUEL	1,623	-	1,557	3,000	-	-	-	3,000	1,443	92.68%
1001-10-15111-0810-153580	P & R VEHICLE EXPENSE	1,183	-	3,650	4,000	-	-	-	4,000	350	9.59%
	TOTAL PARKS & REC EXPENDITURES:	569,485	311,676	621,047	690,822	(30,433)	-	-	660,389	39,342	6.33%

		23-24	24-25	24-25	25-26	25-26	25-26	25-26	25-26	2024-2025 TO	2025-2026
REVENUES:		<u>Actual</u>	YTD 12/31/17	Final Budget	Department	FS Adj	TC Adj	BOF Adj	Total FS Budget	\$ CHG	<u>% СНБ</u>
1001-10-14007-140705	RECREATION DEPARTMENT FEES REVENUE	219,204	75,161	190,500	180,000	40,000	-	-	220,000	29,500	15.49%
	TOTAL PARKS & REC REVENUES:	219,204	75,161	190,500	180,000	40,000	-	-	220,000	29,500	15.49%

SALARY DETAIL - PARKS 8	<u>RECREATION</u>	Budget	Budget				
	<u>Dept 0810</u>	<u>24-25</u>	<u>25-26</u>				
1001-10-15111-0810-150001	Director Parks & Rec Admin	93,500	93,500				
	Longevity	100	100	_			
	Total Admin:	93,600	93,600				
1001-10-15111-0810-150003	Office Administrator	47,723	47,523	*union contractual step increase			
	Longevity	-	-				
	Other-Recreation Supervisor	55,189	57,289	new hire			
	Longevity	-	-				
	Overtime	-	-				
	Park Ranger	56,728	56,728	*union contractual step increase			
	Longevity		-	_	_		
	Total Other:	159,640	161,540	Hours/yr	Hrly Rate \$ Amount	Hours/yr	Hrly Rate \$ Amount
				<u>24-25</u>	<u>24-25</u> <u>24-25</u>	25-26	<u>25-26</u> <u>25-26</u>
1001-10-15111-0810-150005	PT- Office Staff	16,731	17,238		\$ 16.50 \$ 16,731	1,014	
	Seasonal Staff	169,000	175,000		•		
		185,731	192,238	<del>-</del>			
1001-10-15111-0810-150015	Overtime-Holiday	2,952	2,952				
		2,952	2,952	_	SALARY SUMMARY	24-25	<u>25-26</u>
					P & R SALARY ADMIN	93,600	93,600
					P & R SALARY OTHER	159,640	161,540
	Total Park and Recreation:	441,923	450,330		P & R SALARY PT	185,731	192,238
	Headcount-FT	4	4	1	P & R SALARY OVERTIME	2,952	2,952
	Headcount-PT	1	1		_	441,923	450,330
	Headcount-PT Seasonal	60	60				

FY25 Seasonal Salary Schedule - Proposed		Effective 7/1/24-6/30/25	
*Rate shall be the greater of (a) i	minimum rate below or	(b) the calculated step increase, not to excee	d the rate cap
Title	Minimum	Annual Step Increase	Hourly Rate Cap
Admissions Monitor	\$16.35	.25/hr above previous rate	\$18.00
Lifeguards	\$17.75	.50/hr above previous rate	\$20.00
Shift Leader (LG ONLY IF NO POOL/LAKE MANAGER)	\$0.25 in a	addition to current rate of pay when assigned	the shift
Pool/Lake Manager	\$19.50	1.00/hr above previous rate	\$22.00
Park Ambassadors	\$17.50	.50/hr above previous rate	\$19.50
Summer Fun Days			
SFD Counselor	\$16.35	.25/hr above previous rate	\$19.00
SFD Specialty Counselor	\$0.25 in a	addition to current rate of pay when assigned	I the duty
SFD Tweens Coordinator (Travel Camp)	\$19.00	.75/hr above previous rate	\$25.00
SFD Assistant Director (PreK-2 grade)	\$18.50	.75/hr above previous rate	\$24.00
SFD Assistant Director (3rd-5th grade)	\$18.50	.75/hr above previous rate	\$24.00
SFD Director	\$23.00	1.00/hr above previous rate	\$27.00
Seasonal Intern (3 month only 1 for each season if applicable)	\$16.35	Current Minumum Wage Rate	\$16.35

RUDGET	L - DVBKC	& RECREATION

BODGET - PARKS & RECREATION	<u> </u>							
EXPENDITURES:		24-25	25-26	25-26	25-26	25-26	25-26	
1001-10-15111-0810-151910	P & R VENDOR	Final Budget		FS Adj	TC Adj	BOF Adj	Total Budget	Explanation
Red Cross certifications		2,000	2,000				2,000	
Seasonal programs		1,000	1,000				1,000	
		3,000	3,000	-	-	-	3,000	
		24-25	25-26	25-26	25-26	25-26	25-26	
1001-10-15111-0810-151920	P & R PARK IMPROVEMENTS	Final Budget	Department	FS Adj	TC Adj	BOF Adj	Total Budget	Explanation
Outdoor AED enclosures with aları	m (x4)	2,200	9,840	(9,840)			-	includes 2 new AED's-moved to HR
Picnic Table Replacement (3 table	s each for 5 years)	3,400	3,600				3,600	added to camp ground and playground area
Sink Replacements (x 12)		10,385	3,468	(3,468)			(0)	for GHL/WP bathrooms-purchase in FY25
Golf Cart		1,300	8,495				8,495	new an additional one
Replace some of the apparatus by	pool playground	1,900	10,250				10,250	equipment is outdated
Security Monitoring Devices			12,000	(12,000)			-	to help with vandalism/theft
Trail Cameras (x4)			1,000				1,000	for Webb Mountain
Job Boxes for field supplies (x4)			1,400				1,400	small storage boxes for Wolfe Park
		19,185	50,053	(25,308)	-	-	24,745	
		24-25	25-26	25-26	25-26	25-26	25-26	
1001-10-15111-0810-153045	P & R BUILDING & GROUND MAINTENANCE	Final Budget	Department	FS Adj	TC Adj	BOF Adj	Total Budget	Explanation
Pool supplies, technicians, equipn	nent, service	19,000	20,000				20,000	slight increase for products
Beach Sand-Great Hollow Lake		5,082	6,000				6,000	for beach area upgrades
Building repairs and service		22,000	24,000	(1,700)			22,300	slight increase for supplies-mat service moved to DPV
Toiletries and cleaning supplies		8,000	9,000				9,000	slight increase for products
		54,082	59,000	(1,700)	-	-	57,300	
		24-25	25-26	25-26	25-26	25-26	25-26	
1001-10-15111-0810-153385	P & R OFFICE EXPENSE	Final Budget	Department	FS Adj	TC Adj	BOF Adj	Total Budget	Explanation
Postage and Mailings Supplies		1,200	1,500				1,500	increase in cost of postage
Department Membership/Passes	Material	2,500	2,500				2,500	
Toner		400	350				350	printer at Wolfe Park Pool
Register/ charge receipts/ office e	quipment	1,200	1,200				1,200	for guard house, pool house & main office
							-	
		5,300	5,550	-	-	-	5,550	
		24-25	25-26	25-26	25-26	25-26	25-26	
1001-10-15111-0810-153390	P & R OPERATING EXPENSE	Final Budget	Department	FS Adj	TC Adj	BOF Adj	Total Budget	Explanation
Dues, trainings, seminars, conferen	nces	2,500	3,000				3,000	more opportunities to attend
Water testing and medical supplie	S	2,900	2,500				2,500	coloboration with Health Department
Alarm and Fire Services		1,200	1,200				1,200	standard yearly fee for alarm service
Dept. staff t-shirts, hats, sweatshi	rts (FT. PT)	1,200	1,500				1,500	increase in staffing
Uniform (Park Ranger)		800	800				800	
Uniform Cleaning (per contract)		100	100				100	
		8,700	9,100	-	-	-	9,100	
		24-25	25-26	25-26	25-26	25-26	25-26	
1001-10-15111-0810-153563	P & R ELECTRIC	Final Budget	Department	FS Adj	TC Adj	BOF Adj	Total Budget	Explanation
Eversource Supply		45,232	56,897				56,897	
		45,232	56,897	-	-	_	56,897	

		24-25	25-26	25-26	25-26	25-26	25-26	
1001-10-15111-0810-153564	P & R HEAT	Final Budget		FS Adj	TC Adj	BOF Adj	Total Budget	Explanation
East River Energy (#2 oil)		14,016	16,000	(3,425)	)		12,575	Trend
	Park poolhouse building, patio bathroom,						-	
Maintenance headquarters.		44.046	45 000	(3,425)	1		- 42 575	
		14,016	16,000	(3,425)	<b>'</b>	-	12,575	
		24-25	25-26	25-26	25-26	25-26	25-26	
1001-10-15111-0810-153565	P & R UTILITIES OTHER	Final Budget	Department	FS Adj	TC Adj	BOF Adj	Total Budget	Explanation
Trash removal (All American)		7,500	9,000				9,000	increase of use
Seasonal Toilets ( Great Hollow La	ake, Webb Mountain and Picnic Areas at WP)	6,450	6,725				6,725	slight increase of fee for rental
Telephone systems and monitori	ng	350	350				350	
Aquarion Water Service		7,255	13,118				13,118	includes est. water line & Hydrant rig costs
CO2 Tank for Wolfe Park Pool		2,000	3,500				3,500	
Propane Services		1,047	1,200				1,200	Trend
		24,602	33,893	-		-	33,893	
		24-25	25-26	25-26	25-26	25-26	25-26	
1001-10-15111-0810-153579	P & R VEHICLE FUEL	Final Budget	Department	FS Adj	TC Adj	BOF Adj	Total Budget	Explanation
Gasoline - Director's Vehicle		1,557	1,000					Have to move from DPW Budget-booked there
Gasoline - Programing Vehicle			500					Have to move from DPW Budget-booked there
Gasoline - Park Ranger Vehicle			1,500					Trend
		1,557	3,000	-		-	3,000	
		24-25	25-26	25-26	25-26	25-26	25-26	
1001-10-15111-0810-153580	P & R VEHICLE EXPENSE	Final Budget		FS Adj	TC Adj	BOF Adj	Total Budget	Explanation
Repairs and general maintenance	to Dept. Fleet	3,000	2,000			•	2,000	<u> </u>
Parts & Tires	•	\$ 650	\$ 2,000				2,000	tire replacment for all three cars
		3,650	4,000	-			4,000	
<b>BUDGET - PARKS &amp; RECREATIO</b>	<u>DN</u>							
REVENUES:		24-25	25-26	25-26	25-26	25-26	25-26	
1001-10-14007-140705	RECREATION DEPARTMENT FEES REVENUE	Final Budget	Department	FS Adj	TC Adj	BOF Adj	Total Budget	Explanation
Ron Wallisa Memorial Pool & Gre	at Hollow Lake and Lake Zoar	150,000	140,000	40,000			180,000	hoping for better weather
Picnic Reservations		27,000	29,000				29,000	·
Camping Permits - Webb Mounta	in Park	9,000	7,500					hoping for better weather
Private Pool Rentals		1,500	2,000				2,000	seeing increase requests
Concession stand		3,000	1,500				1,500	trying to secure a vendor
							-	
		190,500	180,000	40,000		-	220,000	



**CAPITAL** 

# PROPOSED CAPITAL BUDGET

CAPITAL EXPENDITURES BY DEPARTMENT	BONDING	CAPITAL RESERVE	OPERATING BUDGET	POLICE PRIVATE DUTY	GRANTS/ OTHER	TOWN ROAD FUND	TOTAL
BOARD OF EDUCATION	50.15	G. II. 11. 12. 12. 12. 12. 12. 12. 12. 12. 12	20202.		• · · · · · · ·	. 02	
FACILITIES:							
MASUK							
Upgrade Pool Heat System	100,000						100,000
Replace Stadium Bleachers	250,000						250,000
Video Board - Electrical, Foundation, Installation, Fiber Optic Connection					120,000		120,000
JOCKEY HOLLOW					-,		-,
Boiler/Burner Upgrade	350,000						350,000
HVAC Engineering Assessment	75,000						75,000
STEPNEY ELEMENTARY	,						,
Pave Parking Lot	350,000						350,000
FAWN HOLLOW							555,555
Paint Ceiling & Walls in Gymnasium	35,000						35,000
EMS							,
New Ambulance					225,000		225,000
EMS Portable Radio Replacement	100,000						100,000
FIRE SERVICES							
MONROE FIRE DEPARTMENT							
18 Shelton Road Fire Station Renovations-Butler Building	10,000,000						10,000,000
Ladder Truck 77 (Replaced Sold Truck)	1,900,000						1,900,000
Vehicle Extrication Equipment Replacement		14,000					14,000
Fire Command Center Radio Console		37,000					37,000
STEVENSON FIRE DEPARTMENT							-
Brush 310 Refurb (re-evaluate refurb / replace annually)	100,000						100,000
STEPNEY FIRE DEPARTMENT							-
Thermal Imaging Camera Replacement		26,000					26,000
SENIOR CENTER							-
New Flooring		42,000					42,000
LED Lighting Upgrades-Eversouce Loan			3,981				3,981
AC Maintenance		10,000					10,000
LIBRARY							-
Replace 7 laptops		8,400					8,400
Security Upgrades for External and Interal Access		23,800					23,800
Replace 6 HVAC units-2 units per year	83,333						83,333
PARKS & RECREATION							-
Pool Shade Structure		21,788					21,788
Outdoor Fitness Center Equipment		16,805					16,805
POLICE							-
Police Car Replacement Plan-2 cars plus uplift				128,900			128,900
Police Body Worn Camera replacement system - end of life					302,763		302,763

# PROPOSED CAPITAL BUDGET - CONTINUED

			OPERATING	POLICE	GRANTS/	TOWN ROAD	
CAPITAL EXPENDITURES BY DEPARTMENT	BONDING	CAPITAL RESERVE	BUDGET	PRIVATE DUTY	OTHER	FUND	TOTAL
Town Paving Program	1,500,000						1,500,000
6-Wheel & 10-Wheel Truck Replacement Plan	610,000						610,000
Qualified Town Aid Road Expenditures						1,147,409	1,147,409
Wheel Loader-Volvo L-90 Loader	255,000						255,000
Highway Facility -Security Cameras, Builidng Access Controls & Entry Gate	120,000						120,000
Highway Department Butler Building-Equipment Storage	1,300,000						1,300,000
Trailer - 20 Ton & Park division trailer to follow	105,000						105,000
Stevenson Station 2 Garage Doors Replacement	72,000						72,000
Stepney Station 2 renovation including replacement driveway	350,000						350,000
Todd Drive Culvert Replacement	500,000						500,000
Stevenson FD Chiefs Vehicle Replacement	85,000						85,000
Stepney FD Chiefs Vehicle Replacement	85,000						85,000
Vehicle Replacement - fleet pool replacement	58,000						58,000
New Bus-Town's portion \$29,800 & DOT Grant \$119,200		29,800			119,200		149,000
Stand-On Blower - Hurricane 993 Blower		14,000					14,000
Police Parking Lot - Security Cameras, Building Access Controls & Entry Gate	200,000						200,000
	18,583,333	243,593	3,981	128,900	766,963	1,147,409	20,874,179
ADJUSTMENTS:							
Projected Bond Issuance Costs	315,917						315,917
TOTAL FISCAL YEAR 2025-2026 PROPOSED CAPITAL BUDGET	18,899,250	243,593	3,981	128,900	766,963	1,147,409	21,190,096

## 5-YEAR CAPITAL IMPROVEMENT PLAN

PROJECT BY DEPARTMENT		FY2025-26	FY2026-27	FY2027-28	FY2028-29	FY2029-30	TOTAL
BOARD OF EDUCATION							
Facilities:							
Masuk							
Upgrade Pool Heat System		100,000					100,000
Replace Stadium Bleachers		250,000					250,000
Video Board - Electrical, Foundation, Installation, Fiber Optic Connection		120,000					120,000
Turf Field & Track Replacement		,,,,,	1,000,000				1,000,000
Roof Restoration - Old Sections			2,500,000				2,500,000
Paving Parking Lot and Driveway					500,000		500,000
Library Furniture					75,000		75,000
Masuk South Field					500,000		500,000
Masuk Varsity Softball Field						100,000	100,000
Jockey Hollow						,	,
Boiler/Burner Upgrade		350,000					350,000
HVAC Engineering Assessment		75,000					75,000
HVAC/Air Conditioning Building		75,000	1,000,000				1,000,000
Driveway/Parking Lot				350,000			350,000
Stepney Elementary				330,000			330,000
Pave Parking Lot		350,000					350.000
Restoration of 4 Bathrooms (2 Student/2 Staff)		330,000	190.000				190,000
New Drop Ceiling & New Lighting - Lower Hallway			375,000				375,000
Main Office Restoration			373,000		200,000		200,000
New Playground Equipment					200,000	100,000	100,000
Fawn Hollow						100,000	200,000
Paint Ceiling & Walls in Gymnasium		35,000					35,000
Gymnasium Floor		55,000			200,000		200,000
New Playground Equipment						100,000	100,000
All-Purpose Room HVAC						200,000	200,000
New Hot Water Heaters - 2						75,000	75,000
Monroe Elementary						,	,
New Roof				1,500,000			1,500,000
Upgrade/Replace Heating System				450,000			450,000
Exterior Door Replacement				75,000			75,000
Renovate Bathrooms (4 Student/ 3 Staff)				75,000	250,000		250,000
HVAC - Cafeteria/Kitchen					250,000		250,000
Install Lighting & Expand, Pave Parking Lots					250,000	500,000	500,000
Cafeteria Kitchen Floor					200,000	300,000	200,000
Concrete Sidewalk from back to front of building					100,000		100,000
New Playground Equipment					100,000	100,000	100,000
Systemwide						100,000	200,000
HVAC Assessment - Systemwide (State Mandated)			50,000	50,000	50,000	50,000	200,000
Salt Shed			55,550	50,000	30,000	55,550	50,000
Ford F-350 Pick Up Truck with Plow & Sander				85,000			85,000
. 5.2. 525	TOTAL	1,280,000	5,115,000	2,560,000	2,325,000	1,225,000	12,505,000
BONDING		1,160,000	5,115,000	2,560,000	2,325,000	1,225,000	12,385,000
GRANTS/OTHER		120,000	3,113,000	2,300,000	2,323,000	1,223,000	12,365,000
CAPTIAL RESERVE		120,000					120,000
							-
BOE SPECIAL REVENUE TO BE DETERMINED							

PROJECT BY DEPARTMENT		FY2025-26	FY2026-27	FY2027-28	FY2028-29	FY2029-30	TOTAL
EMERGENCY MEDICAL SERVICES							
New Ambulance		225,000					225,000
EMS Portable Radio Replacement		100,000					100,000
	TOTAL	325,000	-	-	-	-	325,000
BONDING		100,000			_		100,000
GRANTS/OTHER		225,000		_		_	225,000
CAPTIAL RESERVE		-	_	_	_	_	223,000
TO BE DETERMINED		_	_		_	_	_
	TOTAL	325,000	-	-	-	•	325,000
FIRE-MONROE							
18 Shelton Road Fire Station Renovations-Butler Building		10,000,000					10,000,000
Ladder Truck 77 (Replaced Sold Truck)		1,900,000					1,900,000
Vehicle Extrication Equipment Replacement		14,000	93,000				107,000
Fire Command Center Radio Console		37,000	40.500				37,000
Ventiliation Saw Replacement (6 saws)			19,500				19,500
Ventilation Fan Replacement (3 fans)	TOTAL	11 051 000	29,000	-	-		29,000
	IUIAL	11,951,000	141,500	-	-	-	12,092,500
BONDING		11,900,000	93,000	_	_	_	11,993,000
CAPITAL RESERVE		51,000	48,500			_	99,500
TO BE DETERMINED		-	-	_	-	_	-
	TOTAL	11,951,000	141,500	-	-		12,092,500
FIRE-STEVENSON							
Brush 310 Refurb (re-evaluate refurb / replace annually)		100,000					100,000
Evaluate and Refurb Tanker 315				120,000			120,000
Gear Washer / Dryer					30,000		30,000
UTV Replacement					50,000		50,000
Radio Replacements						200,000	200,000
	TOTAL	100,000	-	120,000	80,000	200,000	500,000
BONDING		100,000	_	120,000		200,000	420,000
CAPITAL RESERVE		-	_	-	80,000	-	80,000
GRANTS/OTHER		-	_		-	_	-
TO BE DETERMINED		-	_			_	_
	TOTAL	100,000	-	120,000	80,000	200,000	500,000
5-YEAR CAPITAL IMPROVEMENT PLAN							
PROJECT BY DEPARTMENT		FY2025-26	FY2026-27	FY2027-28	FY2028-29	FY2029-30	TOTAL
FIRE-STEPNEY The arrival form of the Common Parallel arrival for the Common Parallel arrival f		26,000					20.000
Thermal Imaging Camera Replacement Replace Fire Hose		26,000	90,000				26,000 90,000
Vehicle Extrication Equpment Replacement			90,000	100,000			100,000
Replace Truck 100 Tower Ladder				100,000	2,300,000		2,300,000
Replace Gear Washer & Dryer					2,300,000	30,000	30,000
neplace deal washer & bryer	TOTAL	26,000	90,000	100,000	2,300,000	30,000	2,546,000
	.JIAL	25,300	55,500	200,500	2,555,300	55,530	2,2 .3,000
BONDING		-	90,000	100,000	2,300,000	-	2,490,000
CAPITAL RESERVE		26,000	-	-	-	30,000	56,000
GRANTS/OTHER		-	-	-	-	-	-
TO BE DETERMINED	_	-	-	-	-	-	-
	TOTAL	26,000	90,000	100,000	2,300,000	30,000	2,546,000

PROJECT BY DEPARTMENT							
SENIOR CENTER							
New Flooring		42,000					42,000
LED Lighting Upgrades-Eversouce Loan		3,981	3,981	3,981	3,981		15,924
AC Maintenance		10,000	10,000	10,000	10,000		40,000
	TOTAL	55,981	13,981	13,981	13,981	-	97,924
BONDING			_	-	-	_	-
GRANTS/OTHER							_
CAPITAL RESERVE		52,000	10,000	10,000	10,000		82,000
OPERATING BUDGET		3,981	3,981	3,981	3,981	_	15,924
or Electrical Deposits	TOTAL	55,981	13,981	13,981	13,981	-	97,924
LIDDADY							
LIBRARY Parless 7 lenters		9.400					9.400
Replace 7 laptops		8,400					8,400
Security Upgrades for External and Interal Access Rolling replacement of computers		23,800	18,000	18,500	19,500		23,800 56,000
Replace 6 HVAC units-2 units per year		83,333	87,500	91,900	19,300		262,733
Replace Office units-2 units per year	TOTAL	115,533	105,500	110,400	19,500	-	350,933
		,,,,,,,,,,,,,,,,,,,,,,,,,,,,,,,,,,,,,,,	,	,	,,,,,		
BONDING		83,333	87,500	91,900	-	-	262,733
CAPITAL RESERVE		32,200	18,000	18,500	19,500	-	88,200
OPERATING BUDGET	TOTAL_	115,533	105,500	110,400	19,500	-	350,933
	IUIAL	115,533	105,500	110,400	19,500	-	350,933
PARKS & RECREATION							
Pool Shade Structure		21,788					21,788
Outdoor Fitness Center Equipment		16,805					16,805
Passenger Mini Bus			149,529				149,529
Lights for Great Hollow Lake Fields (upper area)			650,000				650,000
Lights for Tennis/PickIball Court and small practice field				145,000			145,000
Lights for West Field				450,000			450,000
Lights for Football Field (Wolfe Park-basketball/softball)				750,000			750,000
Lights for Field #4 (softball)				225,000			225,000
Concert Bandshell					172,579		172,579
Floating Boat Dock					8,500		8,500
	TOTAL	38,593	799,529	1,570,000	181,079	-	2,589,201
BONDING		-	799,529	1,570,000	172,579	-	2,542,108
CAPITAL RESERVE		38,593	-	-	8,500	-	47,093
GRANTS/OTHER		-	-	-	-	-	-
WOLFE PARK - FIELD ASSESSMENT		-	-	-	-	-	-
TO BE DETERMINED	TOTAL_	- 20 502	799.529	- 4 570 000	- 404.070	-	2 500 204
	IOIAL	38,593	799,529	1,570,000	181,079	-	2,589,201
		FY2025-26	FY2026-27	FY2027-28	FY2028-29	FY2029-30	TOTAL
<u>POLICE</u>							
Police Car Replacement Plan-2 cars plus uplift		128,900	192,925	202,571	212,699		737,095
Police Body Worn Camera replacement system - end of life	TOTAL	302,763	402.025	202 574	242 600		302,763
	TOTAL	431,663	192,925	202,571	212,699	-	1,039,858
BONDING			-	-	-	-	<u>-</u>
OPERATING BUDGET			96,463	101,286	106,350	-	304,098
		130.000	00 403	101,286	106,350		432,998
POLICE SPECIAL DUTY		128,900	96,463	101,200	100,330	-	432,330
POLICE SPECIAL DUTY GRANTS/OTHER	TOTAL	302,763 431,663	- 192,925	202,571	- 212,699	<u> </u>	302,763 1,039,858

5-YEAR CAPITAL IMPROVEMENT PLAN PROJECT BY DEPARTMENT	FY2025-26	FY2026-27	FY2027-28	FY2028-29	FY2029-30	TOTAL
	FY 2025-26	FY2026-27	FY2U27-28	FY2028-29	FY2029-30	IOIAL
PUBLIC WORKS The Profile Profi	1 500 000	1 500 000	1 500 000	1 500 000	1 500 000	7 500 000
Town Paving Program	1,500,000	1,500,000	1,500,000	1,500,000	1,500,000	7,500,000
6-Wheel & 10-Wheel Truck Replacement Plan	610,000	660,000	660,000	660,000	660,000	3,250,000
Qualified Town Aid Road Expenditures	1,147,409	523,166	523,166	523,166	523,166	3,240,073
Wheel Loader-Volvo L-90 Loader	255,000					255,000
Highway Facility -Security Cameras, Building Access Controls & Entry Gate	120,000					120,000
Highway Department Butler Building-Equipment Storage	1,300,000			75.000		1,300,000
Trailer - 20 Ton & Park division trailer to follow	105,000 72,000			75,000		180,000 72,000
Stevenson Station 2 Garage Doors Replacement	,					
Stepney Station 2 renovation including replacement driveway	350,000					350,000
Todd Drive Culvert Replacement	500,000					500,000
Stevenson FD Chiefs Vehicle Replacement	85,000					85,000
Stepney FD Chiefs Vehicle Replacement	85,000		61,000		62,000	85,000
Vehicle Replacement - fleet pool replacement	58,000 149,000		61,000		63,000	182,000 149,000
New Bus-Town's portion \$29,800 & DOT Grant \$119,200	,					
Stand-On Blower - Hurricane 993 Blower Police Parking Lot - Security Cameras, Building Access Controls & Entry Gate	14,000 200,000					14,000 200,000
	200,000	187,500				
Utility truck with Aerial lift						187,500 255.000
Sweeper 4x4 Ford F-550 Truck with Plow & Spreader		255,000		98,000		,
·		98,000 175,000		98,000		196,000 175,000
Corrugated Metal Building-for containers and small storage Back Hoe		175,000				175,000
Street signs Vehicle Replacement		49,000				49,000
Repair Existing Structure & Install Doors on Garage Annex/Renovations		500.000				500.000
Stepney Station 2 replacement of generator with outdoor enclosure		200,000				200,000
John Deere 4066R Compact Utility Tractor		63,543				63,543
Hammertown Road Culvert Replacement (estimated cost)		1,200,000				1,200,000
Pepper Street @ Brook Street Road Replacement (estimated cost)		730,000				730,000
Jays Road Culvert Replacement (estimated cost)		630,000				630,000
Fan Hill Road @ Hammertown Road Intersection Improvement		120,000				120,000
Highway Garage Roof Replacement		120,000	260,000			260,000
Wolf Park, Modification of Entrance at Maintenance Area, Cutlers Farm Road			80,000			80,000
Road Grader			350,000			350,000
Salt Storage Facility - Highway Garage			400,000			400,000
Stepeny Station 1 renovation second floor			190,000			190,000
Stevenson Station 2 Upgrades			800,000			800,000
MFD Chief Cars 701 and 702 (Two 2021 Dodge Durangos)			160,000			160,000
MFD Utility 74 (2019 Chevy Silverado)			100,000	80,000		80,000
Stepney FD Chiefs Vehicle Replacement				80,000	90.000	90,000
TOTAL	6,550,409	7,066,209	4,984,166	2,936,166	2,836,166	<b>24,373,116</b>
IVIAL	0,550,405	7,000,203	4,304,200	2,330,200	2,030,100	2-,5,5,110
BONDING	5,240,000	6,494,043	4,461,000	2,413,000	2,313,000	20,921,043
CAPITAL RESERVE	43,800	49,000	-, .02,000	_,,	_,=,,,,,,,	92,800
TOWNWIDE PROJECT SCOPE & DESIGN DEVELOPMENT (CAPITAL RESERVE)			_	_	_	32,000
OPERATING BUDGET						
TOWN ROAD FUND	1,147,409	523.166	523.166	523.166	523,166	3,240,073
GRANTS/OTHER	119,200	525,100	525,100	323,100	525,100	119,200
TO BE DETERMINED	-					113,200
TOTAL	6,550,409	7,066,209	4,984,166	2,936,166	2,836,166	24,373,116
TOTAL	0,330,403	7,000,203	<del>-</del> ,304,100	2,330,100	2,030,100	<del>2-1</del> ,373,110
GRAND TOTAL	20,874,179	13,524,644	9,661,118	8,068,425	4,291,166	56,419,532
GRAND TOTAL	20,014,113	13,324,044	3,001,110	0,000,423	7,231,100	30,413,33

5-YEAR CAPITAL IMPROVEMENT PLAN						
PROJECT BY DEPARTMENT	FY2025-26	FY2026-27	FY2027-28	FY2028-29	FY2029-30	TOTAL
SOURCE OF FUNDS FOR CAPITAL EXPENDITURES						
BONDING	18,583,333	12,679,072	8,902,900	7,210,579	3,738,000	51,113,884
CAPITAL RESERVE	243,593	125,500	28,500	118,000	30,000	545,593
TOWNWIDE SCOPE & DESIGN DEVELOPMENT - CAPITAL RESERVE	-	-	-	-	-	-
TO BE DETERMINED	-	-	-	-	-	-
OPERATING BUDGET	3,981	100,444	105,267	110,331	-	320,022
POLICE SPECIAL DUTY	128,900	96,463	101,286	106,350	-	432,998
GRANTS/OTHER	766,963	-	-	-	-	766,963
TOWN ROAD FUND	1,147,409	523,166	523,166	523,166	523,166	3,240,073
BOE SPECIAL REVENUE	-	-	-	-	-	-
WOLFE PARK - FIELD ASSESSMENT	-	-	-	-	-	-
TOTAL CAPITAL EXPENDITURES BY FISCAL YEAR	20,874,179	13,524,644	9,661,118	8,068,425	4,291,166	56,419,532
PROJECTED BOND ISSUANCE COSTS	315,917	215,544	151,349	122,580	63,546	805,390
TOTAL CAPITAL EXPENDITURES & PROJECTED BOND ISSUANCE COSTS BY FISCAL YEAR	21,190,096	13,740,188	9,812,467	8,191,005	4,354,712	57,224,922